<submission></submission>	
<type></type>	20-F
<document-count></document-count>	69
<live></live>	
<filer-cik></filer-cik>	0001131399
<filer-ccc></filer-ccc>	########
<contact-name></contact-name>	BOWNE
<contact-phone-number></contact-phone-number>	+44 207 551 5000
<sros></sros>	NONE
<period></period>	12-31-2009
<notify-internet></notify-internet>	csd.london@bowne.com
<notify-internet></notify-internet>	ajmcelroy@bowne.com
<shellcompany></shellcompany>	No
<voluntary filer=""></voluntary>	No
<pre><well-known issuer="" seasoned=""></well-known></pre>	Yes
<accelerated-filer-status></accelerated-filer-status>	Large Accelerated Filer
	-



<DOCUMENT> <TYPE> 20-F <FILENAME> u08350e20vf.htm <DESCRIPTION> Form 20-F <TEXT>

BOWNE INTEGRATED TYPESETTING SYSTEM	Site: BOWNE OF I	LONDON	Phone: 020-7551-5000	Operator: BOL00010T	Date: 1-MAR-2010 11:44:50.90
Name: GLAXOSMITHKLINE	[E/O]	CRC: 14405	BOT U08	8350 001.00.	00.00 0/11
U08350.SUB, DocName: 20-F, Doc: 1, Page: 1 Description: Form 20-F		EDGAR 2			

As filed with the Securities and Exchange Commission on March 01, 2010

UNITED STATES SECURITIES AND EXCHANGE COMMISSION Washington, D.C. 20549

# **FORM 20-F**

# □ REGISTRATION STATEMENT PURSUANT TO SECTION 12(b) OR (g) OF THE SECURITIES EXCHANGE ACT OF 1934

OR

☑ ANNUAL REPORT PURSUANT TO SECTION 13 OR 15(d) OF THE SECURITIES EXCHANGE ACT OF 1934

For the fiscal year ended December 31, 2009

OR

□ TRANSITION REPORT PURSUANT TO SECTION 13 OR 15(d) OF THE SECURITIES EXCHANGE ACT OF 1934

OR

□ SHELL COMPANY REPORT PURSUANT TO SECTION 13 OR 15(d) OF THE SECURITIES EXCHANGE ACT OF 1934

**Commission file number 1-15170** 

# **GlaxoSmithKline plc**

(Exact name of Registrant as specified in its charter)

England

(Jurisdiction of incorporation or organization)

**980 Great West Road, Brentford, Middlesex TW8 9GS England** (Address of principal executive offices)

Simon Bicknell Company Secretary GlaxoSmithKline plc 980 Great West Road Brentford, TW8 9GS England +44 20 8047 5000 company.secretary@gsk.com

(Name, Telephone, E-mail and/or Facsimile number and Address of Company Contact Person)

Securities registered or to be registered pursuant to Section 12(b) of the Act:

Title of Each ClassName of Each Exchange On Which RegisteredAmerican Depositary Shares, each representing 2 Ordinary Shares,<br/>Par value 25 penceNew York Stock Exchange4.850% Notes due 2013New York Stock Exchange5.650% Notes due 2018New York Stock Exchange6.375% Notes due 2038New York Stock ExchangeFloating Rate Notes due 2010New York Stock Exchange

Securities registered or to be registered pursuant to Section 12(g) of the Act:

None (Title of class)

Securities for which there is a reporting obligation pursuant to Section 15(d) of the Act:

None (Title of class)

CRC: 14405

EDGAR 2

Indicate the number of outstanding shares of each of the issuer's classes of capital or common stock as of the close of the period covered by the annual report.

#### Ordinary Shares of Par value 25 pence each

Indicate by check mark if the registrant is a well-known seasoned issuer, as defined in Rule 405 of the Securities Act.

If this report is an annual or transition report, indicate by check mark if the registrant is not required to file reports pursuant to Section 13 or 15 (d) of the Securities Exchange Act of 1934.

 $\square$  No

🗹 No

□ No

 $\square$  No

Note — Checking the box above will not relieve any registrant required to file reports pursuant to Section 13 or 15(d) of the Securities Exchange Act of 1934 from their obligations under those Sections.

🗹 Yes

□ Yes

□ Yes

☑ Yes

Indicate by check mark whether the registrant (1) has filed all reports to be filed by Section 13 or 15(d) of the Securities Exchange Act of 1934 during the preceding 12 months (or for such shorter period that the registrant was required to file such reports), and (2) has been subject to such filing requirements for the past 90 days.

Indicate by check mark whether the registrant has submitted electronically and posted on its corporate Web site, if any, every Interactive Data File required to be submitted and posted pursuant to Rule 405 of Regulation S-T (§232.405 of this chapter) during the preceding 12 months (or for such shorter period that the registrant was required to submit and post such files).

Indicate by check mark whether the registrant is a large accelerated filer, an accelerated filer, or a non-accelerated filer. See definition of "accelerated filer" and "large accelerated filer" in Rule 12b-2 of the Exchange Act. (Check one):

Large accelerated filer  $\blacksquare$ Accelerated filer □ Non-accelerated filer  $\Box$ 

Indicate by check mark which basis of accounting the registrant has used to prepare the financial statements included in this filing:

U.S. GAAP International Financial Reporting Standards as issued by the International Accounting Standards Board  $\blacksquare$ 

If "Other" has been checked in response to the previous question, indicate by check mark which financial statement item the registrant has elected to follow.

> Item 17 🗖 Item 18 🗖

If this is an annual report, indicate by check mark whether the registrant is a shell company (as defined in Rule 12b-2 of the Exchange Act).

 $\Box$  Yes ☑ No

[E/O]

BOWNE INTEGRATED TYPESETTING SYSTEM Site: BOWNE OF LONDON Name: GLAXOSMITHKLINE

U08350.SUB, DocName: 20-F, Doc: 1, Page: 1

Description: Form 20-F

5,190,934,201

 $\overset{020-7551-5000}{BOT} \overset{Operator: \ BOL00010T}{008350} \overset{Date: \ 1-MAR-2010\ 11:44:50.90}{001.00.00.00_{-1}} 0/11 \\ \end{array}$ 

Other  $\Box$ 



Phone



BOWNE INTEGRATED TYPESETTING SYSTEM	Site: BOWNE OF	LONDON
Name: GLAXOSMITHKLINE	[E/O]	CRC: 40
U08350.SUB, DocName: 20-F, Doc: 1, Page: 3		FDC

#### Cautionary statement regarding forward-looking statements

Cautionary statement regarding forward-looking statements The Group's reports filed with or furnished to the US Securities and Exchange Commission (SEC), including this document and written information released, or oral statements made, to the public in the future by or on behalf of the Group, may contain forward-looking statements. Forward-looking statements give the Group's current expectations or forecasts of future events. An investor can identify these statements by the fact that they do not relate strictly to historical or current facts. They use words such as 'anticipate', 'estimate', 'expect', 'intend', 'will', 'project', 'plan', 'believe' and other words and terms of similar meaning in connection with any discussion of future operating or financial performance. In particular, these include statements relating to future actions, prospective products or product approvals, future performance or results of current and anticipated products, sales efforts, expenses, the outcome of contingencies such as legal proceedings, and financial results. The Group undertakes no obligation to update any forward-looking statements, whether as a result of new information, future events or otherwise.

Forward-looking statements involve inherent risks and uncertainties. The Group cautions investors that a number of important factors, including those in this document, could cause actual results to differ materially from those contained in any forward-looking statement. Such factors include, but are not limited to, those discussed under 'Risk factors' on pages 43 to 47 of this Annual Report.

[E/O]

U08350.SUB, DocName: 20-F, Doc: 1, Page: 4

CRC: 59325 EDGAR 2

# Contents

#### Business review

This discusses our financial and non-financial activities, resources, development and performance during 2009 and outlines the factors, including the trends and the principal risks and uncertainties, which are likely to affect future development.

Governance and remuneration This discusses our management structures and governance procedures. It also sets out the remuneration policies operated for our Directors and Corporate Executive Team members.

#### **Financial statements**

The financial statements provide a summary of the Group's financial performance throughout 2009 and its position as at 31st December 2009. The consolidated financial statements are prepared in accordance with the IFRS as adopted by the European Union and also IFRS as issued by the International Accounting Standards Board.

Shareholder information This includes the full product development pipeline and discusses shareholder return in the form of dividends and share price movements.

#### Notice regarding limitations on Director Liability under English Law

Under the UK Companies Act 2006, a safe harbour limits the liability of Directors in respect of statements in and omissions from the Report of the Directors contained on pages 8 to 90. Under English law the Directors would be liable to the company, but not to any third party, if the Report of the Directors contains errors as a result of recklessness or knowing misstatement or dishonest concealment of a material fact, but would not otherwise be liable.

#### Report of the Directors

Pages 6 to 90 inclusive comprise the Report of the Directors that has been drawn up and presented in accordance with and in reliance upon English company law and the liabilities of the Directors in connection with that report shall be subject to the limitations and restrictions provided by such law. Business review 2009 Performance overview Financial trends Products, intellectual property and competition Global manufacturing and supply Research and development Our employees Our responsibility Regulation World market, economy and outlook Financial review 2009 Financial position and resources Risk factors Financial review 2008

#### Governance and remuneration Our Board

Our Corporate Executive team Governance and policy Dialogue with shareholders Internal control framework Committee reports Remuneration policy Director terms and conditions Director and Senior Management remuneration Directors' interests Directors' interests

#### Financial statements

Directors' statement of responsibilities Report of Independent Registered Public Accounting Firm Financial statements Notes to the financial statements

#### Shareholder information

Quarterly trend Five year record Product development pipeline Share price and dividends Nature of trading market Annual General Meeting Investor relations and Registrar Taxation information for shareholders Glossary of terms

BOWNE INTEGRATED TYPESETTING SYSTEM Site: BOWNE OF LONDON Name: GLAXOSMITHKLINE [E/O] CRC: 54384 EDGAR 2 Phone: 020-7551-5000 Operator: BOL00010T Date: 1-MAR-2010 11:44:50.90

# Chairman & CEO summary

02

Our strategy is delivering and we believe that GSK is now moving to a position where it can deliver long-term financial performance on a sustainable basis for shareholders.



[E/O]

U08350.SUB, DocName: 20-F, Doc: 1, Page: 6

CRC: 52154 EDGAR 2

03

#### **Chairman & CEO summary**

#### **Dear Shareholder**

Since our last Annual Report, GSK has made significant progress to transform its business model.

Our strategy is delivering and we believe that GSK is now moving to a position where it can deliver long-term financial performance on a sustainable basis for shareholders.

#### Return to sales growth

In 2009, we saw GSK return to sales growth. Our strategic priority, to diversify and drive growth in key investment areas such as Emerging Markets, Consumer Healthcare and Vaccines, has supported this growth.

In doing so we have developed many more engines of growth for the company. This increased diversification is helping to reduce risk through lower sales volatility – evident in that GSK absorbed the impact of losing more than  $\pounds1$  billion of sales to genericisation in the US market in 2009.

Of course, sales of our influenza products to governments responding to the H1N1 pandemic also contributed to sales.

For many years, we have invested in developing our influenza capabilities. Five months after the WHO declared H1N1 a global flu pandemic, GSK was able to supply an approved vaccine for governments across the world. We are continuing to work closely with them to respond to their needs.

#### New product momentum sustained

We remain focused on broadening and strengthening our product portfolio. Last year, GSK received 12 product approvals and completed 11 new filings.

In the last 3 years, GSK has obtained more FDA approvals for new medicines and vaccines than any other company.

Over the next 18 months we have the potential to launch a number of brand new medicines and vaccines, including *Benlysta*, which would be the first new treatment for systemic lupus in over 50 years.

This momentum is set against a continued goal of maintaining around 30 assets in our late stage pipeline.

#### Improving return on investment

We remain mindful of the need to improve and demonstrate better returns on investment. Across the entire business, we continue to implement our restructuring programme to simplify operations and reduce costs. In 2009 this programme delivered £1 billion of annual savings.

In particular, in Research and Development we are strongly focused on allocating capital to areas where we can get the best return on investment. We continue to look at how we can make better decisions around pipeline progression and maintain our strategy to increase the level of externally sourced compounds in our pipeline, through more option-based agreements.

In addition, we are reducing R&D investment and associated infrastructure in therapy areas where we believe the prospects for successful registration and launch of differentiated medicines are low.

Based on the investment made in our late stage pipeline and our long-term sales expectation, we estimate our projected rate of R&D return to be around 11%. We believe this is an improvement on the industry average over the last ten years. Our long-term goal is to go further and realise an aspirational rate of return for GSK's R&D of around 14%.

#### More responsive, more flexible, more open

Equally important are GSK's financial and social responsibilities to ensure the long-term success and sustainability of our business.

We are determined to make our company more responsive, more flexible and more open to society's expectations.

We continue to make progress in many areas such as improving access to medicines, enhancing research opportunities for neglected tropical diseases, raising the ethical standards for conducting our research and our commercial activities, and being more transparent about the way we run our business.

#### Progressive dividend

As one of the FTSE 100's top dividend payers, we strongly believe in the importance of returning funds to our shareholders. In line with GSK's progressive dividend policy, the Board has approved a total dividend for the year of 61 pence, a 7% increase on last year's dividend.

#### Improving long-term prospects

In conclusion, we are making progress against our strategic priorities. We have seen good progress in our sales performance; we are maintaining a strong focus on cost reduction; we are delivering more new medicines, vaccines and consumer healthcare products; and we continue to take new initiatives to build society's trust. In accomplishing this, we would like to recognise the enormous contribution of our employees and our wide network of partners.

There is no doubt that we are operating in a challenging environment. However, with further successful execution of our strategy, we believe GSK's long-term prospects are improving and that we will enhance our position as a leading-edge healthcare company.

Chairman

ir Christopher Gent

Andrew Witty Chief Executive Officer

CRC: 51120 EDGAR 2

# Our strategy

04

We are focused on delivering three strategic priorities to transform GSK into a company that delivers more growth, has less risk and an improved long-term financial performance.

To be a successful and sustainable business we must also fulfil our social responsibilities. We are doing this by making our company more responsive, more flexible and more open.

#### **Strategic priorities**

- Grow a diversified global business We are diversifying our business to create a more balanced product portfolio and move away from a reliance on traditional 'white pill/ western markets'. We are investing in key growth areas such as Emerging Markets, Japan, Vaccines and our Consumer Healthcare business.
- Deliver more products of value We aim to sustain an industry-leading pipeline of products, ensuring that they demonstrate value for healthcare providers. Our R&D strategy is built around focusing on the best science, diversifying through externalisation of research, and improving the returns on investment.
- Simplify the operating model GSK is a large and complex organisation. We are transforming our operational model to reduce complexities, improve efficiency and reduce costs.





BOWNE INTEGRATED TYPESETTING SYSTEM Site: BOWNE OF LONDON Name: GLAXOSMITHKLINE [E/O] CRC: 4( U08350.SUB, DocName: 20-F, Doc: 1, Page: 9

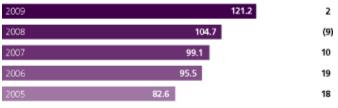
CRC: 40988 EDGAR 2

# 2009 performance overview

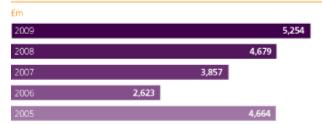


06





Free cash flow\*



# Total shareholder return 175 150 125 100

75 31/12/04 31/12/05 31/12/06 31/12/07 31/12/08

GlaxoSmithKline Pharma Peers Return Index
 FTSE 100 Total Return Index

\* The calculation of results before major restructuring is described in Note 1 to the financial statements, 'Presentation of the financial statements'.

31/12/09

- + The calculation of free cash flow is described on page 39.
- ‡ The calculation of CER growth is described on page 10.

#### Our strategies

Phone

We have focused the business around the delivery of three strategic priorities.

# Grow a diversified global business

Broadening and balancing our portfolio, diversifying into new product areas and capturing opportunities that exist beyond our established geographic footprint.

# **Deliver more products of value**

Transforming R&D to ensure we not only deliver the current pipeline but are also able to sustain the flow of products for years to come.

# Simplifying the operating model

Simplifying our operating model to ensure that it is fit for purpose and able to support our business in the most cost efficient way.

[E/O]

U08350.SUB, DocName: 20-F, Doc: 1, Page: 10

CRC: 16458 EDGAR 2

2009 p	performance	overview
--------	-------------	----------

Our measures	Our progress in 2009	
We use a number of measures to track our progress against the strategic priorities over the medium to long term. These include the following:	We made good progress during the year, with a number of notable successes	
<ul> <li>Performance of core pharmaceuticals and vaccines businesses</li> </ul>	<ul> <li>The core pharmaceuticals and vaccines businesses delivered sales of £19.1 billion and grew 5% in the year. This excludes genericised products, <i>Avandia</i> and influenza products. Including pandemic products, sales were £20.9 billion, up 12% for 2009.</li> </ul>	
Diversification of sales	Sales from white pill/western markets fell from 36% of turnover in 2008 to 30% in 2009.	
Contribution of Emerging Markets to our overall sales and growth	<ul> <li>Sales in the Emerging Markets pharmaceutical business grew 20% to nearly £3 billion, now representing 10% of Group turnover.</li> <li>We completed 10 bolt-on acquisitions in 2009.</li> </ul>	
Growth of Consumer Healthcare market share	<ul> <li>Consumer Healthcare market share gains were delivered in the OTC and Oral healthcare businesses, but share declined in Nutritional healthcare.</li> <li>Consumer Healthcare sales grew 7% to £4.7 billion, with growth in all categories: OTC up 8%; Oral healthcare up 7%; Nutritional healthcare up 3%.</li> </ul>	
Expansion of Japanese business	<ul> <li>Sales reached £1.6 billion in 2009, up 22%, driven by <i>Adoair</i> and <i>Relenza</i>.</li> <li>Products launched in the last three years contributed around £260 million sales in 2009.</li> </ul>	
Build biopharmaceutical portfolio	<ul> <li>Arzerra was launched in the USA, a positive opinion was received for <i>Prolia</i> and positive phase III data was announced for <i>Benlysta</i> in 2009.</li> <li>Around 17% of our pipeline now comprises biopharmaceutical assets.</li> </ul>	
Contribution to sales of new products	<ul> <li>New pharmaceutical products launched since 2007 contributed sales of £1.3 billion, or £2.1 billion including H1N1 pandemic vaccine.</li> </ul>	
<ul> <li>Number of reimbursable product approvals and filings</li> </ul>	• We received 12 product approvals and completed 11 new filings in 2009. In the last three years we have obtained more FDA approvals for new molecular entities and vaccines than any other company.	
Sustaining late-stage pipeline	We maintained around 30 assets in phase III and registration, with five new programmes entering phase III during 2009.	
Enhanced R&D productivity and increased externalisation for Drug Discovery	<ul> <li>Our projected rate of return based on investment made in our late stage pipeline and expected future long-term sales performance is around 11%. Our long-term goal is to improve our rate of return for R&amp;D to around 14%.</li> <li>We have 'externalised' approximately 30% of our discovery research with 47 external partners.</li> </ul>	
Delivery of major restructuring programme	<ul> <li>Annual cost savings of £1 billion have already been achieved. The programme has been expanded again to deliver annual savings of £2.2 billion by 2012.</li> </ul>	
		GSK Annual Report 2009

[E/O]

U08350.SUB, DocName: 20-F, Doc: 1, Page: 11

CRC: 41822 EDGAR 2 Phone

08

# **Report of the Directors**

2009 Performance overview Financial trends Products, intellectual property and competition Global manufacturing and supply Research and development Our employees Our responsibility Regulation World market, economy and outlook Financial review 2009 Financial position and resources Risk factors Financial review 2008	6 9 11 14 15 20 21 26 27 28 36 43 48
Our Board Our Corporate Executive Team Governance and policy Dialogue with shareholders Share capital and control Donations to political organisations and political expenditure Annual General Meeting Internal control framework Committee reports The Combined Code US law and regulation	54 58 62 63 64 65 65 67 71 71
Letter from the Chairman of the Remuneration Committee Remuneration policy Executive Director terms and conditions Non-Executive Director terms, conditions and fees Directors and Senior Management remuneration Annual remuneration Non-Executive Directors' remuneration Directors' interests Incentive plans Pension benefits Directors and Senior Management Directors' interests in contracts	73 74 81 82 83 84 85 86 89 90 90
This report is prepared in accordance with International Financial Reporting Standards (IFRS), as adopted by the	

European Union and also with IFRS as issued by the

International Accounting Standards Board.

GSK Annual Report 2009

The Report of the Directors provides users of the financial statements with a more complete picture of GSK. It supplements the information in the financial statements with a discussion of other aspects of our activities, our future and the environment in which we operate.

#### **Business review**

This discusses our financial and non-financial activities, resources, development and performance during 2009 and outlines the factors, including the trends and the principal risks and uncertainties, which are likely to affect future development.

#### **Corporate governance**

This discusses our management structures and governance procedures. It includes disclosures on compliance with the Combined Code on Corporate Governance of the Financial Reporting Council (Combined Code) and with US laws and regulation.

#### **Remuneration Report**

This sets out the remuneration policies operated for our Directors and the Corporate Executive Team (CET) members. There are disclosures on Directors' remuneration including those required by The Large and Medium-sized Companies and Groups (Accounts and Reports) Regulations 2008.

U08350.SUB, DocName: 20-F, Doc: 1, Page: 12

CRC: 10876 EDGAR 2

# Phone: 020-7551-5000 Operator: BOL00010T Date: 1-MAR-2010 11:44:50.90 BOT U08350 012.00.00.00 0/11

# **Financial trends**

	2009		Growth*	2008		Growth*	2007
Total results	£m	CER%	£%	£m	CER%	£%	£m
Turnover	28,368	3	16	24,352	(3)	7	22,716
Cost of sales	(7,380)	6	15	(6,415)	13	21	(5,317)
Selling, general and administration	(9,592)	6	25	(7,656)	2	10	(6,954)
Research and development	(4,106)	1	12	(3,681)	4	11	(3,327)
Other operating income	1,135			541			475
Operating profit	8,425	4	18	7,141	(20)	(6)	7,593
Profit before taxation	7,891	4	19	6,659	(24)	(11)	7,452
Profit after taxation for the year	5,669	6	20	4,712	(25)	(11)	5,310
Profit attributable to minority interests	138			110			96
Profit attributable to shareholders	5,531			4,602			5,214
Basic earnings per share (pence)	109.1p	8	23	88.6p	(21)	(6)	94.4p
Diluted earnings per share (pence)	108.2p			88.1p			93.7p
Results before major restructuring							
Turnover	28,368	3	16	24,352	(3)	7	22,716
Cost of sales	(7,095)	13	23	(5,776)	4	11	(5,206)
Selling, general and administration	(9,200)	6	25	(7,352)	-	8	(6,817)
Research and development	(3,951)	2	13	(3,506)	2	8	(3,237)
Other operating income	1,135			541			475
Operating profit	9,257	<u>(1</u> )	12	8,259	(10)	4	7,931
Profit before taxation	8,726	(1)	12	7,782	(14)	_	7,790
Profit after taxation for the year	6,283		13	5,551	(14)	_	5,571
Profit attributable to minority interests	138			110			96
Profit attributable to shareholders	6,145			5,441			5,475
Basic earnings per share (pence)	121.2p	2	16	104.7p	(9)	6	99.1p
Diluted earnings per share (pence)	120.3p			104.1p			98.3p
Research and development – total							
Pharmaceuticals	3,947			3,557			3,215
Consumer Healthcare	159			124			112
Total	4,106			3,681			3,327
Net finance cost cover – total							
Net finance costs	713			530			191
Cover	12 times			14 times			40 times
Net finance cost cover is profit before tax plus costs.		divided by net	finance				
Tax rate – total	28.2%			29.2%			28.7%
Tax rate – before major restructuring	28.0%			28.7%			28.5%
Borrowings							
Net debt	9,444			10,173			6,039
Gearing	88%			122%			61%

The gearing ratio is calculated as net debt as a percentage of total equity.

CER% represents growth at constant exchange rates. Sterling% or £% represents growth at actual exchange rates. See page 10. The calculation of results before major restructuring, is described in Note 1 to the financial statements, 'Presentation of the financial statements'. \*

U08350.SUB, DocName: 20-F, Doc: 1, Page: 13



10

#### History and development of the company

GlaxoSmithKline plc is a public limited company incorporated on 6th December 1999 under English law. Its shares are listed on the London Stock Exchange and the New York Stock Exchange. On 27th December 2000 the company acquired Glaxo Wellcome plc and SmithKline Beecham plc, both English public limited companies, by way of a scheme of arrangement for the merger of the two companies. GSK and its subsidiary and associated undertakings constitute a major global healthcare group engaged in the creation, discovery, development, manufacture and marketing of pharmaceutical and consumer health-related products.

GSK has its corporate head office in London and has its US headquarters in Research Triangle Park, North Carolina, with operations in some 120 countries, and products sold in over 150 countries.

#### Annual Report and Summary

This report is the Annual Report of GlaxoSmithKline plc for the year ended 31st December 2009, prepared in accordance with United Kingdom requirements. It was approved by the Board of Directors on 24th February 2010 and published on 25th February 2010.

A summary of the year, intended for the shareholder not needing the full detail of the Annual Report, is produced as a separate document and issued to all shareholders. The summary does not constitute a set of summary financial statements as defined by section 428 of the Companies Act 2006. The Annual Report is issued to shareholders who have elected to receive it.

In this Report 'GlaxoSmithKline', the 'Group' or 'GSK' means GlaxoSmithKline plc and its subsidiary undertakings; the 'company' means GlaxoSmithKline plc; 'GlaxoSmithKline share' means an Ordinary Share of GlaxoSmithKline plc of 25p; American Depositary Shares (ADS) each represent two GlaxoSmithKline shares.

#### **Brand names**

Brand names appearing in italics throughout this report are trademarks either owned by and/or licensed to GlaxoSmithKline or associated companies, with the exception of *Baycol* and *Levitra*, trademarks of Bayer, *Benlysta*, a trademark of Human Genome Science, *Boniva/Bonviva*, a trademark of Roche, *Citrucel*, a trademark of Merrell Pharmaceuticals, *Volibris*, a trademark of Gilead, *NicoDerm*, a trademark of Elan, Johnson & Johnson, Merrell, Novartis, Sanofi-Aventis or GlaxoSmithKline, *Prolia*, a trademark of Amgen and *Vesicare*, a trademark of Astellas Pharmaceuticals in many countries and of Yamanouchi Pharmaceuticals in certain countries, all of which are used in certain countries under licence by the Group.

#### Currencies

The currencies that most influence the Group's results remain the US dollar, the Euro, the Yen and Sterling. Details of the exchange rates used by the Group are given in Note 5 'Exchange Rates' on page 106.

During 2009, average Sterling exchange rates were weaker against the US Dollar, the Euro and the Yen compared with 2008. However, and as a result of the significant currency movements seen in Q4 2008, year end Sterling exchange rates were actually stronger against all three currencies compared with those at 31st December 2008.

#### **Results before major restructuring**

In October 2007, the Board approved the implementation of a detailed formal plan for, and GSK announced, a significant new Operational Excellence programme to improve the effectiveness and productivity of its operations. A second formal plan, representing a significant expansion of the Operational Excellence programme, was approved by the Board and announced in February 2009. A further expansion was approved by the Board and announced in February 2010. Total costs for the implementation of the expanded programme are expected to increase from £3.6 billion to approximately £4.5 billion, to be incurred over the period from 2007 to 2012. The programme is now expected to deliver total annual pretax savings of approximately £2.2 billion by 2012, with savings realised across the business. GSK presents the restructuring costs incurred solely as a direct result of the Operational Excellence programme in a separate column in the income statement titled Major restructuring'. In addition to the restructuring costs of the Operational Excellence programme, the major restructuring column in the income statement includes restructuring costs incurred solely as a direct result of any restructuring programmes that follow, and relate to, material acquisitions where the operations of the acquired business overlap extensively with GSK's existing operations. The \$1.65 billion (£814 million) acquisition of Reliant Pharmaceuticals in December 2007 and the \$3.6 billion (£2.2 billion) acquisition of Stiefel Laboratories in July 2009 are the only acquisitions since October 2007 that meet these criteria.

The Group's results before the costs of the Operational Excellence programme and acquisition-related restructuring programmes meeting the criteria described above are described as 'Results before major restructuring'. This presentation, which GSK intends to apply consistently to future major restructuring programmes that have a material impact on GSK's operating results and on the manner in which GSK's business is conducted, has been adopted to show clearly the Group's results both before and after the costs of these restructuring programmes. Management believes that this presentation assists shareholders in gaining a clearer understanding of the Group's financial performance and in making projections of future financial performance, as results that include such costs, by virtue of their size and nature, have limited comparative value. This presentation is also consistent with the way management assesses the Group's financial performance.

#### **CER growth**

In order to illustrate underlying performance, it is the Group's practice to discuss its results in terms of constant exchange rate (CER) growth. This represents growth calculated as if the exchange rates used to determine the results of overseas companies in Sterling had remained unchanged from those used in the previous year. CER% represents growth at constant exchange rates. £% represents growth at actual exchange rates.

All commentaries in this Report are presented in terms of CER unless otherwise stated.

#### **Exchange rates**

The Group operates in many countries and earns revenues and incurs costs in many currencies. The results of the Group, as reported in Sterling, are affected by movements in exchange rates between Sterling and other currencies. Average exchange rates prevailing during the period are used to translate the results and cash flows of overseas subsidiaries, associates and joint ventures into Sterling. Period end rates are used to translate the net assets of those entities.

# Products, intellectual property and competition

#### Pharmaceutical products

GSK's principal pharmaceutical products are currently directed to nine main therapeutic areas including dermatologicals following the acquisition of Stiefel Laboratories in July 2009. A description of the products is on pages 12 to 13 and an analysis of sales by therapeutic area, is on page 29.

#### Competition

Our principal pharmaceutical competitors range from small to large pharmaceutical companies often with substantial resources. Some of these companies are:

- Abbott Laboratories
- Amgen
- AstraZeneca
- Bristol-Myers Squibb
- Eli Lillv
- Johnson & Johnson
- Merck Novartis
- Pfizer
- Roche Holdings
- Sanofi-Aventis

Pharmaceuticals may be subject to competition from other products during the period of patent protection and, once off patent, from generic versions. The manufacturers of generic products typically do not incur significant research and development or education and marketing development costs and consequently are able to offer their products at considerably lower prices than the branded competitors As a research and development based company we will normally seek to achieve a sufficiently high profit margin and sales volume during the period of patent protection to repay the original investment, which is generally substantial, and to generate profits and fund research for the future. Competition from generic products generally occurs as patents in major markets expire. Increasingly patent challenges are made prior to patent expiry, claiming that the innovator patent is not valid and/or that it is not infringed by the generic product. Following the loss of patent protection, generic products rapidly capture a large share of the market, particularly in the USA.

We believe that remaining competitive is dependent upon the discovery and development of new products, together with effective marketing of existing products.

Within the pharmaceutical industry, the introduction of new products and processes by our competitors may affect pricing or result in changing patterns of product use. There is no assurance that products will not become outmoded, notwithstanding patent or trademark protection. In addition, increased government and other pressures for physicians and patients to use generic pharmaceuticals, rather than brand-name medicines, may increase competition for products that are no longer protected by a patent.

#### Intellectual property

Intellectual property is a key business asset for our company, and the effective legal protection of our intellectual property (via patents, trademarks, registered designs, copyrights and domain name registrations) is critical in ensuring a reasonable return on investment in R&D.

#### **Patents**

EDGAR 2

It is our policy to try to obtain patents on commercially important, protectable inventions discovered or developed through our R&D activities. Patent protection for new active ingredients is available in major markets and patents can also be obtained for new drug formulations, manufacturing processes, medical uses and devices for administering products. Although we may obtain patents for our products, this does not prevent them from being challenged before they expire. Further, the grant of a patent does not mean that the issued patent will necessarily be held valid and enforceable by a court. If a court determines that a patent we hold is invalid, non infringed or unenforceable, it will not protect the market from third party entry prior to patent expiry. Significant litigation concerning such challenges is summarised in Note 44 to the financial statements, 'Legal proceedings'.

The life of a patent in most countries is 20 years from the filing date, however the long development time for pharmaceutical products may result in a substantial amount of this patent life being used up before launch. In some markets (including the USA and in Europe) it is possible to have some of this lost time restored and this leads to variations in the amount of patent life actually available for each product we market. Further, certain countries provide a period of data or market exclusivity that prevents a third party company from relying on our clinical trial data to enter the market with its copy for the period of exclusivity.

The patent expiry dates for our significant products are in the following table. Dates provided are for expiry of patents in the USA and major European markets on the active ingredient, unless otherwise indicated, and include extensions of patent term (including for paediatric use in the USA) where available.

GSK Annual Report 2009

U08350.SUB, DocName: 20-F, Doc: 1, Page: 14

U08350.SUB, DocName: 20-F, Doc: 1, Page: 15

CRC: 59160 EDGAR 2

12

#### Products, intellectual property and competition

Products	Compounds	Indication(s)	Major competitor brands	Patent expiry dates USA	EU
<b>Respiratory</b> Seretide/Advair	salmeterol xinafoate/ fluticasone propionate	asthma/COPD	Singulair, Symbicort, Spiriva, Asmanex, Pulmicort, Foster	2010 (combination) 2011-2016 (Diskus device)	2013 <sup>1</sup> (combination) 2011 ( <i>Diskus device</i> )
Flixotide/Flovent	fluticasone propionate	asthma/COPD	Qvar, Singulair	2011-2025 (devices)	(devices)
Serevent	salmeterol xinafoate	asthma/COPD	Foradil, Spiriva	2011-2016 (Diskus device)	2011-2019 (devices)
Veramyst	fluticasone furoate	rhinitis	Nasacort	2021	2023
Anti-virals Epzicom/Kivexa	lamivudine and abacavir	HIV/AIDS	Truvada, Atripla	2016 (combination)	2016 (combination)
Combivir	lamivudine and zidovudine	HIV/AIDS	Truvada, Atripla	2012 (combination)	2013 (combination)
Trizivir	lamivudine, zidovudine and abacavir	HIV/AIDS	Truvada, Atripla	2016 (combination)	2016 (combination)
Agenerase	amprenavir	HIV/AIDS	Prezista, Kaletra, Reyataz	2013	2014
Lexiva	fosamprenavir	HIV/AIDS	Prezista, Kaletra, Reyataz	2017	2019
Epivir	lamivudine	HIV/AIDS	Truvada, Atripla	2010	2011
Ziagen	abacavir	HIV/AIDS	Truvada, Atripla	2012	2014
Valtrex	valaciclovir	genital herpes, coldsores, shingles	Famvir	expired	expired
Zeffix	lamivudine	chronic hepatitis B	Hepsera	2010	2011
Relenza	zanamivir	influenza	Tamiflu	2013	2014
Central nervous a Lamictal Imigran/Imitrex	lamotrigine sumatriptan	epilepsy, bipolar disorder migraine	Keppra, Dilantin Zomig, Maxalt, Relpax	expired expired	expired expired
Seroxat/Paxil	paroxetine	depression, various anxiety disorders	Effexor, Cymbalta, Lexapro	expired	expired
Wellbutrin SR	bupropion	depression	Effexor, Cymbalta,		
Roquin		-	Lexapro	expired	expired
Requip	ropinirole	Parkinson's disease, restless legs syndrome		expired expired	expired 2011 (use in treating Parkinson's disease)
Treximet	sumatriptan and naproxen	Parkinson's disease,	Lexapro	·	2011 (use in treating Parkinson's
Treximet Cardiovascular a	sumatriptan and naproxen	Parkinson's disease, restless legs syndrome migraine	Lexapro Mirapex Zomig, Maxalt, Relpax	expired 2017 (combination and use)	2011 (use in treating Parkinson's disease) NA
Treximet	sumatriptan and naproxen	Parkinson's disease, restless legs syndrome	Lexapro Mirapex	expired 2017 (combination and use) 2015 2017	2011 (use in treating Parkinson's disease)
Treximet <b>Cardiovascular a</b> Avodart Lovaza	sumatriptan and naproxen nd urogenital dutasteride omega-3 acid ethyl esters	Parkinson's disease, restless legs syndrome migraine benign prostatic hyperplasia very high triglycerides	Lexapro Mirapex Zomig, Maxalt, Relpax Proscar, Flomax, finasteride Tricor	expired 2017 (combination and use) 2015 2017 (Formulation)	2011 (use in treating Parkinson's <u>disease)</u> NA <u>2017</u> NA
Treximet <b>Cardiovascular a</b> Avodart	sumatriptan and naproxen nd urogenital dutasteride	Parkinson's disease, restless legs syndrome migraine benign prostatic hyperplasia	Lexapro Mirapex Zomig, Maxalt, Relpax Proscar, Flomax, finasteride	expired 2017 (combination and use) 2015 2017	2011 (use in treating Parkinson's disease) NA 2017
Treximet <b>Cardiovascular a</b> Avodart Lovaza	sumatriptan and naproxen nd urogenital dutasteride omega-3 acid ethyl esters	Parkinson's disease, restless legs syndrome migraine benign prostatic hyperplasia very high triglycerides mild-to-severe heart failure, hypertension, left ventricular	Lexapro Mirapex Zomig, Maxalt, Relpax Proscar, Flomax, finasteride Tricor	expired 2017 (combination and use) 2015 2017 (Formulation)	2011 (use in treating Parkinson's <u>disease)</u> NA <u>2017</u> NA
Treximet <b>Cardiovascular a</b> Avodart Lovaza Coreg CR	sumatriptan and naproxen <b>nd urogenital</b> dutasteride omega-3 acid ethyl esters carvedilol phosphate	Parkinson's disease, restless legs syndrome migraine benign prostatic hyperplasia very high triglycerides mild-to-severe heart failure, hypertension, left ventricular dysfunction post MI deep vein thrombosis,	Lexapro Mirapex Zomig, Maxalt, Relpax Proscar, Flomax, finasteride Tricor Toprol XL Lovenox, Fragmin	expired 2017 (combination and use) 2015 2017 (Formulation) 2023 <sup>2</sup>	2011 (use in treating Parkinson's disease) NA 2017 NA NA

1 The UK and Irish patents have been revoked by the courts 2 Generic competition possible in 2010 following conclusion of patent proceedings

[E/O]

CRC: 24982

EDGAR 2

U08350.SUB, DocName: 20-F, Doc: 1, Page: 16

Phone

#### Products, intellectual property and competition

Products	Compounds	Indication(s)	Major competitor brands	Patent expiry USA	dates EU
Metabolic					
Avandia	rosiglitazone maleate	type 2 diabetes	Actos, Januvia	2012	2013
Avandamet	rosiglitazone maleate and metformin HCI	type 2 diabetes	Competact, Janumet Actoplus met	2012	2013
Anti-bacterials Augmentin	amoxicillin/clavulanate potassium	common infections		expired	expired
Altabax	retapamulin	skin infections		2021	2022
Oncology and e	mesis				
Arzerra	ofatumumab	refractory chronic lymphocytic leukaemia	MabThera/Rituxan	2023	2023
Hycamtin	topotecan	ovarian cancer, small cell lung cancer, cervical cancer	Doxil, Gemzar	2010	2011
Promacta/ Revolade	eltrombopag	idiopathic thrombocytopenic purpura	Nplate	2022	2024
Tykerb/Tyverb	lapatanib	advanced and metastatic breast cancer in HER2 positive patients	Herceptin	2020	2023
Votrient	pazopanib	metastatic renal cell carcinoma	Sutent, Nexavar	2023	2025
Vaccines					
Infanrix/Pediarix	diphtheria, tetanus, pertussis, polio, hepatitis B (HepB), inactivated antigens	diphtheria, tetanus, pertussis, polio, hepatitis B (HepB),	Pentavac, Pentaxim, Pediacel, Pentacel	2017	2016
Fluarix	split inactivated influenza virus subtypes A and type B antigens	seasonal influenza	Vaxigrip, Mutagrip, Fluzone, Influvac, Aggripal, Fluad	2022	2022
FluLaval	split inactivated influenza virus subtypes A and type B antigens	seasonal influenza	Vaxigrip, Mutagrip, Fluzone, Influvac, Aggripal, Fluad	none	none
Cervarix	HPV 16 & 18 virus like particles (VLPs), AS04 adjuvant (MPL + aluminium hydroxide)	human papilloma virus type 16 & 18	Gardasil, Silgard	2026	2019
Synflorix	conjugated pneumococcal polysaccharide	invasive pneumococcal disease	Prevenar		2020
Rotarix	live attenuated rotavirus strain GIP(8)	rotavirus gastroenteritis	Rotateq	2022	2020

#### Trademarks

All of GSK's commercial products are protected by registered trademarks in major markets. There may be local variations, for example, in the USA the trademark *Advair* covers the same product sold in the EU as *Seretide*. Trademark protection may generally be extended as long as the trademark is used by renewing it when necessary. GSK's trademarks are important for maintaining the brand identity of its products. GSK enforces its trademark rights to prevent infringements.

#### **Consumer Healthcare products**

Our portfolio comprises three main categories: Over-the-counter (OTC) medicines, Oral healthcare and Nutritional healthcare.

Sales of key Consumer Healthcare products in 2009 are shown on page 30.

Our leading Consumer Healthcare products include the following:

#### **OTC medicines**

- alli, the first licenced weight loss medicine to be available without a prescription, launched in the USA in 2007 and across Europe in 2009
- Panadol, the global paracetamol/acetaminophen analgesic
- · Smoking control products NicoDerm, NiQuitin CQ, Nicabate and in the USA, Nicorette
- Other brands include Breathe Right nasal strips, Tums, Citrucel, Contac and FiberChoice.

[E/O]

U08350.SUB, DocName: 20-F, Doc: 1, Page: 17

#### 14

#### Products, intellectual property and competition

#### **Oral healthcare**

- Aquafresh, a range of toothpastes, toothbrushes and mouthwashes
- Sensodyne, a range of toothpastes, toothbrushes and mouthwashes including *Pronamel* to protect from acid erosion
- Biotene, acquired late in 2008, the leading treatment for dry mouth
- Polident, Poligrip and Corega denture care cleansers and adhesives
- Other brands include Odol, Macleans and Dr Best.

#### Nutritional healthcare

- · Lucozade, a range of energy and sports drinks
- · Horlicks, a range of milk-based malted food and chocolate drinks
- Ribena, a blackcurrant juice-based drink.

#### **Consumer Healthcare competition**

GSK holds leading global positions in all its key consumer product areas. Worldwide it is the second largest in OTC medicines and the third largest in Oral healthcare. In Nutritional healthcare it holds the leading position in the UK, India and Ireland.

The environment in which the Consumer Healthcare business operates has become ever more challenging:

- consumers are demanding better quality, better value and improved performance
- retailers have consolidated and globalised which has strengthened their negotiation power
- cycle times for innovation have reduced.

The main competitors include the major international companies Colgate-Palmolive, Johnson & Johnson, Procter & Gamble, Unilever and Pfizer. In addition, there are many other smaller companies that compete with GSK in certain markets.

The major competitor products in OTC medicines are:

- in the USA: Metamucil (laxative), Pepcid (indigestion) and private label smoking control products
- in the UK: Lemsip (cold remedy), Nurofen and Anadin (analgesics), and Nicorette and Nicotinell (smoking control treatments).

In Oral healthcare the major competitors are Colgate-Palmolive's Colgate and Procter & Gamble's Crest.

In Nutritional healthcare the major competitors to *Horlicks* are Ovaltine and Milo malted food and chocolate drinks. Competitors to *Ribena* are primarily local fruit juice products, while *Lucozade* competes with other energy drinks.

#### Global manufacturing and supply (GMS)

More than 29,000 people work in GMS across our network of 78 sites in 33 countries. GMS supports the commercial ambition of GSK by delivering quality medicines and consumer products to patients and customers around the world.

The scale of manufacturing in GSK is huge, with the manufacture of over 4 billion packs per year in 28,000 different presentations (including tablets, creams/ointments, inhalers, injections, liquids and steriles), which are then supplied to over 150 markets. Over £3.7 billion was spent by GMS on production in 2009.

GMS operates a procurement operation on behalf of the Group. We spend over  $\pounds 2$  billion annually with external suppliers, purchasing active ingredients, chemical intermediates, packaging components and part-finished and finished products.

During 2009, as our internal customers sought every opportunity to grow their businesses, we focused on the cost-competitive supply of quality product to meet their ambitions. We worked diligently to leverage our network of sites and contractors to give us built-in flexibility to sustain future growth and adapt to emerging commercial business models. In an increasingly rigorous external regulatory environment, we have continued to leverage technology in support of process understanding, control, and capability.

Our Primary supply sites supply high quality, competitively priced bulk actives and focus on improvements in primary technologies and processes. Our New Product and Global Supply sites work closely with R&D's development teams to ensure that the right technical competencies are in place to support rapid and successful new product introduction. These sites serve as the focal point for developing and introducing new secondary manufacturing technologies. The sites in our Regional Pharma supply division focus on reducing costs, allowing GSK to compete more effectively in all its markets. Our Consumer Healthcare sites deliver high-quality, competitively priced products and support rapid new product introduction in a highly innovative and competitive business. New technologies have become a fundamental platform for driving innovation, lowering costs, and providing flexibility in operations.

We are embedding new ways of working that are simplifying the business and achieving greater efficiencies. It is our focus on customer service, including support for new product launches, our strong compliance culture, our commitment to health, safety and the environment, and our commitment to developing our people that have delivered strong results for GSK even as the external environment has become more demanding.

Vaccine manufacturing, which is managed as an integral part of the Biologicals business, is particularly complex as it requires the use of innovative technologies and living micro-organisms. Sophisticated quality assurance and quality control procedures are in place to ensure the vaccine's quality and safety. This includes animal use according to health authorities' requirements. Due to their biological nature, individual health authorities may subject vaccines to a second control to guarantee the highest quality standards.

[E/O]

U08350.SUB, DocName: 20-F, Doc: 1, Page: 18

CRC: 36533 EDGAR 2

# **Research and development**

#### **Research and development – Pharmaceuticals**

GSK R&D has built one of the strongest pipelines of potential new medicines in the industry. In 2009, Pharmaceutical R&D was actively managing over 150 projects in human clinical trials across the globe. Delivering this pipeline to patients safely and efficiently is the number one goal.

#### **Discovering potential medicines**

- Our early research identifies the biological targets interfering with a particular disease, and creates small molecules or biopharmaceuticals that interact with these disease targets.
- A refocus on the best science led us to create an entrepreneurial environment in discovery, building on the success of the existing model of Centres of Excellence for Drug Discovery (CEDDs), groups focused around defined therapy areas. Taking the CEDD model one step further we created a number of smaller Discovery Performance Units (DPUs) within each CEDD. These are small, integrated groups of 5-70 scientists, who focus on a particular disease or pathway. There are now 36 DPUs in GSK. The number of DPUs in each CEDD varies according to the science, and some standalone DPUs were created to explore new therapy areas (such as Ophthalmology), or new ways of working (such as the academic DPU which forms drug discovery collaborations with academia).
- The CEDDs are now one year into their 3-year business plan defining overall budget and clear objectives. The business plans have been reviewed at the end of year 1, and our discovery organisation is on track to deliver GSK's objectives.
- We continue to identify compounds from other companies that would enhance the portfolio and to create innovative collaborations to ensure that we are seen as a partner of choice for large and small companies. Our internal R&D expertise allows us to have a strong position in business development, and makes us able to complement our internal pipeline with acquisitions, in-licensing, comarketing/ co-promotion deals, or future options collaborations.

#### Delivering these medicines to patients

- Progression into late-stage development consists of optimising both the physical product properties of the medicine, i.e. the chemical steps and formulation required to manufacture and deliver it as well as the much larger scale studies in humans confirming efficacy and safety. The combination of the results of these two steps into a regulatory file for submission to regulatory agencies and approval for patient use is the responsibility of the regulatory team.
- Medicines Development is organised by therapy areas in Medicine Development Centres (MDCs): Cardiovascular and Metabolic, Infectious Diseases, Neurosciences and Respiratory. Each MDC has ultimate accountability for developing experimental drugs into regulatory-approved medicines for patients. The MDCs are responsible for creating value through the execution of full product development plans and ensuring strong partnerships with the rest of R&D and GSK, in particular the CEDDs, preclinical development, the regulatory and commercial groups, and manufacturing.
- In 2009 emphasis was put on the simplification of the clinical development organisation, and on focusing investment on project spend versus infrastructure. This reflects the increased focus of R&D on return on investment.

#### Adapting our structure to maximise our chance to succeed

- R&D's units in Oncology and Biopharmaceuticals are integrating the discovery and the late stage development group. This allows us to build critical mass in those two growth areas for GSK, and to focus on delivering a strong pipeline. Both integrated units are now fully set up, and have been very successful at progressing their pipeline in 2009 (see pipeline chart).
- Our China Discovery team focused on neurodegeneration and neuroinflammation celebrated its second anniversary in 2009. It has grown to approximately 280 employees in 2009, and has developed an impressive early stage portfolio. As products enter the clinic, the team is now establishing clinical capabilities.

GSK Annual Report 2009

[E/O]

U08350.SUB, DocName: 20-F, Doc: 1, Page: 19

CRC: 33288 EDGAR 2

#### 16

#### Research and development

#### Governance

Key projects reaching significant milestones are reviewed each month by a product management board, responsible for determining if a medicine has met criteria for passing into the next phase of development.

GSK's Chief Medical Officer, working with the Global Safety Board, is ultimately accountable for oversight of all major decisions regarding patient safety. Our Global Safety Board is responsible internally for approving pivotal studies and investigating any issues related to patient safety arising during the development programme and postlaunch.

The oversight of strategic issues and budget management across R&D is owned by the R&D Executive team (RADEX).

#### Diseases of the developing world

Continued investment in research into diseases of the developing world is essential if there is to be a long-term improvement in the health of people who live in these regions. As part of our response to this challenge, we operate a drug discovery unit based at Tres Cantos (Spain), which focuses on malaria and tuberculosis. Additional R&D sites in the USA and the UK are focused on the development of new medicines to treat HIV/AIDS and drug resistant bacteria, while vaccine research is conducted in Rixensart (Belgium).

Through these R&D efforts, we are addressing the prevention and treatment of all three of the World Health Organization's (WHO) priority infectious diseases.

#### Vaccines R&D

GSK is active in the fields of vaccine research, development and production and has a portfolio of over 30 vaccines approved for marketing. We have over 1,600 scientists devoted to discovering innovative vaccines that contribute to the health and well-being of people of all generations around the world. The discovery and development of a new vaccine is a complex process requiring longterm investment and with more than 20 vaccines in clinical development, we have one of the strongest vaccine pipelines in the industry. Although vaccines have traditionally been used to ward off illness, GSK's vaccine division is working to develop therapeutic immunotherapeutics aimed at educating the patient's immune system to identify and attack cancer cells in a highly specific manner.

Vaccine discovery involves many collaborations with academia and the biotech industry to identify new vaccine antigens which are then expressed in yeast, bacteria or mammalian cells and purified to a very high level. This is followed by formulation of the clinical lots of the vaccine. This may involve mixing antigens with selected GSK novel proprietary adjuvant systems, which are combinations of selected adjuvants designed to elicit the most appropriate immune response to a specific antigen. The right combination of antigen and adjuvant system can help the body mobilise the most effective immunological pathway, which is designed to provide maximum protection against specific diseases in targeted populations.

Once formulated, the candidate vaccine is evaluated from a safety and efficacy perspective through the different phases of preclinical testing, then through the clinical trials involving healthy individuals. These will range from safety analysis in a small group of volunteers in phase I, dose adjustment and proof of concept in phase II to large-scale safety and efficacy analysis in phase III. The results obtained during clinical trials and data regarding the development of a quality and large-scale production process and facilities are then combined into a regulatory file which is submitted to the authorities in the countries where the vaccine will be made available.

After launch, post marketing studies of considerable size are set up to assess vaccination programmes and to monitor vaccine safety.

[E/O]

U08350.SUB, DocName: 20-F, Doc: 1, Page: 20

CRC: 34638 EDGAR 2 Phone

#### Research and development

#### Animals and research

For ethical, regulatory and scientific reasons, research using animals remains a small but vital part of research and development of new medicines and vaccines. We only use animals where there is no alternative and constantly strive to reduce the numbers used. We are committed to maintaining high standards for the humane care and treatment of all laboratory animals and undertake internal and external review to assure these standards.

The vast majority of the experimental methods do not use animals. We are actively engaged in research to develop and validate more tests that either avoid the use of animals in research or reduce the numbers needed. When animals are used in research, all due measures are taken to prevent or minimise pain and distress.

We decided not to initiate funding of studies using great apes after 28th October 2008. This is a voluntary decision and provides a tangible demonstration of our commitment to the 3Rs of animal research, which advocates the replacement and reduction of animals in research and refining of experiments to improve animal welfare.

We understand that use of animals for research purposes commands a high level of public interest.

# Research and development – Consumer Healthcare

The continuous creation and development of innovative products keeps our brands relevant, vibrant and valuable. Our portfolio spans three major categories: OTC medicines, Oral healthcare and Nutritional healthcare. For our major brands, dedicated R&D teams, including Regulatory, partner with and work alongside their commercial brand team colleagues in office-free hub environments that foster collaboration and fast decision-making. Hubs have quickly become a preferred way of working at our Innovation Centres in Weybridge, UK, and Parsippany, USA, and we are expanding this model rapidly into other key Consumer Healthcare territories, including China and India.

GSK Annual Report 2009

[E/O]

U08350.SUB, DocName: 20-F, Doc: 1, Page: 21

CRC: 29926 EDGAR 2 Phor

#### 18

#### Research and development

We have a full and diverse product development pipeline. Our key late stage projects are highlighted here, comprising both new chemical entities and new combinations and formulations of existing assets. The most advanced status is shown and includes 2009 approvals.

#### Key:

#### Phase III

Large comparative study (compound versus placebo and/or established treatment) in patients to establish clinical benefit and safety.

#### Filed

Following successful Phase III trials, we file the product for approval by the regulatory authorities.

#### Approval

Only when approval is granted can we begin to market the medicine or vaccine.

Our full pipeline is on pages 189 to 192.

Arzerra (ofatumumab)† Arzerra (ofatumumab)† Arzerra (ofatumumab)† Benlysta (belimumab)† ofatumumab† otelixizumab† Prolia (denosumab)† Synoria†
Arzerra (ofatumumab)† Benlysta (belimumab)† ofatumumab† otelixizumab† Prolia (denosumab)† Syncria†
Benlysta (belimumab) <sup>†</sup> ofatumumab <sup>†</sup> otelixizumab <sup>†</sup> Prolia (denosumab) <sup>†</sup> Syncria <sup>†</sup>
ofatumumab† otelixizumab† <i>Prolia (denosumab)</i> † <i>Syncria</i> †
otelixizumab† Prolia (denosumab)† Syncria†
Prolia (denosumab)† Syncria†
Syncria†
Arixtra
Avandamet XR
Avandia + simvastatin
darapladib <sup>†</sup>
almorexant <sup>†</sup>
Horizant (1838262)†*
retigabine <sup>†</sup>
Avodart
Duodart (Avodart +
alpha blocker)
Votrient (pazopanib) +
Tyverb/Tykerb
Revolade/Promacta <sup>†</sup>
Revolade/Promacta <sup>†</sup>
Revolade/Promacta <sup>†</sup>
Tyverb/Tykerb
Tyverb/Tykerb
Tyverb/Tykerb
Tyverb/Tykerb
Votrient (pazopanib)
Votrient (pazopanib)
Votrient (pazopanib)
642444†
Relovair (642444† +
655698)
Cervarix <sup>†</sup>
MAGE-A3 (ASCI)
MAGE-A3 (ASCI)
Menhibrix (Hib-MenCY-TT)
Mosquirix
New generation flu vaccine
Nimenrix (MenACWY-TT)
Simplirix

<sup>†</sup> In-license or other alliance relationship with a third party
 \* See Note 40 to the financial statements, 'Post balance sheet events'.
 ASCI = Antigen Specific Cancer Therapeutic

U08350.SUB, DocName: 20-F, Doc: 1, Page: 22

CRC: 65535 EDGAR 2

19

#### Research and development

Indication	Phase 3	Filed	Approved
chronic lymphocytic leukaemia (refractory patients)	0		
diffuse large B cell lymphoma (relapsed patients)	•		
follicular lymphoma (refractory patients)	•		
systemic lupus erythematosus	•		
rheumatoid arthritis	•		
type 1 diabetes	•		
post-menopausal osteoporosis	<u> </u>	•	
type 2 diabetes	•		
treatment of acute coronary syndrome	0		
type 2 diabetes – extended release	•		
type 2 diabetes	•		
atherosclerosis	•		
insomnia	•		
restless legs syndrome	о <u>—</u>	•	
epilepsy – partial seizures	о <u>—</u>	•	
reduction in the risk of prostate cancer		•	
benign prostatic hyperplasia – fixed dose combination	<u> </u>	•	
inflammatory breast cancer	٠		
idiopathic thrombocytopaenic purpura	0		
chronic liver disease induced thrombocytopaenia	•		
hepatitis C induced thrombocytopaenia	•		
breast cancer, first line therapy	0		
breast cancer, adjuvant therapy	•		
gastric cancer	•		
head & neck squamous cell carcinomas (resectable disease)	•		
renal cell cancer	0		
ovarian cancer, maintenance therapy	•		
sarcoma	•		
COPD	•		
COPD	•		
cervical dysplasia and cancer prophylaxis caused by HPV 16/18	0—		•
treatment of melanoma	•		
treatment of non-small cell lung cancer	•		
Neisseria meningitis groups C & Y disease & Haemophilus influenzae type b disease prophylaxis	0-	•	
malaria prophylaxis (Plasmodium falciparum)	•		
seasonal influenza prophylaxis for the elderly	•		
Neisseria meningitis groups A, C, W & Y disease prophylaxis	•		
genital herpes prophylaxis	•		
		GSK Annual	I Report 2009

[E/O]

U08350.SUB, DocName: 20-F, Doc: 1, Page: 23



#### 20

# **Our employees**

#### **GSK Values and Behaviours**

Changes in the healthcare market over the past decade necessitate the transformation of our business model to one that is more customer-centric and innovative; how we perform as a collective organisation will determine our success. In order to be effective with growing complexity and exponential speed of change in our external environment, GSK needs to create an internal learning culture that is embodied by GSK Values and Behaviours. For more details on GSK Values and Behaviours, see our Corporate Responsibility Report.

# Recruitment, talent management and leadership development

In 2009, like every year, recruiting, retaining and developing our employees were critical to enhancing and sustaining our performance and reputation. Proactive talent acquisition initiatives underpin our ability to attract specialist and leadership talent externally. Our assessment process is aligned to a core set of competencies, of which ethics and integrity are central.

A global view of talent and strategic capabilities required looking at the quality, depth and breadth of our talent across the world. We need good succession plans, not just for senior roles but for all our critical positions across the organisation. We maintain a robust leadership strategy to identify and develop our highly skilled leadership cadre and use a systematic, disciplined approach to leadership development, providing tools and programmes to help leaders master skills needed to meet customer, employees and investor expectations. In 2009, we launched a First Line Leader programme for all new leaders – whether new to GSK or new to managing people. We also launched a GSK-wide mentoring scheme where each senior leader will mentor at least one individual in 2010.

#### **Performance and reward**

The performance and development planning (PDP) process means employees have business-aligned objectives and behavioural goals. Our reward systems support high performance and help to attract and retain the best people. Performance-based pay & bonuses and share-based equity plans align employee interests with business targets.

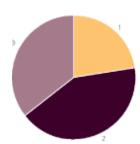
#### **Communication and employee involvement**

Our communication channels are designed to keep employees informed, engaged and involved in activities across all areas of our organisation. We encourage two-way, open and honest communication with employees, and in 2009 improvements in web usage technology engaged more employees.

Feedback and monitoring mechanisms are part of every major communication event, and Q&A and feedback facilities are a core feature of our web communications channels. Other broader processes include an internal online opinion survey where in 2009 more than 93,000 employees were invited to provide feedback on individual empowerment, employee engagement and our company values.

As our business evolves, there will be changes that affect employees and we remain committed to consulting on these changes via a number of internal consultation forums and discussions with the European Employee Consultation Forum and similar bodies in countries where this is national practice.

GSK Annual Report 2009



#### Employee numbers by region

1 USA (22,594)
2 Europe (42,048)
3 Rest of World (35,271)

#### Inclusion and diversity

We are committed to employment policies free from discrimination against existing or potential employees on the grounds of age, race, ethnic and national origin, gender, sexual orientation, faith or disability. GSK is committed to offering people with disabilities access to the full range of recruitment and career opportunities. Every effort is made to retain and support employees who become disabled while working at GSK. For more details on diversity measures, see our Corporate Responsibility Report.

#### Healthy and safe high performance

To meet our mission and strategy, Employee Health and Performance initiatives focus on the health factors that enable employees to perform at the highest level by sustaining energy and engagement. The programmes developed to deliver this health strategy range from the traditional – such as immunisations, smoking control, and weight management – to cutting-edge programmes in the areas of team and personal resilience, ergonomics and Energy for Performance. These programmes, available in many languages, are designed to address the root causes of excessive work pressure and low energy and engagement at work and at home. They are complimented by our commitment to flexible working that enables employees to do their best work in an environment that helps them integrate their work and personal lives. For more details on the scope and impact of these programmes, see our Corporate Responsibility Report.

[E/O]

U08350.SUB, DocName: 20-F, Doc: 1, Page: 24

CRC: 52634 EDGAR 2

# Our responsibility

#### Commitment to corporate responsibility

GSK is committed to connecting business decisions to ethical, social and environmental concerns. Thus, corporate responsibility is an integral and embedded part of the way GSK does business.

#### Improving access to medicines

Access to healthcare in the developing world There are no easy solutions to the challenge of providing sustainable access to healthcare in developing countries. Poverty is the single biggest barrier. In many countries people do not have enough food, access to a clean water supply, hospitals or clinics in which to receive treatment and healthcare professionals to care for them.

We are committed to playing a full part in addressing the healthcare challenges of the developing world by taking an innovative, responsible and, above all, sustainable approach. GSK is making a vital contribution to developing country healthcare through action in a number of areas including: preferential pricing of our anti-retrovirals and anti-malarials; tiered pricing of our vaccines; investing in R&D that targets diseases particularly affecting the developing world (see page 16); community investment activities and partnerships that foster effective healthcare (see page 22); and seeking innovative partnerships and solutions. We cover our contribution to improving access to medicines extensively in our Corporate Responsibility Report.

We were a clear leader in the first Access to Medicines (ATM) Index produced by the ATM Foundation in 2008. We will continue to build on our product, pricing and partnership commitments to help improve healthcare in the developing world. In February 2009, we announced a series of commitments for the UN defined list of least developed countries, including a more flexible approach to intellectual property for research into neglected diseases, a commitment to invest in healthcare infrastructure and price caps on our patented medicines. A significant increase in resources from the global community is still needed to support R&D and to provide access to the resultant medicines and vaccines.

While much has been achieved, sustainable progress will only occur if the significant barriers that stand in the way of better access to healthcare are tackled as a shared responsibility by all sectors of global society – governments, international agencies, charities, academic institutions, the pharmaceutical industry and others.

#### Access to medicines in the developed world Programmes in the USA

We are working to provide access to medicines for people with limited financial resources and without prescription drug insurance.

For uninsured Americans who do not qualify for Medicare or Medicaid, GSK and nine other pharmaceutical companies created Together Rx Access, a programme for qualified individuals offering reductions in the pharmacy cost on more than 300 medicines. Over 2 million Together Rx Access cardholders saved about \$20 million in 2009.

#### Programmes in other countries

We have also introduced Orange Cards providing discounts on certain GSK prescription medicines for eligible patients in a number of other countries. The nature of the discounts varies between countries and the ways in which the healthcare systems operate.

#### Patient Advocacy

The Patient Advocacy initiative has demonstrated significant progress since its inception in 2002. Initially launched as a US programme, it is now a critical initiative throughout GSK. Patient Advocacy teams in the USA and Europe share best practices and established processes to optimise interaction with patient groups. Typically these relationships provide mutual opportunities: to learn about patient needs and priorities and for patient groups to develop an understanding of drug development challenges.

In 2009, we continued to partner with patient groups on common issues: advocating for access to medicines and treatment, increasing funding for health programs and improving health care delivery. We are considered to be a trustworthy partner with patient groups and we have worked with patient groups and our trade associations to increase the transparency of all of our interactions.

#### Our work with communities

We work as a partner with under-served communities in the developed and developing world supporting programmes that are innovative, sustainable and bring real benefits to these communities. Our global community investment in 2009 was £163 million. This compares with £124 million in 2008 on a like for like basis. This increase is due to expansion of our US patient assistance programme, increased humanitarian product donations and scale up of our donation of albendazole for the Lymphatic Filariasis (LF) programme. Our 2009 giving comprised product donations of £101 million, cash giving of £43 million, in-kind donations of £2 million plus costs of £17 million to manage and deliver community programmes in almost 100 countries. The product donations include £80 million for GSK's patient assistance programmes, £13 million worth of albendazole for the programme and £8 million for humanitarian product donations. Since 2008 our product donations have been valued at cost (average cost of goods) rather than wholesale price (WAC) as this is a more accurate reflection of the cost to GSK. We believe we are the first pharmaceutical company to adopt this practice. For comparative purposes the total value of donations in 2009 using WAC for products would be £467 million compared with £343 million in 2008.

We do not operate a single charitable foundation for our community investment programmes, but have a number of country-based foundations and their 2009 grants are included in the investment total.

GSK Annual Report 2009

[E/O]

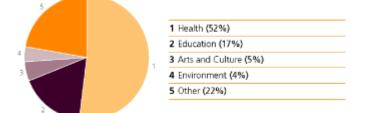
U08350.SUB, DocName: 20-F, Doc: 1, Page: 25



#### 22

#### Our responsibility

Our cash giving was targeted primarily at health and education initiatives as follows:



#### **Global Health Programmes**

#### Eliminating lymphatic filariasis (LF)

Our effort to eliminate LF, one of the world's most disabling diseases, continued in close partnership with the governments of countries where the disease is endemic, the World Health Organization and over 40 partner organisations. As a founding partner and leader in the global elimination effort, we are committed to donating as much of the anti-parasitic drug albendazole as required to reach the one billion people at risk in over 80 countries. In 2009, 425 million albendazole treatments were donated to 28 countries. We have donated over 1.4 billion albendazole treatments since the global elimination programme started in 2000.

#### **Positive Action on HIV/AIDS**

Positive Action is our pioneering global programme working with communities affected by AIDS. Started in 1992, it supports community-based organisations to deliver effective HIV and AIDS education, prevention and healthcare services. In July 2009 we announced the creation of a new Positive Action for Children Fund. The Fund will make £50 million available over ten years to help prevent mother-to-child transmission of HIV and to support orphans and vulnerable children. This new Fund will complement our ongoing work and support to the HIV community. With the launch of ViiV Healthcare, our Positive Action programmes will be managed by this new HIV-focused company.

#### The GlaxoSmithKline African Malaria Partnership

In 2009, Coalitions Against Malaria created by our malaria advocacy programme 'Mobilising for Malaria' continued to increase awareness of malaria and mobilise resources in the target countries: UK, Belgium, France, Ethiopia, Mozambique and Cameroon. This year we announced the launch of the next phase of the African Malaria Partnership with projects focused on community health workers and education/behaviour change in the community. Four new malaria grants were awarded in 2009, with a total commitment of £1.5 million over three years. They include partnerships with: Save the Children (UK) in Kenya; Family Health International in Ghana; African Medical and Research Foundation (AMREF) in Tanzania; and Planned Parenthood Federation of Nigeria.

GSK Annual Report 2009

#### PHASE

The PHASE programme (Personal Hygiene And Sanitation Education), initiated by us in 1998, is now providing education to hundreds of thousands of school children in 13 countries to improve their health and hygiene to fight infectious diseases. In 2009 we expanded our programme in Uganda, and extended PHASE to the slum areas of Mumbai, India. We have also brought PHASE to the UK and it is being piloted in three schools in Hounslow, near our global headquarters.

#### Humanitarian product donations

During 2009, we donated essential products, such as antibiotics, through non-profit partners including AmeriCares, Direct Relief International, MAP International and Project HOPE, to support humanitarian relief efforts and community healthcare. Following a series of natural disasters in the Asia-Pacific region and Central America, the total value of our international humanitarian product donations was £8 million at average cost.

Immediately following the devastating earthquake that struck Haiti in January 2010, GSK provided donations of medicines of over £1 million from stocks held in warehouses of several non-profit partners. We are continuing to donate requested medicines to support medium and longer-term needs. We have also donated £250,000 to the British Red Cross to support the deployment of a Mass Sanitation Unit for water and sanitation needs.

#### **Community initiatives**

We are dedicated to strengthening the fabric of communities through providing health and education initiatives and support for local civic and cultural institutions that improve the quality of life. In the UK, we contributed £5.6 million in 2009 to our continuing programme of charitable activities supporting over 80 organisations in health, medical research, science education, the arts and the environment.

Programmes in North America at a national and local level focused on improving public education, increasing access to healthcare for children and the homeless, and healthcare (prevention/access) for people dealing with breast or gynaecologic cancers. GSK's IMPACT Awards recognise organisations that have significantly improved the health of their local communities and were expanded beyond UK and Philadelphia to reach communities near our Research Triangle Park, North Carolina facility. Total funding for our North American programmes was \$20 million.

GSK continues to be a CommunityMark company – this award for excellence in community investment was awarded in 2008 for three years.

[E/O]

U08350.SUB, DocName: 20-F, Doc: 1, Page: 26

CRC: 7124 EDGAR 2 Phone

### Our responsibility

23

#### Health initiatives

Our contribution to improve healthcare included the following grants:

Non-profit partner	Amount in 2009	Purpose of grant				
Children's Health Fund USA	\$1,461,000	To continue the Referral Management Initiative (RMI) which ensures continuity specialist medical care for high-risk children who are often homeless and for general support				
GSK IMPACT Awards UK and USA	£787,000	To recognise excellence in non-profit community health organisations. Charities receive unrestricted grants for their work dealing with diverse and difficult social issues and access to healthcare				
Medical Research Charities UK	£400,000	To support medical research programmes				
Education initiatives						
Non-profit partner	Amount in 2009	Purpose of grant				
Institute for a Competitive Workforce USA	\$100,000	To improve education and create a skilled workforce for the future, working in partnership with a broad business coalition and staffed by the US Chamber of Commerce				
'Science in the Summer' Philadelphia, Pittsburgh and North Carolina	\$558,000	To teach basic scientific concepts and inspire school children through an enquiry- based science education programme				
Project ENTHUSE UK	£200,000	To support Continuing Professional Development (CPD) for science teachers and ultimately encourage children to engage with science and pursue careers in science and technology				
Royal Society of Chemistry UK	£100,000	To support a programme to target science teachers in the UK, who are not chemistry specialists, and provide them with the key skills and confidence to be effective in their chemistry teaching				

#### **Employee involvement**

Our employees are encouraged to contribute to their local communities through employee volunteering schemes. Support includes employee time, cash donations to charities where employees volunteer and matching gift programmes.

Through the US GSK Matching Gift Program, we matched 15,000 employee and retiree gifts at a value of \$4.7 million in 2009 plus over \$1 million to the United Way campaign. GSK's GIVE programme provided grants of over \$314,000 to 353 organisations where US employees volunteered and £272,000 to 410 UK-based non-profit organisations via the GSK Making a Difference programme.

In 2009, our Group-wide volunteer initiative was launched to give every GSK employee one paid day off each year to volunteer for a good cause. Employees supported a wide range of charities and projects including work in local schools, shelters for the homeless, community gardens, nursing homes and aiding communities affected by natural disasters.

The GSK PULSE Volunteer Partnership is a new initiative launched in April 2009 that empowers high-performing employees to volunteer for a period of three to six months lending their professional expertise. PULSE volunteers work full-time with one of our partner non-governmental organisations (NGO) to create sustainable change for impoverished communities around the world. From our 2009 in-take, we had 58 PULSE volunteers, working in 18 different countries for 25 non-governmental organisations. Employees continue to receive their GSK salary during their placement and in 2009 this represented an in-kind donation of £428,000.

[E/O]

U08350.SUB, DocName: 20-F, Doc: 1, Page: 27



#### 24

#### Our responsibility

#### **Responsibility and the environment**

GlaxoSmithKline's environmental responsibility spans our demand for raw materials, through converting them into products, to their impacts after use.

Our vision for environmental sustainability is ultimately to transform how we do business following the principles of industrial ecology, using renewable resources and converting wastes to by-products that become inputs to other processes.

The first steps towards this goal are to optimise the efficiency of our processes, minimising the use of energy and other resources and the amount of waste we generate. In doing so, we also need to reduce carbon dioxide emissions from energy used, as a contribution to tackling climate change.

Our environmental activities are overseen by a Sustainability Council composed of senior executives. We manage environmental issues (as well as occupational health and safety) using a management system aligned with recognised international standards. Our central audit group includes environmental issues in its routine audits of our sites and processes.

#### Strategy and plans

Our strategy has three elements, beginning with embedding the environmental fundamentals such as energy management and waste reduction to eliminate adverse impacts from our operations. The second stage is to embrace sustainability in all of our businesses, developing a culture of product stewardship and sustainable resource use. The strategy also requires transparency, informing stakeholders of our actions and performance – we provide fuller disclosure in our Corporate Responsibility Report.

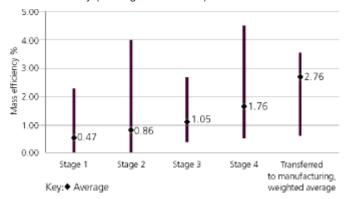
We have a ten-year strategic plan with targets that are refreshed every five years. In 2010 we will update the plan with new, more challenging targets to 2020. Key targets for 2010 that we have been pursuing since 2006, and progress towards them, include:

- a 20% reduction per unit of sales in energy use and emissions from operations and transport – we have achieved 6% reduction in energy use and 5% in emissions
- 2% average material efficiency for products transferred from research and development – the current average is 2.8%
- 2% annual reduction in water use per unit of sales we have achieved 15% reduction since 2006

#### Mass efficiency

Increasing the efficiency with which we use materials is a priority. In 2009 we increased a target originally introduced in 2005, aiming for a 2.5% efficiency by 2015 for new products launched after 2010. For the first time, we also set a mass efficiency target for our manufacturing sites to achieve additional improvements after they take over processes from R&D. Our long-term aspiration is to achieve 5% efficiency by 2020 – five times the typical level in the pharmaceutical industry, which will reduce input materials and waste by 80%.

Mass efficiency (average 2005-2009)



#### **Climate change**

Our biggest direct climate impact comes from propellants used in inhalers for diseases such as asthma. We have reduced this impact by replacing CFC gases and continue to research ways to minimise greenhouse gases released by these products.

Since 2007 we have been implementing a climate change programme with ambitious targets for our emissions and energy use in operations and transport. We are aiming for a 20% reduction per unit of sales by 2010 and a cut of 45% by 2015 (from 2006 levels). In 2009 emissions and energy consumption per unit of sales fell by 5% and 6% respectively. These reductions follow two years of limited progress, which means that we need an outstanding performance in 2010 to meet our interim 20% target.

Energy reduction has been identified as a key objective for the business. As a result, energy consumption is now included in the key business metrics and in 2009 the remuneration of senior managers in manufacturing was linked to the achievement of energy reduction targets. We have also created a central fund to finance energy saving projects. A climate change team has identified more than 800 energy saving projects which have helped in the last two years to avoid around 85,000 tonnes of greenhouse gas emissions.

[E/O]

U08350.SUB, DocName: 20-F, Doc: 1, Page: 28

CRC: 37628 EDGAR 2 Phone

25

#### Our responsibility

As well as mitigating our climate change impact, we also aim to identify ways that we can respond to changing disease patterns caused by climate change.

#### GSK's carbon footprint

Million tonnes CO2 equivalent 0.29 0.49 1.74 1.68 4.75 4.24 2008 2009

Key:

Climate impact from use of inhalers by patient

- Climate impact from operations energy
- Climate impact from travel and transport
- Climate impact from other

#### Other environmental concerns

Sustainability requires a holistic view of everything that we do, especially relating to the optimal use of all resources. Water is a particularly important natural resource, and we recognise that businesses can play a positive role in managing it more sustainably. We endorsed the United Nations CEO Water Mandate in 2009. Water consumption in 2009 fell by 5% (per unit of sales), which exceeds our target.

We also have targets for improving the quality of wastewater, reducing waste disposal and emissions to air. In 2009 we exceeded targets in each of these areas and are on track to completely eliminate ozone-depleting CFCs by the end of 2010. Our environmental audit scores are also moving close to our 2010 targets.

Packaging provides opportunities to reduce resources use and we have several projects to reduce the environmental impact of packaging. For instance, we are now using lighter toothpaste caps, saving 90 tonnes of plastic a year.

[E/O]

U08350.SUB, DocName: 20-F, Doc: 1, Page: 29



# Regulation

26

#### **Regulation – Pharmaceuticals**

Region and country-specific laws and regulations define the information needed to show the safety and efficacy of pharmaceutical products, as well as governing their testing, approval, manufacturing, labelling and marketing. These regulatory requirements are a major factor in determining whether a marketable product may be successfully developed and approved.

In this highly regulated environment, there is increasing cooperation and exchange of information among the major regulatory authorities. Consequently, in 2009 we have transformed the structure of our Regulatory Affairs department to better match the global regulatory environment in which we operate. The existing US, EU and International groups have been integrated into one department, Global Regulatory Affairs. This change enables us to more effectively formulate global strategies to obtain regulatory approvals for GSK products, based on regional expertise. The new structure will also make us better positioned to interact with our regulatory customers in this dynamic, globally-connected external environment.

Although the evaluation of benefit and risk continue to be paramount considerations for the approval of a new drug in the USA, there is an increased focus on the safety of medicines. The FDA Amendments Act of 2007 mandates a rigorous FDA review of safety from approval through the post-marketing phase of the product, and the FDA is examining better ways to identify counterfeit medicines and to communicate new risk information to the public. We remain engaged in these key areas of interest.

In Europe, new regulations aimed at strengthening the safety monitoring of medicines, improving citizens' access to reliable information on medicines and strengthening EU laws to protect citizens better from the threats posed by fake medicines are under discussion by EU legislators. Meanwhile, preparation continues for the implementation in 2010 of new rules aimed at simplifying and harmonising the EU regulatory framework on changes to authorised medicinal products. It is hoped that these changes will minimise inefficiencies in the procedures, and reduce the overall administrative burden.

The regulatory environment in Emerging Markets and Asia-Pacific continues to evolve, with a number of countries continuing to develop their regulatory review systems. GSK actively participates in a number of specific regional and national regulatory initiatives, which provide opportunities for meaningful scientific and regulatory dialogue between industry, agencies and other stakeholders. GSK continues to include broader sets of patient populations from a number of these countries in medicine development programmes in order to increase global patient access to new innovative medicines, and optimise regulatory approvals.

#### GSK Annual Report 2009

#### **Regulation – Consumer Healthcare**

The consumer healthcare industry is subject to national regulation comparable to that for prescription medicines for the testing, approval, manufacturing, labelling and marketing of products. High standards of technical appraisal frequently involve a lengthy approval process before a new product is launched.

January 2009 saw the history-making first for the OTC industry when the European Medicines Agency granted centralised approval of the weight loss medicine *alli*. This resulted in the pan-European launch of *alli* as the first licenced weight loss treatment available without a prescription across all 27 EU countries. With additional national licences, *alli* has now been granted approval in 38 countries.

#### Value for money

Payers around the world are concerned about the cost of healthcare and the pricing of medicines. The requirement to satisfy healthcare purchasers on value for money is becoming an additional hurdle for product acceptance over and above the regulatory tests of safety, efficacy and quality.

#### **Price controls**

In many countries the prices of pharmaceutical products are controlled by law. Governments may also influence prices through their control of national healthcare organisations, which may bear a large part of the cost of supplying medicines to consumers.

Recent government healthcare reforms in countries such as France, Spain and Germany may restrict pricing and reimbursement.

Currently in the USA, there are no government price controls over private sector purchases, but federal law requires pharmaceutical manufacturers to pay prescribed rebates on certain drugs to be eligible for reimbursement under several state and federal healthcare programmes. In 2009, the US President and Congress dedicated much of the year's legislative process to reforming America's healthcare system to drive down cost, improve quality, and increase access to millions of Americans without health insurance. These reforms had the potential to create positive changes in the US healthcare system and expand access to GSK's products. They also had the potential to increase prescribed rebates under governmentrun programmes and change the balance between private and public sector purchases. The pressure to control healthcare costs and the need for health reform will continue into 2010 and beyond. Issues such as cross-border trade, the acceleration of generics to market, comparative effectiveness research, and pharmaceutical pricing will continue to be part of the ongoing reform debate in the USA Fortunately, GSK is positioned to be a constructive contributor to these debates since there has been increased recognition that chronic disease is the primary driver of healthcare spending and pharmaceutical products deliver important interventions that help hold down healthcare costs.

U08350.SUB, DocName: 20-F, Doc: 1, Page: 30

CRC: 9393 EDGAR 2

# World market, economy and outlook

#### World market – pharmaceuticals

Global pharmaceutical sales in 2009 were £468 billion compared with £366 billion in 2008.

World market by	Value	% of
geographic region	£bn	total
USA	187	40
Europe	131	28
France	25	5
Germany	24	5
Italy	16	3
UK	12	3
Rest of World	150	32
Emerging markets	66	14
Asia Pacific	20	4
Japan	50	11
Canada	11	2
Total	468	100

Market growth on a CER basis was USA 3.6%, Europe 4% and Rest of World 9.9%.

At 30th September 2009, GSK had two of the world's top 60 pharmaceutical products. These were *Seretide/Advair and Valtrex*.

World market –	Value	% of
top six therapeutic classes	£bn	total
Central nervous system	74	16
Cardiovascular	68	15
Alimentary tract and metabolic	57	12
Antineoplastic/Immunomodulatory	52	11
Anti-infectives (bacterial, viral and fungal)		
excluding vaccines	50	11
Respiratory	32	7

(Note: data based on 12 months to 30th September 2009)

Data for market share and market growth rates are GSK estimates based on the most recent data from independent external sources, and where appropriate, are valued in Sterling at relevant exchange rates. Figures quoted for product market share reflect sales by GSK and licensees.

#### World economy

The world economy deteriorated further during the early part of 2009 as the international financial crisis deepened. The economies of many countries contracted during the year, although some emerging markets still showed growth.

Aggressive cuts in official interest rates, fiscal stimulus measures and national initiatives to support the international banking system led to some improvements towards the end of the year. However, the economic recovery during 2010 is likely to remain fragile and uneven, with the emerging markets providing the strongest growth.

Equity prices strengthened during 2009, with the FTSE 100 Index increasing by 22% and the Dow Jones Industrial Average by 19%. Inflationary pressures remained well under control, however, and only a modest increase in inflation is expected in 2010.

The potential healthcare reforms in the USA create some uncertainty for 2010 but our strategy is designed to put the Group in a position to be able to deliver long-term sustainable financial performance despite such uncertainties.

#### Outlook

In 2009, GSK returned to sales growth. The company's strategy is delivering and it is confident of its prospects in 2010. GSK believes it is moving to a position where it can deliver its goal of long-term sustainable financial performance.

[E/O]

U08350.SUB, DocName: 20-F, Doc: 1, Page: 31



#### 28

# **Financial review 2009**

#### **Pharmaceutical turnover**

All growth rates included in the review of turnover are at constant exchange rates (CER) unless otherwise stated. Sterling growth rates may be found in the tables of pharmaceutical turnover by therapeutic areas on page 29 and by geographic region on page 30.

Pharmaceutical turnover grew 2% to £23.7 billion. Pharmaceuticals growth was helped by sales of pandemic related products, including *Relenza* and H1N1 vaccine products. On a regional basis, the USA declined 13% reflecting continued erosion of several products due to generic competition. Strong performances were delivered in Europe (up 9%), Emerging Markets (up 20%) and Asia Pacific/Japan (up 16%). The sales contribution of Stiefel, which was acquired on 22nd July 2009, totalled £248 million.

#### Pharmaceutical turnover by therapeutic area

GSK turnover grew by 2% in 2009 as the impact of US generic competition to a range of GSK's products, lower *Avandia* sales and a declining HIV business was more than offset by strong growth of key products such as *Seretide/Advair*, *Avodart*, *Lovaza*, *Relenza* and the vaccines franchise including the H1N1 pandemic vaccine.

#### Respiratory

Respiratory sales increased 5% to £7.0 billion.

Seretide/Advair grew 5% to £5.0 billion, with especially strong growth in Emerging Markets (up 21% to £276 million) and Japan (up 79% to £195 million). Ventolin sales grew 26% to £477 million, driven by its performance in the USA where sales more than doubled to £153 million. Veramyst sales rose 72% to £142 million.

#### Anti-virals

Anti-virals increased 12% to £4.2 billion.

Relenza sales were £720 million in 2009 (2008 – £57 million) reflecting the successful capacity expansion to meet government orders across the world and a strong retail performance in Japan (£191 million). Sales of *Valtrex* declined 8% to £1.3 billion as a result of generic competition to the product in the USA which began in November 2009.

Sales of HIV medicines totalled £1.6 billion (down 7%) for the year. Epzicom sales grew 8% to £546 million but this was more than offset by declines across the rest of the portfolio. ViiV Healthcare, the new specialist HIV company established by GSK and Pfizer, was officially launched on 3rd November 2009.

#### CNS

CNS sales decreased 44% to £1.9 billion.

The majority of GSK's CNS franchise is impacted by generic competition in the USA. The *Wellbutrin* decline of 67% primarily reflected the sale of *Wellbutrin XL* in the USA to Biovail in the second quarter of 2009.

GSK Annual Report 2009

#### Cardiovascular and urogenital

Cardiovascular and urogenital sales increased 8% to £2.3 billion.

Continued strong growth of key products such as *Arixtra*, up 29% to  $\pounds$ 254 million, *Avodart*, up 16% to  $\pounds$ 530 million, and *Lovaza*, up 31% to  $\pounds$ 450 million, were partly offset by generic competition to *Coreg*.

#### Metabolic

Metabolic sales decreased 14% to £1.2 billion.

Sales of *Avandia*, down 16% to £771 million, continued to decline across all regions. *Bonviva/Boniva* sales declined in the USA by 16% but grew in Europe and the Rest of the World.

#### **Oncology and emesis**

Oncology and emesis sales increased 10% to £0.6 billion.

*Tyverb/Tykerb*, up 45% to £169 million, grew strongly in Europe and the Rest of World following product approvals gained during 2008. *Zofran* declined 11% as a result of generic competition.

#### Vaccines

Vaccine sales increased 30% to £3.7 billion.

Pandemic vaccine sales of £883 million were recorded during the year, most of which were delivered in the fourth quarter, as GSK partnered with governments to respond to the H1N1 pandemic.

Sales of GSK's new *Synflorix* vaccine totalled £73 million, reflecting launches in several markets and the beginning of shipments to the Brazilian Government as part of the 10-year, \$1.5 billion agreement signed in August 2009. Other strong contributors to growth for the year included *Boostrix* (up 73% to £139 million), *Cervarix* (up 38% to £187 million) and *Rotarix* (up 50% to £282 million). Partially offsetting these performances, sales of *Infanrix/Pediarix* fell 15% to £649 million primarily as a result of the continued impact of increased competition in the DTPa sector in the USA. Hepatitis vaccines sales also fell (down 11% to £665 million) in part due to a competitor product returning to the US market.

[E/O]

U08350.SUB, DocName: 20-F, Doc: 1, Page: 32

CRC: 13959 EDGAR 2

# Phone: 020-7551-5000 Operator: BOL00010T Date: 1-MAR-2010 11:44:50.90 BOT U08350 032.00.00 0/9

#### Financial review 2009

#### Pharmaceutical turnover by therapeutic area 2009

					Total			USA			Europe		Rest	of World
Therapeutic area/	% of	2009	2008	0554	Growth	2009	0554	Growth	2009	0554	Growth	2009		Growth
major products	total 29	£m	£m	CER%	£%	£m	CER%	£% 22	£m	CER%	£% 11	£m	CER% 14	£%
Respiratory Avamys/Veramyst	29	<b>6,977</b> 142	<b>5,817</b> 72	<b>5</b> 72	<b>20</b> 97	<b>3,323</b> 68	<b>3</b> 2	21	<b>2,201</b> 45	<b>3</b> >100	>100	<b>1,453</b> 29	>100	<b>30</b> >100
Flixonase/Flonase		171	186	(20)	(8)	27	(56)	(48)	43	(21)	(17)	101	2	23
Flixotide/Flovent		775	677	()	14	396	5	25	178	(4)	2	201	(6)	9
Seretide/Advair		4,977	4,137	5	20	2,592	1	20	1,609	5	14	776	23	39
Serevent		236	263	(19)	(10)	73	(14)	1	116	(18)	(15)	47	(31)	(15)
Ventolin		477	339	26	41	153	>100	>100	150	1	9	174	2	12
Zyrtec		75	38	58	97			_			_	75	58	97
Anti-virals	18	4,150	3,206	12	29	1,897	_	19	1,074	16	26	1,179	32	56
HIV		1,605	1,513	(7)	6	716	(6)	12	635	(10)	_	254	(3)	7
Agenerase, Lexiva Combivir		178 425	160 433	(4) (13)	11 (2)	99 187	1 (12)	19 4	62 151	(8) (17)	2 (9)	17 87	(13) (7)	6
Epivir		129	139	(13)	(2)	48	(12)	2	49	(24)	(16)	32	(18)	(6)
Epzicom/Kivexa		546	442	8	24	223	6	25	244	6	17	79	25	44
Trizivir		201	212	(17)	(5)	104	(17)	(2)	82	(21)	(11)	15	_	7
Ziagen		105	106	(13)	(1)	51	(4)	13	35	(14)	(3)	19	(28)	(24)
N/ 1/				(=)			(-)	-					(	
Valtrex		1,294	1,195	(8)	8	942	(9)	8	160	-	11	192	(13)	6
Relenza		720	57	>100	>100	137	>100	>100	212	>100	>100	371	>100	>100
Zeffix		217	188	(1)	15	17	(7)	13	29	(4)	7	171		17
Central nervous system	8	<b>1,870</b> 266	<b>2,897</b> 687	(44)	(35)	<b>651</b> 123	(69)	<b>(64)</b> (78)	<b>574</b> 96	(7)	2	645	4	25 15
Imigran/Imitrex Lamictal		200 500	926	(65) (53)	(61) (46)	267	(79) (68)	(78) (62)	96 154	(8) (4)	- 5	47 79	(2) 6	15 16
Requip		209	266	(30)	(40)	207	(78)	(75)	134	(4)	4	45	16	45
Requip XL		123	43	>100	>100	32	>100	>100	89	>100	>100	2	-	_
Seroxat/Paxil		523	514	(15)	2	42	(51)	(47)	99	(21)	(14)	382	(5)	19
Treximet		55	25	`88 <sup>´</sup>	>100	55	84	>100	-	`_´	· _	-	_	-
Wellbutrin, Wellbutrin XL		132	342	(67)	(61)	88	(76)	(72)	30	50	67	14	(7)	-
Cardiovascular and urogenital	10	2,298	1,847	8	24	1,415	8	28	583	3	14	300	18	32
Arixtra		254	170	29	49	141	35	60	95	18	34	18	55	64
Avodart		530	399	16	33	319	11	32	148	13	25	63	51	62
Coreg		172	203 226	(29)	(15)	171	(28)	(15)	170	(10)	-	1	(67)	(67)
Fraxiparine Levitra		229 75	226 60	(7) 7	1 25	_ 70	4	_ 23	173 4	(10) 33	(3) 33	56 1	6	17
Lovaza		450	290	31	23 55	448	31	25 55	-	- 55	- 55	2	100	100
Vesicare		104	71	24	46	104	24	46	_	_	_	_	_	-
Volibris		19	2	>100	>100		-	-	18	>100	>100	1	-	-
Metabolic	5	1,181	1,191	(14)	(1)	581	(17)	(2)	275	(15)	(6)	325	(8)	6
Avandia products		771	805	(16)	(4)		(17)	(2)	171	(21)	(14)	175	(9)	1
Avandia		462	512	(21)	(10)		(22)	(8)	67	(24)	(18)	119	(18)	(9)
Avandamet		268	256	(8)	5	122	(6)	12	99	(19)	(11)	47	19	31
Bonviva/Boniva		255	237	(7)	8	155	(16)	(1)	89	7	20		57	57
Anti-bacterials Augmentin	7	<b>1,592</b> 667	<b>1,429</b> 587	<b>2</b> 4	<b>11</b> 14	<b>173</b> 45	<b>(16)</b> (22)	(1) (8)	<b>662</b> 295	(4)	<b>4</b> 8	<b>757</b> 327	<b>13</b> 14	<b>22</b> 23
Oncology and emesis	3	629	496	10	27	308	7	27	204	10	21	117	23	39
Hycamtin		172	140	7	23	100	4	23	59	10	20	13	20	30
Promacta Tyverb/Tykerb		13 169	_ 102	_ 45	- 66	13 54	(4)	_ 15	- 75	_ 62	- 79	40	_ >100	_ >100
Zofran		109	1102	(11)	(1)		>100	>100	52	(24)	(17)	40	(5)	9
Vaccines	16	3,706	2,539	30	46	815	9	30	1,744	37	51	1,147	37	52
Boostrix		139	70	73	99	73	77	>100	40	38	54	26	>100	>100
Cervarix		187	125	38	50	4	-	_	138	23	33	45	100	>100
Fluarix/FluLaval		211	215	(13)	(2)		(27)	(14)	71	(18)	(9)	67	17	29
Flu pandemic		883	66	>100	>100	187	>100	>100	525	>100	>100	171	>100	>100
Hepatitis (Engerix/ <i>Fendrix, Havrix, Twinrix)</i>		665	665	(11)	-	257	(21)	(7)	262	(8)	-	146	2	15
Infanrix, Pediarix		649	682	(15)	(5)	134	(47)	(37)	406	(3)	8	109	5	17
Rotarix		282	167	<b>`</b> 50	69	76	>100	>100	53	14	23	153	33	49
Synflorix		73			_			-	32		_	41		-
Other	4	1,063	959	1	11	17		6	364	7	13	682	(2)	10
		23,466	20,381	1	15	9,180	(13)	3	7,681	9	18	6,605	16	32
Stiefel products		248			_									
	100	23,714		2	16									

CER% represents growth at constant exchange rates. £% represents growth at actual exchange rates. Turnover by quarter is given in the financial record on pages 180 to 183. GSK Annual Report 2009

[E/O]

U08350.SUB, DocName: 20-F, Doc: 1, Page: 33

CRC: 56631 EDGAR 2 Phone

#### 30

#### Financial review 2009

#### **Regional analysis**

The turnover reported in the table below represents sales invoiced by GSK's local entity to its customers in the local market plus copromotion income within each market.

	2009	2008		Growth*
	£m	£m	CER%	£%
USA	9,180	8,894	(13)	3
Europe	7,681	6,483	9	18
Emerging Markets	2,973	2,290	20	30
Asia Pacific/Japan	2,700	1,918	16	41
Other trading <sup>‡</sup>	1,180	796	31	48
	23,714	20,381	2	16

 CER% represents growth at constant exchange rates. £% represents growth at actual exchange rates.
 Including Stiefel

#### USA

Sales in the USA declined 13% to £9.2 billion, principally reflecting continued decline of *Avandia* (down 22%), competition to *Infanrix/Pediarix* (down 47%), a return to market of a competitor to the Hepatitis franchise (down 21%) and generic competition to significant products such as *Lamictal* (down 68%), *Imigran* (down 79%), *Valtrex* (down 9%), *Requip* (down 78%) and *Coreg* (down 28%). In addition, *Wellbutrin XL* (down 82%), was sold to Biovail in Q2 2009. These declines were partly offset by significant sales of *Relenza* and pandemic vaccines, a doubling of *Ventolin* sales, good growth of *Lovaza* (up 31%) and contributions from recently launched products such as *Boostrix* and *Rotarix*.

#### Europe

Sales in Europe increased 9% to £7.7 billion with continued growth of *Seretide* and *Relenza* and particularly strong vaccines growth, driven by pandemic vaccine, offsetting the impact of generic competition to a number of products and continued price cuts from governments across the region.

#### **Emerging Markets**

Sales in Emerging Markets increased 20% to £3.0 billion with strong growth across the region and all therapeutic areas, helped by the acquisitions of the UCB and BMS businesses in different countries of the region.

#### Asia Pacific/Japan

Sales in Asia Pacific/Japan grew 16% to £2.7 billion reflecting continued *Seretide/Advair* growth, strong *Relenza* sales, particularly to the retail market in Japan, and strong vaccines growth.

GSK Annual Report 2009

#### **Consumer Healthcare turnover**

	% of total	2009 £m	2008 £m	CER%	Growth* £%
Over-the-counter medicines	50	2,319	1,935	8	20
alli	50	2,319	75	>100	>100
Breathe Right		92	81	(1)	14
Cold sore franchise		96	89	(3)	8
Nicotine replacement				( )	
therapy		339	299	(1)	13
Panadol franchise		393	324	10	21
Tums		106	91	(1)	16
<b>Oral healthcare</b> Aquafresh franchise	32	<b>1,484</b> 496	1,240 452	<b>7</b> (1)	<b>20</b> 10
Biotene		26	1	>100	>100
Denture care		336	271	8	24
Sensodyne franchise		457	363	13	26
Nutritional healthcare	18	851	796	3	7
Lucozade		376	382	(3)	(2)
Horlicks		255	204	17	25
Ribena		160	161	(4)	(1)
	100	4,654	3,971	7	17

\* CER% represents growth at constant exchange rates. £% represents growth at actual exchange rates. Turnover by quarter is given in the financial record on pages 184 to 185.

Total Consumer Healthcare sales for the year rose 7% to £4.7 billion, with growth in all regions and categories.

#### **OTC medicines**

OTC product sales grew 8% to £2.3 billion in 2009, driven by sales of *Panadol* (up 10% to £393 million) and *alli*, which more than doubled to £203 million, as a result of launches throughout Europe which began in April 2009. Sales of nicotine replacement therapy products declined by 1%.

#### **Oral healthcare**

Sales of Oral healthcare products rose 7% to £1.5 billion. Sensodyne performed strongly with sales up 13% to £457 million. Denture care sales grew 8% to £336 million. Sales of Aquafresh declined 1%, as a reduction in the US 'white trays' market offset growth of 5% in the US Aquafresh toothpaste brands, which were helped by the launch of the new iso-active product.

#### Nutritional healthcare

Nutritional healthcare sales grew 3% to £0.9 billion, driven by the very strong performance of *Horlicks* (up 17% to £255 million) partly offset by a decline in *Lucozade* sales (down 3% to £376 million) which was impacted by lower sales in the 'impulse' market of the UK market.

[E/O]

U08350.SUB, DocName: 20-F, Doc: 1, Page: 34



### Financial review 2009

## Results before major restructuring and total results

In October 2007 the Board approved the implementation of a detailed formal plan for, and GSK announced, a significant new Operational Excellence restructuring programme. A second formal plan representing a significant expansion of the Operational Excellence programme, was approved by the Board and announced in February 2009. Having conducted a further series of business reviews, GSK has announced a further expansion of the restructuring programme to deliver £0.5 billion of incremental pre-tax savings by 2012. Approximately 70% of these savings will be directed to the bottom line to enhance profitability, with the remainder being reinvested in the business. The charges for this incremental programme are expected to total £0.9 billion and be phased: 65% in 2010 and 30% in 2011, with the balance mostly in 2012. In total, approximately 70% will be cash expenditures and 30% will be asset write-downs. Cumulative savings for the new programme will be phased approximately as follows: £150 million in 2010, £350 million in 2011 and the majority of the balance in 2012.

The restructuring programme, comprising these detailed formal plans, covers all areas of GSK's business, including manufacturing, selling, R&D and infrastructure. With an estimated total cost of approximately £4.5 billion, the expanded programme is expected to deliver annual pre-tax savings of approximately £2.2 billion by the time it is substantially complete in 2012. Approximately 50% of these costs were incurred by 31st December 2009, approximately 30% are expected to be incurred in 2010 and the balance mostly in 2011. In total, approximately 75% of these costs are expected to be cash expenditures and 25% are expected to be accounting write-downs.

Uncertainties exist over the exact amount and timing of cash outflows, as a result of potential future exchange rate fluctuations and as many elements of the restructuring programme are subject to employee consultation procedures, making it difficult to predict with precision when these procedures will be completed. However, the majority of the remaining cash payments are expected to be made in 2010 and 2011. Given the extent and cost of the Operational Excellence restructuring programme, management believes it has a material impact on GSK's operating results and on the manner in which GSK's business is conducted. GSK presents the restructuring costs incurred solely as a direct result of the Operational Excellence restructuring programme, which in 2009 amounted to  $\pounds764$  million before tax (2008 –  $\pounds1,089$  million), in a separate column in the income statement titled 'Major restructuring'.

In addition to the restructuring costs of the Operational Excellence programme, the major restructuring column in the income statement includes restructuring costs incurred solely as a direct result of any restructuring programmes that follow, and relate to, material acquisitions where the operations of the acquired business overlap extensively with GSK's existing operations. The restructuring activities that follow, and relate to, such acquisitions are of the same nature as those undertaken under the Operational Excellence programme and are also carried out following a detailed formal plan. Management therefore considers it appropriate to present the costs of these restructuring activities in the same manner. The acquisition of Stiefel Laboratories, Inc. in July 2009 is the only acquisition during the year that meets the criteria set out above. This is the only acquisition during the year where the costs incurred as a direct result of a related restructuring programme has been included in the major restructuring column. The restructuring costs expected to be incurred as a direct result of this acquisition are estimated to be approximately £205 million, of which £71 million was charged in 2009. The restructuring costs incurred as a direct result of the acquisition of Reliant Pharmaceuticals Inc., the only other acquisition since October 2007 that meets the criteria set out above, were all charged and paid in 2008.

The Group's results before the costs of the Operational Excellence programme and acquisition-related restructuring programmes meeting the criteria described above are also presented in a separate column in the income statement and are described as 'Results before major restructuring'. This presentation, which GSK intends to apply consistently to future major restructuring programmes that have a material impact on GSK's operating results and on the manner in which GSK's business is conducted, has been adopted to show clearly the Group's results both before and after the costs of these restructuring programmes. Management believes that this presentation assists shareholders in gaining a clearer understanding of the Group's financial performance and in making projections of future financial performance, as results that include such costs, by virtue of their size and nature, have limited comparative value. This presentation is also consistent with the way management assesses the Group's financial performance.

Only the restructuring costs incurred solely as a direct result of the Operational Excellence programme and the restructuring programmes following the Reliant and Stiefel acquisitions have been reported in the major restructuring column in the income statement. These restructuring costs principally have arisen from impairments to property, plant and equipment and the termination of the employment contracts of staff made redundant as part of the restructuring activities. As set out in Note 7 to the financial statements, 'Major restructuring programme', asset impairments and staff redundancies together accounted for £574 million of the £835 million restructuring column.

The remaining costs of £261 million in 2009 arose from miscellaneous expenditures incurred solely as a direct result of the restructuring programmes, including the termination of leases, accelerated depreciation, site closure costs and consultancy and project management fees. No costs arising from GSK's ongoing operating activities have been reported in the major restructuring column.

GSK Annual Report 2009

[E/O]

U08350.SUB, DocName: 20-F, Doc: 1, Page: 35



### 32

### Financial review 2009

Any restructuring costs that do not arise solely as a direct result of the Operational Excellence programme and restructuring programmes following, and relating to, acquisitions meeting the criteria described above continue to be reported in operating expenses within results before major restructuring. These costs included restructuring costs related to minor acquisitions and £4 million of costs in 2009 (2008 - £20 million) that related to restructuring activity initiated before the commencement of the Operational Excellence programme. None of this restructuring activity had a material impact on GSK's operating results or on the manner in which its business is conducted.

During the anticipated duration of the Operational Excellence programme, GSK does not currently expect to incur any material restructuring costs except those related to that programme and acquisitions meeting the criteria described above. If any further, unanticipated material restructuring costs were to arise during this period, GSK would expect to include them also in the major restructuring column.

GSK's operating profit, profit before taxation, taxation and profit for the year are discussed below in terms of both total results, which include major restructuring costs, and results before major restructuring.

### **Operating profit – total results**

Total results include restructuring costs related to the Operational Excellence programme and the acquisitions of Reliant and Stiefel.

		2009		2008		Growth
	£m	%	£m	%	CER%	£%
Turnover	28,368	100	24,352	100	3	16
Cost of sales Selling, general and	(7,380)	(26.0)	(6,415)	(26.3)	6	15
administration Research and	(9,592)	(33.8)	(7,656)	(31.4)	6	25
development Other operating	(4,106)	(14.4)	(3,681)	(15.2)	1	12
income	1,135	3.9	541	2.2	95	110
Operating profit	8,425	29.7	7,141	29.3	4	18

### Cost of sales

Cost of sales as a percentage of turnover reduced marginally to 26.0% of turnover (2008 – 26.3%), principally reflecting the impact of generic competition to higher margin products in the USA and changes to the product mix, offset by benefits from the restructuring programme and lower restructuring costs of £285 million (2008 – £639 million).

### Selling, general and administration

SG&A costs as a percentage of turnover increased by 2.4 percentage points to 33.8%. This included full year legal charges of  $\pounds$ 591 million (2008 –  $\pounds$ 611 million) and charges related to the major restructuring programme of  $\pounds$ 392 million (2008 –  $\pounds$ 304 million). Excluding legal and restructuring costs, SG&A costs were 30.3% of turnover (2008 – 27.7%). This reflected investment in growth markets, the acquisition of Stiefel, increased pension costs, the donation of H1N1 product to WHO and exchange losses on intercompany transactions (compared with exchange gains last year), partially offset by the benefits of the current restructuring programme.

### **Research and development**

R&D expenditure was 14.4% (2008 – 15.2%) of total turnover, which included £167 million of intangible asset write-offs (2008 – £85 million) partially offset by lower charges relating to the major restructuring programme of £155 million (2008 – £175 million) and a provision release due to reassessment of a receivable balance. Increased investment in vaccines R&D and late stage pharmaceutical R&D were broadly offset by savings from the restructuring programme.

### Other operating income

Other operating income was £1,135 million including gains from asset disposals of £579 million (2008 - £293 million) primarily reflecting the disposal of *Wellbutrin XL* and various assets to Aspen Pharmacare, royalty income of £296 million (2008 - £307 million), a royalty dispute settlement gain of £78 million, and a one-time accounting gain of £296 million on the creation of ViiV Healthcare, partially offset by equity investment impairments of £135 million.

### **Operating profit – total results**

Total operating profit for the year was £8,425 million, an increase of 4% CER and 18% in Sterling terms, compared with 2008. The operating profit margin increased 0.4 percentage points reflecting higher other operating income and broadly flat R&D expenditure, partially offset by increases in cost of sales and SG&A.

### Profit before taxation – total results

Fair value adjustments and hedges

Net finance costs

	2009	2008
Finance income	£m	£m
Interest and other finance income	67	321
Unwinding of discounts on assets	2	1
Fair value adjustments and hedges	1	(9)
	70	313
Finance costs		
Interest costs	(770)	(829)
Unwinding of discounts on liabilities	<b>`(11</b> )	(16)

(2)

(783)

(843)

[E/O]

U08350.SUB, DocName: 20-F, Doc: 1, Page: 36



### Financial review 2009

### Profit on disposal of interest in associate

Profit on disposal of interest in associate was £115 million as 5.7 million shares from the Group's holding in Quest Diagnostics Inc. were sold in the first quarter of 2009.

Share of after tax profits of associates and joint ventures The share of after tax profits of associates of  $\pounds 64$  million (2008 –  $\pounds 48$  million) arises principally from the Group's holding in Quest.

### Profit before taxation – total results

Taking account of net finance costs, the profit on disposal of interest in associates and the share of profits of associates, total profit before taxation was  $\pounds7,891$  million compared with  $\pounds6,659$  million in 2008, a 4% CER increase and a 19% sterling increase.

# Operating profit – results before major restructuring

The results before major restructuring are set out below:

		2009		2008		Growth
	£m	%	£m	%	CER%	£%
Turnover	28,368	100	24,352	100	3	16
Cost of sales	(7,095)	(25.0)	(5,776)	(23.7)	13	23
Selling, general and administration Research and	(9,200)	(32.4)	(7,352)	(30.2)	6	25
development Other operating	(3,951)	(13.9)	(3,506)	(14.4)	2	13
income	1,135	3.9	541	2.2	95	110
Operating profit	9,257	32.6	8,259	33.9	(1)	12

### Cost of sales

Cost of sales increased to 25.0% of turnover (2008 - 23.7%), principally reflecting the impact of generic competition to higher margin products in the USA and changes to the product mix, partly offset by benefits from the restructuring programme. In 2010 cost of sales as a percentage of turnover is expected to be around 26%.

### Selling, general and administration

SG&A costs as a percentage of turnover increased by 2.2 percentage points to 32.4%, including full year legal charges of £591 million. The increase reflected investment in growth markets, the acquisition of Stiefel, increased pension costs, the donation of H1N1 product to WHO and exchange losses on inter-company transactions (compared with exchange gains last year), partially offset by the benefits of the current restructuring programme. In 2010 SG&A costs excluding legal charges are expected to be around 29% of turnover.

### **Research and development**

R&D expenditure was 13.9% (2008 – 14.4%) of total turnover, which included  $\pounds$ 167 million of intangible asset write-offs

 $(2008 - \pounds 85 \text{ million})$  partially offset by a provision release due to reassessment of a receivable balance. Increased investment in vaccines R&D and late-stage pharmaceutical R&D were broadly offset by savings from the restructuring programme. In 2010 R&D costs as a percentage of turnover are expected to remain at around 14%.

### Other operating income

Other operating income was £1,135 million including gains from asset disposals of £579 million (2008 – £293 million) primarily reflecting the disposal of *Wellbutrin XL* and various assets to Aspen Pharmacare, royalty income of £296 million (2008 – £307 million), a royalty dispute settlement gain of £78 million, and a one-time accounting gain of £296 million on the creation of ViiV Healthcare, partially offset by equity investment impairments of £135 million.

In 2009 other operating income and profit on disposal of associates amounted to  $\pounds1,250$  million. An equivalent overall income of around  $\pounds800-900$  million is expected for 2010.

### Operating profit – results before major restructuring

Operating profit before major restructuring for the year was £9,257 million, a 1% CER decline, but up 12% in Sterling terms, compared with 2008. The operating profit margin was 32.6% compared with a 2008 margin of 33.9%. The decline in margin was primarily due to generic competition in the USA which impacted cost of goods and increased investment to support the Group's diversification strategy which impacted SG&A, partly offset by a higher level of other operating income.

As the impact of generic competition reduces and SG&A investment levels stabilise, GSK's operating profit margin in 2010 is currently expected to be broadly similar to 2009 (excluding legal costs and the ViiV Healthcare accounting gain).

Further information on operating profit before major restructuring is provided in Note 6, 'Segment information'.

### Profit before taxation – results before major restructuring

Net finance costs

Finance income	2009 £m	2008 £m
Interest and other income	67	321
Unwinding of discounts on assets	2	1
Fair value adjustments and hedges	1	(9)
	70	313
Finance costs		
Interest costs	(770)	(829)
Unwinding of discounts on liabilities	(8)	(11)
Fair value adjustments and hedges	(2)	2
	(780)	(838)

Profit on disposal of interest in associate

Profit on disposal of interests in associates was £115 million as 5.7 million Quest shares were sold in the first quarter of 2009.

[E/O]

U08350.SUB, DocName: 20-F, Doc: 1, Page: 37

CRC: 10861 EDGAR 2

### 34

### Financial review 2009

Share of after tax profits of associates and joint ventures The share of after tax profits of associates of £64 million (2008 -£48 million) arises principally from the Group's holding in Quest Diagnostics Inc.

Profit before taxation - results before major restructuring Taking account of net finance costs, the profit on disposal of interests in associates and the share of profits of associates, profit before tax before major restructuring was £8,726 million compared with £7,782 million in 2008, a 1% CER decline but 12% increase in sterling terms.

### **Taxation**

2009 £m	2008 £m
UK corporation tax 456	289
Overseas taxation 1,958	1,589
Current taxation 2,414	1,878
Deferred taxation (192)	69
Taxation on total profits2,222	1,947

The charge for taxation on total profits amounted to £2,222 million and represented an effective tax rate of 28.2% (2008 - 29.2%). The charge for taxation on profit before major restructuring charges amounting to £2,443 million represents an effective tax rate of 28.0% (2008 - 28.7%). GSK currently expects a similar effective tax rate in 2010. The Group's balance sheet at 31st December 2009 included a tax payable liability of £1,451 million and a tax recoverable asset of £58 million.

On 19th November 2009 the IRS conceded all asserted tax deficiencies and penalties arising from its reclassification of an intercompany financing arrangement from debt to equity resulting in no additional tax cost to GSK. The IRS claim had previously been estimated at \$864 million for 2001–2003. GSK and the IRS are now in the process of finalising the tax computations for the 2001-2003 tax years. It is anticipated that resolution of the issue in the years 2004 to 2008 will be reflected in a closing agreement. Resolution of the issue had no impact on the Group's results.

GSK continues to believe that it has made adequate provision for the liabilities likely to arise from open assessments. The ultimate liability for such matters may vary from the amounts provided and is dependent upon the outcome of litigation proceedings and negotiations with the relevant tax authorities.

### GSK Annual Report 2009

### Profit for the year

	2009 £m	2008 £m	CER%	Growth £%
Total profit after taxation for the year	5,669	4,712	6	20
Total profit attributable to shareholders Basic earnings per share (pence) Basic earnings per ADS (US\$)	5,531 109.1p \$3.40	4,602 88.6p \$3.28	6	20
Results before major restructuring profit after taxation for the year Results before major restructuring profit attributable to	6,283	5,551	_	13
shareholders	6,145	5,441	-	13
Adjusted earnings per share (pence) Adjusted earnings per ADS (US\$) Weighted average number of	121.2p \$3.78	104.7p \$3.87	2	16
shares (millions) Diluted total earnings per share	5,069	5,195		
(pence)	108.2p	88.1p		
Diluted total earnings per ADS (US\$)	\$3.38	\$3.26		
Diluted weighted average number of shares (millions)	5,108	5,226		

Total results including restructuring costs produced a basic EPS of 109.1p compared with 88.6p in 2008. This was an 8% growth In CER terms and a 23% growth in sterling terms. Excluding major restructuring costs, EPS was 121.2p compared with 104.7p. This was a 2% growth at CER and a 16% increase in sterling terms. The 14 percentage point currency benefit arose from the weakness of Sterling against most major currencies during the year.

### Dividend

The Board has declared a fourth interim dividend of 18 pence per share resulting in a dividend for the year of 61 pence; a four pence increase over the 57 pence per share for 2008. The equivalent interim dividend receivable by ADR holders is 57.3696 cents per ADS based on an exchange rate of £1/\$1.5936. The ex-dividend date was 10th February 2010, with a record date of 12th February 2010 and a payment date of 8th April 2010.

Critical accounting policies The consolidated financial statements are prepared in accordance with IFRS, as adopted for use in the European Union, and also with IFRS as issued by the IASB, following the accounting policies approved by the Board and described in Note 2 to the financial statements, 'Accounting principles and policies'. Management is required to make estimates and assumptions that affect the amounts of assets, liabilities, revenue and expenses reported in the financial statements. Actual amounts and results could differ from those estimates.

[E/O]

U08350.SUB, DocName: 20-F, Doc: 1, Page: 38

CRC: 62871 EDGAR 2

### Financial review 2009

The critical accounting policies adopted relate to the following areas:

- Turnover
- Taxation
- Legal and other disputes
- Property, plant & equipment
- Goodwill
- Other intangible assets
- · Pensions and other post-employment benefits.

Information on the judgements and estimates made in these areas is given in Note 3 to the financial statements, 'Key accounting judgements and estimates'.

In respect of the Turnover accounting policy, the Group's largest business is US pharmaceuticals, and the US market has the most complex arrangements for rebates, discounts and allowances. The following briefly describes the nature of the arrangements in existence in the Group's US pharmaceuticals business.

- GSK has arrangements with certain indirect customers whereby the customer is able to buy products from wholesalers at reduced prices. A chargeback represents the difference between the invoice price to the wholesaler and the indirect customer's contractual discounted price. Accruals for estimating chargebacks are calculated based on the terms of each agreement, historical experience and product growth rates.
- Customer rebates are offered to key managed care and group purchasing organisations (GPO) and other direct and indirect customers. These arrangements require the customer to achieve certain performance targets relating to value of product purchased, formulary status or pre-determined market shares relative to competitors. The accrual for customer rebates is estimated based on the specific terms in each agreement, historical experience and product growth rates.
- The US Medicaid programme is a state-administered programme providing assistance to certain poor and vulnerable patients. In 1990, the Medicaid Drug Rebate Program was established to reduce state and federal expenditure on prescription drugs. GSK participates by providing rebates to states. Accruals for Medicaid rebates are calculated based on the specific terms of individual state agreements using a combination of historical experience, product and population growth, anticipated price increases and the impact of contracting strategies.
- Cash discounts are offered to customers to encourage prompt payment. These are accrued for at the time of invoicing and adjusted subsequently to reflect actual experience.
- Where there is historical experience of customer returns, GSK records an accrual for estimated sales returns by applying historical experience of customer returns to the amounts invoiced, together with market related information such as stock levels at wholesalers, anticipated price increases and competitor activity.

A reconciliation of gross turnover to net turnover for the US pharmaceuticals business is as follows:

	£m	2009 %	£m	2008 %	£m	2007 %
Gross turnover	12,504	100	11,602	100	11,826	100
Chargebacks Managed care, Medicare Part D and GPO	(1,193)	10	(892)	8	(917)	8
rebates	(917)	7	(764)	6	(727)	6
US government and	(000)	_	(	-	(404)	4
state programmes	(663)	5	(554)	5	(481)	4
Cash discounts	(219)	2	(207)	2	(208)	2
Customer returns	(179)	1	(126)	1	(131)	1
Prior year adjustments	30	-	38	_	73	_
Other items	(183)	2	(203)	1	(162)	1
Total deductions	(3,324)	27	(2,708)	23	(2,553)	22
Net turnover	9,180	73	8,894	77	9,273	78

Sterling values have increased by approximately 16% compared with 2008 as a result of average exchange rate movements.

Chargebacks have increased in 2009 as a result of higher direct chargebacks on *Relenza* sales. Managed care, Medicare Part D and GPO rebates increased slightly as a result of higher contracting discounts arising from competitive pressures in the market place.

The total accruals for rebates, discounts, allowances and returns in the US pharmaceuticals business were as follows:

	At 31st December 2009 £m	At 31st December 2008 £m
Chargebacks	46	50
Managed care, Medicare Part D		
and GPO rebates	429	474
US government and state programmes	354	345
Cash discounts	20	25
Customer returns	205	259
Other	27	50
Total	1,081	1,203

Sterling values have decreased largely as a result of year-end exchange rate movements; in dollar terms, the 2009 provision is largely unchanged from 2008.

A monthly process is operated to monitor inventory levels at wholesalers for any abnormal movements. This process uses gross sales volumes, prescription volumes based on third party data sources and information received from key wholesalers. The aim of this is to maintain inventories at a consistent level from year to year based on the pattern of consumption.

On this basis, US pharmaceutical inventory levels at wholesalers and in other distribution channels at 31st December 2009 were estimated to amount to approximately one month of turnover. This calculation uses third party information, the accuracy of which cannot be totally verified, but is believed to be sufficiently reliable for this purpose.

GSK Annual Report 2009

[E/O]

36

## **Financial position and resources**

### **Financial position**

	2009 £m	2008 £m
Assets		
Non-current assets		
Property, plant and equipment	9,374	9,678
Goodwill	3,361	2,101
Other intangible assets	8,183	5,869
Investments in associates and joint ventures	895	552
Other investments	454	478
Deferred tax assets	2,374	2,760
Derivative financial instruments	68	107
Other non-current assets	583	579
Total non-current assets	25,292	22,124
Current assets		
Inventories	4,064	4,056
Current tax recoverable	58	76
Trade and other receivables	6,492	6,265
Derivative financial instruments	129	856
Liquid investments	268	391
Cash and cash equivalents	6,545	5,623
Assets held for sale	14	2
Total current assets	17,570	17,269
Total assets	42,862	39,393
Liabilities		
Current liabilities		
Short-term borrowings	(1,471)	(956)
Trade and other payables	(6,772)	(6,075)
Derivative financial instruments	(168)	(752)
Current tax payable	(1,451)	(780)
Short-term provisions	(2,256)	(1,454)
Total current liabilities	(12,118)	(10,017)
Non-current liabilities		
Long-term borrowings	(14,786)	(15,231)
Deferred tax liabilities	(645)	(714)
Pensions and other post-employment benefits	(2,981)	· · · /
Other provisions	(985)	• • •
Derivative financial instruments	-	(2)
Other non-current liabilities	(605)	(427)
Total non-current liabilities		(21,058)
Total liabilities	(32,120)	(31,075)
Net assets	10,742	8,318
Equity		
Share capital	1,416	1,415
Share premium account	1,368	1,326
Retained earnings	6,321	4,622
Other reserves	900	568
Shareholders' equity	10,005	7,931
Minority interests	737	387
Total equity	10,742	8,318

GSK Annual Report 2009

### Property, plant and equipment

GSK's business is science-based, technology-intensive and highly regulated by governmental authorities. The Group allocates significant financial resources to the renewal and maintenance of its property, plant and equipment to minimise risks of interruption of production and to achieve compliance with regulatory standards. A number of its processes use chemicals and hazardous materials.

The total cost of the Group's property, plant and equipment at 31st December 2009 was £18,757 million, with a net book value of £9,374 million. Of this, land and buildings represented £3,762 million, plant and equipment £3,433 million and assets in construction £2,179 million. In 2009, GSK invested £1,423 million in new and renewal property, plant and equipment. This is mainly related to a large number of projects for the renewal, improvement and expansion of facilities at various worldwide sites. Property is mainly held freehold. New investment is financed from Group liquid resources. At 31st December 2009, GSK had capital contractual commitments for future expenditure of £416 million and operating lease commitments of £337 million. GSK believes that its facilities are adequate for its current needs.

The Group observes stringent procedures and uses specialist skills to manage environmental risks from these activities. Environmental issues, sometimes dating from operations now modified or discontinued, are reported under 'Responsibility and the environment' (page 24) and in Note 44 to the financial statements, 'Legal proceedings'.

### Goodwill

Goodwill has increased during the year from £2,101 million at 31st December 2008 to £3,361 million. The increase primarily reflects the goodwill arising on the acquisition of Stiefel Laboratories, Inc. of £885 million, the Pfizer HIV business of £255 million and certain businesses from UCB S.A. of £87 million.

#### Other intangible assets

Other intangible assets include the cost of intangibles acquired from third parties and computer software. The net book value of other intangible assets as at 31st December 2009 was £8,183 million (2008 – £5,869 million). The increase in 2009 reflects additions of £3,167 million partly offset by currency movements and the amortisation and impairment of existing intangibles. The largest element of the additions is £1,513 million relating to the acquisition of Stiefel Laboratories, Inc. reflecting the brands acquired together with the Stiefel trade name. In addition, £595 million relates to the fair value of the Pfizer HIV intellectual property acquired following the creation of the ViiV Healthcare business during the year and a further £445 million arises from the acquisition of certain businesses from UCB S.A.

[E/O]

U08350.SUB, DocName: 20-F, Doc: 1, Page: 40



### Financial position and resources

### Investments

GSK held investments, including associates and joint ventures, with a carrying value at 31st December 2009 of £1,349 million (2008 – £1,030 million). The market value at 31st December 2009 was £2,225 million (2008 – £1,883 million). The largest of these investments are in two associates: Quest Diagnostics Inc., which had a book value at 31st December 2009 of £410 million (2008 – £463 million) and Aspen Pharmacare Holdings Limited, acquired this year, which had a book value at 31st December 2009 of £372 million. The investments include equity stakes in companies where the Group has research collaborations, which provide access to biotechnology developments of potential interest and interests in companies that arise from business divestments.

### Derivative financial instruments: assets

GSK had both non-current and current derivative financial instruments held at fair value of  $\pounds$ 197 million (2008 –  $\pounds$ 963 million). The decrease primarily reflects lower currency volatility in Euro, US dollar and Yen market rates.

#### Inventories

Inventory of £4,064 million has increased by £8 million during the year. The increase arises from H1N1 vaccine and *Synflorix* stockbuilds following regulatory approval in key markets; the acquisition of Stiefel Laboratories, Inc.; strategic stock building to support growth in Emerging Markets and Japan, offset by a weakening of overseas currencies and improvements following implementation of the working capital reduction programme.

### Trade and other receivables

Trade and other receivables of  $\pounds$ 6,492 million have increased from 2008 reflecting the relatively high vaccine sales of H1N1 in the last quarter together with the Stiefel acquisition, partly offset by the impact of a weakening of overseas currencies on the translation of foreign currency receivables, the sale of long outstanding debt in certain European markets and Taiwan and reductions in overdue receivables in certain European and Asian markets.

### **Derivative financial instruments: liabilities**

GSK held current derivative financial instruments held at fair value of  $\pounds$ 168 million (2008 –  $\pounds$ 752 million current and  $\pounds$ 2 million non-current) relating primarily to hedging exchange on translation of currency assets on consolidation. The decrease again reflects lower currency volatility on the Euro, US dollar and Yen.

### Trade and other payables

Trade and other payables amounting to £6,772 million have increased from 2008 primarily reflecting working capital improvement initiatives to extend supplier terms towards the Group's 60 day term objective and the acquisition of Stiefel Laboratories Inc., partly offset by a weakening of year-end foreign exchange rates.

### Provisions

The Group carried deferred tax provisions and other short-term and non-current provisions of £3,886 million at 31st December 2009 (2008 - £3,813 million) in respect of estimated future liabilities, of which £2,020 million related to legal and other disputes. Provision has been made for legal and other disputes, indemnified disposal liabilities and the costs of restructuring programmes to the extent that at the balance sheet date an actual or constructive obligation existed and could be reasonably estimated.

### Pensions and other post-employment benefits

The Group accounts for pension and other post-employment arrangements in accordance with IAS 19. The deficits, net of surpluses before allowing for deferred taxation were £1,745 million (2008 - £1,697 million) on pension arrangements and £1,213 million (2008 - £1,303 million) on unfunded post-employment liabilities. The pension liabilities increased following a weakening of long term interest rates, including a reduction in the rate used to discount UK pension liabilities from 6.20% to 5.70% and an increase in the estimated long term inflation rate in the UK, partly offset by a positive impact of exchange movements and higher asset values.

### Net debt

	2009 £m	2008 £m
Cash, cash equivalents and liquid investments	6,813	6,014
Borrowings – repayable within one year	(1,471)	(956)
Borrowings – repayable after one year	(14,786)	(15,231)
Net debt	(9,444)	(10,173)

Net debt decreased by £729 million primarily from a weakening of the foreign currencies in which Group debt is denominated.

#### **Total equity**

A summary of the movements in equity is set out below.

	2009 £m	2008 £m
Total equity at beginning of year	8,318	9,910
Total comprehensive income for the year	4,996	4,829
Dividends to shareholders	(3,003)	(2,929)
Ordinary Shares issued	43	62
Ordinary Shares purchased and cancelled	-	(3,706)
Changes in minority shareholdings	338	—
Put option over minority interest	(2)	—
Consideration received for shares transferred by		
ESOP Trusts	13	10
Ordinary Shares acquired by ESOP Trusts	(57)	(19)
Share-based incentive plans	171	241
Tax on share-based incentive plans	14	(1)
Distributions to minority interests	(89)	(79)
Total equity at end of year	10,742	8,318

At 31st December 2009, total equity had increased from  $\pounds 8,318$  million at 31st December 2008 to  $\pounds 10,742$  million. The increase arises principally from retained profit for the year partly offset by actuarial losses on defined benefit pension plans.

GSK Annual Report 2009

[E/O]

U08350.SUB, DocName: 20-F, Doc: 1, Page: 41



### 38

### Financial position and resources

### Share purchases

In 2009, the Employee Share Ownership Plan (ESOP) Trusts acquired £57 million of shares in GSK plc (2008 – £19 million). Shares are held by the Trusts to satisfy future exercises of options and awards under the Group share option and award schemes. A proportion of the shares held by the Trusts are in respect of awards where the rules of the scheme require GSK to satisfy exercises through market purchases rather than the issue of new shares. The shares held by the Trusts are matched to options and awards granted.

At 31st December 2009, the ESOP Trusts held 118 million (2008 – 129 million) GSK shares against the future exercise of share options and share awards. The carrying value of £1,138 million (2008 – £1,445 million) has been deducted from other reserves. The market value of these shares was £1,554 million (2008 – £1,657 million).

GSK did not repurchase any shares for cancellation in 2009 (2008 – £3,706 million) or any shares to be held as Treasury shares (2008 – £nil). In order to ensure that GSK has sufficient flexibility to deliver its strategic priorities the company does not expect to make any significant repurchases under the existing share buy-back programme during 2010. The exact amount and timing of future purchases, and the extent to which repurchased shares will be held as Treasury shares rather than being cancelled, will be determined by the company and is dependent on market conditions and other factors. At 31st December 2009, GSK held 474.2 million shares as Treasury shares (2008 – 474.2 million shares), at a cost of £6,286 million (2008 – £6,286 million), which has been deducted from retained earnings.

There have been no purchases since 31st December 2009 under the existing programme.

### **Commitments and contingent liabilities**

Financial commitments are summarised in Note 39 to the financial statements, 'Commitments'. Other contingent liabilities and obligations in respect of short and long-term debt are set out in Note 31 to the financial statements, 'Contingent liabilities' and Note 32 to the financial statements, 'Net debt'.

Amounts provided for pensions and post-retirement benefits are set out in Note 28 to the financial statements, 'Pensions and other postemployment benefits'. Amounts provided for restructuring programmes and legal, environmental and other disputes are set out in Note 29 to the financial statements, 'Other provisions'.

GSK Annual Report 2009

## Contractual obligations and commitments

The following table sets out the Group's contractual obligations and commitments at 31st December 2009 as they fall due for payment.

	Total £m	Under 1 yr £m	1-3 yrs £m	3-5 yrs £m	5 yrs+ £m
Loans	16,127	1,431	2,647	2,538	9,511
Interest on loans	10,733	757	1,507	1,130	7,339
Finance lease obligations	130	40	56	19	15
Finance lease charges	16	4	8	3	1
Operating lease					
commitments	337	111	122	35	69
Intangible assets	12,280	694	1,189	2,022	8,375
Property, plant &					
equipment	416	300	74	42	_
Investments	86	37	12	37	_
Purchase commitments	82	60	21	1	_
Pensions	1,460	365	730	365	_
Other commitments	52	8	17	22	5
Total	41,719	3,807	6,383	6,214	25,315

Commitments in respect of loans and future interest payable on loans are disclosed before taking into account the effect of derivatives. The Group has entered into a number of research collaborations to develop new compounds with other pharmaceutical companies. The terms of these arrangements can include upfront fees, equity investments, loans and commitments to fund specified levels of research. In addition, the Group will often agree to make further payments if future 'milestones' are achieved. As some of these agreements relate to compounds in the early stages of development, milestone payments will continue for a number of years if the compounds move successfully through the development process. Generally the closer the product is to marketing approval the greater the possibility of success. The payments shown above within intangible assets represent the maximum that would be paid if all milestones are achieved.

A number of new commitments were made in 2009 under licensing and other agreements, including arrangements with Chroma Therapeutics Limited, Concert Pharmaceuticals, Inc., Idenix Pharmaceuticals, Inc. Prosensa B.V. and Seattle Genetics, Inc.

In 2009, GSK reached an agreement with the trustees of the UK pension schemes to make additional contributions over a five year period, to eliminate the pension deficit identified at the 31st December 2008 actuarial funding valuation. The table above shows this commitment but excludes the normal ongoing annual funding requirement of approximately £150 million. For further information on pension obligations, see Note 28 to the financial statements, 'Pensions and other post-employment benefits'.

[E/O]

U08350.SUB, DocName: 20-F, Doc: 1, Page: 42

CRC: 39792 EDGAR 2

### Financial position and resources

### **Contingent liabilities**

The following table sets out contingent liabilities, comprising discounted bills, performance guarantees, letters of credit and other items arising in the normal course of business, and when they are expected to expire.

	Total £m	Under 1 yr £m	1-3 yrs £m	3-5 yrs £m	5 yrs+ £m
Guarantees	110	72	28	-	10
Other contingent liabilities	40	5	12	2	21
Total	150	77	40	2	31

In the normal course of business, GSK has provided various indemnification guarantees in respect of business disposals in which legal and other disputes have subsequently arisen. A provision is made where an outflow of resources is considered probable and a reasonable estimate can be made of the likely outcome of the dispute and this is included in Note 29 to the financial statements, 'Other provisions'.

It is the Group's policy to provide for the settlement costs of asserted claims and environmental disputes when an outflow of resources is considered probable and a reasonable estimate may be made. Prior to this point no liability is recorded. Legal and environmental costs are discussed in 'Risk factors' on pages 43 to 47 and Note 44 to the financial statements, 'Legal proceedings'. GSK continues to believe that it has made adequate provision for the liabilities likely to arise from open taxation assessments. The ultimate liability for such matters may vary significantly from amounts provided and is dependent upon the outcome of litigation proceedings and negotiations with the relevant tax authorities. This is discussed further in Note 14 to the financial statements, 'Taxation'.

#### Cash flow

A summary of the consolidated cash flow is set out below.

	2009 £m	2008 £m
Net cash inflow from operating activities	7,841	7,205
Net cash outflow from investing activities	(4,013)	(1,149)
Net cash outflow from financing activities	(2,774)	(4,908)
Increase in cash and bank overdrafts	1,054	1,148
Exchange adjustments	(158)	1,103
Cash and bank overdrafts at beginning of year	5,472	3,221
Cash and bank overdrafts at end of year	6,368	5,472

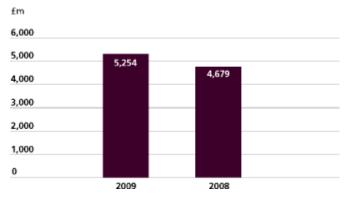
Cash and bank overdrafts at end of year

comprise:		
Cash and cash equivalents	6,545	5,623
Overdrafts	(177)	(151)
	6.368	5 472

The net cash inflow from operating activities after taxation paid was £7,841 million, an increase of £636 million over 2008 reflecting higher profit before tax, excluding the impact of the significant increase in non-cash charges made in the year, primarily from the major restructuring programmes.

The net cash outflow from investing activities was £4,013 million, an increase of £2,864 million which primarily reflected a significant increase in the cost of business purchases during 2009, including Stiefel Laboratories, Inc. for £1,993 million net of cash acquired of £74 million, certain businesses from UCB S.A. for £472 million net of cash acquired of £5 million, and AZ Tika for £146 million. In 2008, the comparable acquisitions comprised Sirtris Pharmaceuticals for £324 million net of cash acquired of £52 million, and the Egyptian business of BMS for £130 million net of deferred consideration of £10 million. In addition sales of liquid investments realised cash of £905 million in 2008.

#### Free cash flow



Free cash flow is the amount of cash generated by the business after meeting its obligations for interest, tax and dividends paid to minority interests, and after capital expenditure on non-current tangible and intangible assets. For 2009 free cash flow was £5,254 million, an increase of 12% over 2008. This principally reflected the higher operating profit before non-cash charges (primarily from the major restructuring programmes) and lower expenditure on intangible assets. This was partly offset by higher levels of net interest paid as a result of the debt issuance during the year of €1.6 billion under the EMTN programme and reduced interest income on deposits.

Free cash flow is used by GSK's management for planning and reporting purposes and in discussions with and presentations to investment analysts and rating agencies. GSK's free cash flow measure is not defined in IFRS. This measure may not be directly comparable with similarly described measures used by other companies. A reconciliation of net cash inflow from operating activities, which is the closest equivalent IFRS measure, to free cash flow is shown below.

### **Reconciliation of free cash flow**

	2009	2008
	£m	£m
Net cash inflow from operating activities	7,841	7,205
Purchase of property, plant and equipment	(1,418)	(1,437)
Purchase of non-current intangible assets	(455)	(632)
Disposal of property, plant and equipment	48	20
Interest paid	(780)	(730)
Interest received	90	320
Dividends received from joint ventures and		
associated undertaking	17	12
Dividends paid to minority interests	(89)	(79)
Free cash flow	5,254	4,679

[E/O]

U08350.SUB, DocName: 20-F, Doc: 1, Page: 43



#### 40

### Financial position and resources

### Movements in net debt

	2009 £m	2008 £m
Net debt at beginning of year	(10,173)	(6,039)
Increase in cash and bank overdrafts	1,054	1,148
Cash inflow from liquid investments	(87)	(905)
Net increase in long-term loans	(1,358)	(5,523)
Net repayment of short-term loans	102	3,059
Debt of subsidiary undertakings acquired	(9)	_
Exchange movements	1,041	(1,918)
Other movements	(14)	5
Net debt at end of year	(9,444)	(10,173)

### Investment appraisal

GSK has a formal process for assessing potential investment proposals in order to ensure decisions are aligned with the Group's overall strategy. This process includes an analysis of the impact of the project on earnings, its return on invested capital and an assessment of the return based on discounted cash flows. The discount rate used to perform financial analysis is decided internally, to allow determination of the extent to which investments cover the Group's cost of capital. For specific investments the discount rate may be adjusted to take into account country or other risk weightings.

### Capital expenditure and financial investment

Cash payments for tangible and intangible fixed assets amounted to  $\pounds1,873$  million (2008 –  $\pounds2,069$  million; 2007 –  $\pounds2,143$  million). Disposals realised  $\pounds404$  million (2008 –  $\pounds191$  million; 2007 –  $\pounds44$  million). Cash payments to acquire equity investments of  $\pounds154$  million (2008 –  $\pounds87$  million; 2007 –  $\pounds186$  million) were made in the year and sales of equity investments realised  $\pounds59$  million (2008 –  $\pounds42$  million; 2007 –  $\pounds45$  million).

### Future cash flow

The Group expects that future operating cash flow will be sufficient to fund its operating and debt service costs, to satisfy normal levels of capital expenditure, to meet obligations under existing licensing agreements, to meet the expenditure arising from the major restructuring programmes (the precise timing of which is uncertain) outlined in Note 7 to the financial statements, 'Major restructuring programmes' and to meet other routine outflows including tax and dividends, subject to the 'Risk factors' discussed on pages 43 to 47. GSK may from time to time have additional demands for finance, such as for acquisitions. It has access to other sources of liquidity from short and long-term capital markets and banks and other financial institutions, in addition to the cash flow from operations, for such needs.

### **Payment policies**

Group companies are responsible for monitoring and managing their working capital. The terms of sales collections and supplier payments reflect local commercial practice.

In the UK, the company and each of its UK subsidiaries have policies to ensure that suppliers are paid on time. In particular, the UK companies seek:

- to settle terms of payment with suppliers when agreeing the terms of the transaction
- to ensure that suppliers are made aware of the agreed terms of payment
- · to abide by the terms of payment.

The policy permits arrangements for accelerated payment to small suppliers.

### **Payment performance**

At 31st December 2009, the average number of days' payable outstanding represented by trade payables of the parent company was nil (2008 – nil) and in respect of the company and its UK subsidiaries in aggregate was 44 days (2008 – 20 days).

### **Treasury policies**

GSK reports in Sterling and pays dividends out of Sterling profits. The role of Corporate Treasury is to manage and monitor our external and internal funding requirements and financial risks in support of our strategic objectives. Treasury activities are governed by policies and procedures approved by the Board of Directors, most recently on 1st October 2009.

A Treasury Management Group ("TMG") chaired by our Chief Financial Officer, meets on a monthly basis to review treasury activities. Its members receive management information relating to treasury activities.

### **Capital management**

GSK operates on a global basis, primarily through subsidiary companies established in the markets in which we trade. With significant levels of patent or trademark protection, our products compete largely on product efficacy or differentiation rather than on price. Selling margins are sufficient to cover normal operating costs and our operating subsidiaries are generally cash generative.

Operating cash flow is used to fund investment in research and development of new products. It is also used to make the routine outflows of capital expenditure, tax, dividends, repayment of maturing debt and, to the extent determined by the Board, share repurchases.

Our policy is to borrow centrally using a variety of capital market issues and borrowing facilities to meet anticipated funding requirements.

These borrowings, together with cash generated from operations, are on-lent, contributed as equity to certain subsidiaries or used to pay dividends and make acquisitions. GSK did not make any share repurchases in 2009.

[E/O]

U08350.SUB, DocName: 20-F, Doc: 1, Page: 44



Phone

### Financial position and resources

#### Liquidity

As at 31st December 2009, our cash and liquid investments were held as follows:

	2009 £m	2008 £m
Bank balances and deposits	5,206	3,778
US Treasury and Treasury repo		
only money market funds	1,305	1,852
Corporate debt instruments	10	75
Government securities	292	309
	6,813	6,014

 $\pounds$ 4.9 billion of this amount is managed centrally and available within three months. We had net debt at 31st December 2009 of £9.4 billion. The table below summarises cash and gross debt after the effects of hedging.

	2009 £m	2008 £m
Cash and liquid investments	6,813	6,014
Gross debt – fixed	(13,706)	(13,814)
- floating	(2,550)	(2,373)
<ul> <li>non-interest bearing</li> </ul>	(1)	-
Net debt	(9,444)	(10,173)

At 31st December 2009, we had centrally available cash reserves of £4.9 billion and committed undrawn bank facilities of \$3.9 billion. As at that date we had short-term debt and bank overdrafts and loans repayable within one year of £1.5 billion.

We manage our net borrowing requirements through a portfolio of long-term borrowings, including bonds, together with short-term finance under a \$10 billion commercial paper programme. The commercial paper programme is backed by \$3.9 billion of committed facilities. The facilities were last renewed in October 2009. We consider this level of committed facilities to be adequate given our current cash holdings. For further information on these facilities, see Note 32 to the financial statements, 'Net debt'. We also benefit from strong positive cash flow from operating units.

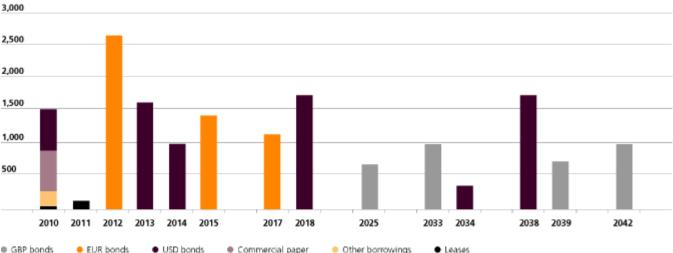
We have a European Medium Term Note programme of £15 billion. At 31st December 2009, we had £8.5 billion of notes in issue under this programme. We also have a US shelf registration statement. At 31st December 2009, we had \$11 billion (£6.9 billion) of notes in issue under this programme. The TMG monitors the cash flow forecast on a monthly basis.

The long-term borrowings mature at dates between 2012 and 2042. Our long-term debt ratings have remained stable since February 2008. Currently we are rated A+ stable outlook by Standard and Poor's and A1 stable outlook by Moody's. Our short-term debt ratings are A-1 and P-1 with Standard and Poor's and Moody's respectively.

The maturity profile of gross debt is shown in the table below:

### Maturity profile of gross debt

£m equivalent 3,000



GSK Annual Report 2009

[E/O]

U08350.SUB, DocName: 20-F, Doc: 1, Page: 45



### 42

### Financial position and resources

### **Treasury operations**

The objective of treasury activity is to manage the post-tax net cost or income of financial operations to the benefit of earnings. Corporate Treasury does not operate as a profit centre. We use a variety of financial instruments to finance our operations and derivative financial instruments to manage market risks from these operations. These derivatives, principally comprising forward foreign currency contracts, interest rate and currency swaps, are used to swap borrowings and liquid assets into our required currencies and to manage exposure to funding risks from changes in foreign exchange and interest rates.

We do not hold or issue derivatives for speculative purposes. Our treasury policies specifically prohibit such activity. All transactions in financial instruments are undertaken to manage the risks arising from underlying business activities, not for speculation.

### Foreign exchange management

Foreign currency transaction exposures arising on internal and external trade flows are not hedged. The exposure of overseas operating subsidiaries to transaction risk is minimised by matching local currency income with local currency costs.

For this purpose, our internal trading transactions are matched centrally and we manage intercompany payment terms to reduce foreign currency risk. Exceptional foreign currency cash flows are hedged selectively under the management of Corporate Treasury.

We manage the short-term cash surpluses or borrowing requirements of subsidiary companies centrally using forward contracts to hedge future repayments back into the originating currency.

We seek to denominate borrowings in the currencies of our principal assets and cash flows. These are primarily denominated in US dollars, Euros and Sterling. Certain borrowings are swapped into other currencies as required.

Borrowings denominated in, or swapped into, foreign currencies that match investments in our overseas assets may be treated as a hedge against the relevant assets. Forward contracts are also used in major currencies to reduce our exposure to our investment in overseas Group assets (see 'Net Investment Hedges' section of Note 41 for further details). The TMG reviews the ratio of borrowings to assets for major currencies.

### Interest rate risk management

The policy on interest rate risk management limits the amount of floating interest payments to a prescribed percentage of trading profit.

GSK Annual Report 2009

We use an interest rate swap to re-denominate one of our external borrowings into the interest rate coupon required by GSK. The duration of this swap matches the duration of the principal instrument. Interest rate derivative instruments are accounted for as fair value or cash flow hedges of the relevant assets or liabilities.

### Counterparty risk management

Our policy on counterparty risk management is to work with a select group of relationship banks. Global counterparty limits are assigned to each of GSK's banking and investment counterparties based on long-term credit ratings from Moody's and Standard and Poor's. Corporate Treasury's usage of these limits is monitored daily by a Corporate Compliance Officer (CCO) who operates independently of Corporate Treasury. Any breach of these limits is reported to the CFO immediately. The CCO also monitors the credit rating of these counterparties and, when changes in ratings occur, notifies Corporate Treasury so that changes can be made to investment levels or authority limits as appropriate. A full counterparty analysis is presented to the TMG annually for approval.

### **Financial assets and liabilities**

An analysis of net debt is given in Note 32 to the financial statements, 'Net debt'. An analysis of financial assets and liabilities at carrying value and fair value is given in Note 41 to the financial statements, 'Financial instruments and related disclosures'.

We continue to benefit from strong positive cash flow from operating activities. Our net debt has decreased in the year to 31st December 2009, despite GSK's acquisition activities in the period which totalled approximately £2.8 billion. For further information on these activities, see Note 38 to the financial statements, 'Acquisitions and Disposals'.

The financial assets and liabilities at 31st December 2009 are representative of our treasury policies and strategies applied since July 2007. In 2009 GSK raised approximately £1.4 billion (2008 – £6.3 billion) in the Capital Markets. We did not make any share repurchases in 2009.

[E/O]

U08350.SUB, DocName: 20-F, Doc: 1, Page: 46



## **Risk factors**

There are risks and uncertainties relevant to the Group's business, financial condition and results of operations that may affect the Group's performance and ability to achieve its objectives. The factors below are among those that the Group thinks, based on the CET's most recent annual workshop to identify the most significant risks facing the Group, could cause its actual results to differ materially from expected and historical results. There are other risks and uncertainties not currently known to the Group or which are deemed immaterial.

For each of the risks described below, the Group has implemented a system of internal control that involves policies and procedures, communication and training programmes, supervision and monitoring and processes for escalating issues to the appropriate level of senior management. Such a system helps facilitate the Group's ability to respond appropriately to risks and to achieve Group objectives and helps ensure compliance with applicable laws, regulations and internal policies. It is not possible, however, for the Group to implement controls to respond to all the risks that it may face, and there can be no assurance that the steps the Group has taken to address certain risks will manage these risks effectively or at all.

The Group's management of these risks is further discussed on page 66 'Corporate Governance'.

The major risks that might affect GSK's business are:

### Risk that R&D will not deliver commercially successful new products

Continued development of commercially viable new products as well as the development of additional uses for existing products is critical to the Group's ability to replace sales of older products that decline upon expiration of exclusive rights, and to increase overall sales Developing new products is a costly, lengthy and uncertain process.

A new product candidate can fail at any stage of the process, and one or more late stage product candidates could fail to receive regulatory approval.

New product candidates may appear promising in development but, after significant investment, fail to reach the market or have only limited commercial success. This, for example, could be as a result of efficacy or safety concerns, an inability to obtain necessary regulatory approvals, difficulty manufacturing or excessive manufacturing costs, erosion of patent terms as a result of a lengthy development period, infringement of patents or other intellectual property rights of others or an inability to differentiate the product adequately from those with which it competes. Furthermore, health authorities such as the US FDA, the European Medicines Agency and the Japan Pharmaceuticals and Medicines Device Agency have increased their focus on safety when assessing the benefit/risk balance of drugs, which has made it more difficult for pharmaceutical products to gain regulatory approval.

There is also increasing pressure on healthcare budgets as the average age of the population in developed markets increases and the absolute population in developing markets grows. Payers have therefore increasingly demanded greater incremental benefit from drugs before agreeing to reimburse suppliers at prices suppliers consider appropriate. A failure to develop commercially successful products or develop additional uses for existing products for any of these reasons could materially and adversely affect the Group's financial results.

### Patent infringement litigation

The Group's patents, in common with all patents, can be challenged at any time. Efforts by generic manufacturers may involve challenges to the validity or enforceability of a patent or assertions that their generic product does not infringe the Group's patents. If GSK is not successful in defending an attack on its patents and maintaining exclusive rights to market one or more of its major products, particularly in the USA where the Group has its highest turnover and margins, the Group's financial results may be materially and adversely affected. See Note 44 to the financial statements, 'Legal proceedings', for a discussion of patent-related proceedings in which the Group is involved and page 12 for a description of the resolutions of prior proceedings which affect the dates on which generic versions of the Group's products may be introduced.

Generic drug manufacturers are seeking to market generic versions of many of the Group's most important products, prior to the expiration of the Group's patents, and have exhibited a readiness to do so for other products in the future. The US launch of generic products competing with *Lamictal*, *Imitrex*, *Paxil CR*, *Requip*, Wellbutrin XL and Valtrex had a significant impact on the Group's overall turnover and earnings for 2009.

### Potential changes in intellectual property laws and regulations

Proposals to change existing patent and data exclusivity laws and regulations in major markets in which the Group sells its products are a continuing feature of the political process in those countries. These include proposals that could have the effect of making prosecution of patents for new products more difficult and time-consuming or adversely affect the exclusivity period for the Group's products, including biological products. Should such proposals be enacted they may materially and adversely affect the Group's financial results.

### Weakness of intellectual property protection in certain countries

In some of the countries in which the Group operates, patent protection may be significantly weaker than in the USA or the European Union. Some developing countries have reduced, or threatened to reduce, effective patent protection for pharmaceutical products generally, or in particular therapeutic areas, to facilitate early competition within their markets from generic manufacturers. Any loss of patent protection, including reducing the scope of patent rights or compulsory licensing, could materially and adversely affect the Group's financial results in those national markets but is not expected to be material to the Group overall. Absence of adequate patent protection could limit the opportunity to look to such markets for future sales growth.

## Risk of substantial adverse outcome of litigation and

government investigations See Note 44 to the financial statements, 'Legal proceedings', for a discussion of proceedings and governmental investigations involving matters which if proven could give rise to civil and/or criminal liabilities - in which the Group is currently involved. Unfavourable resolution of these and similar future proceedings or investigations may have a material adverse effect on the Group's financial condition and results of operations. The Group has made material provisions in 2009 and prior years related to legal proceedings and investigations which reduced its earnings.

[E/O]

U08350.SUB, DocName: 20-F, Doc: 1, Page: 47



### 44

### **Risk factors**

The Group may also make additional significant provisions related to legal proceedings and investigations in the future, which would reduce its earnings. In many cases the practice of the plaintiff bar is to claim damages in amounts that bear no relationship to the underlying harm. Accordingly it may be potentially misleading for the Group to quantify, based on the amount of damages claimed, its potential exposure to claims, proceedings and investigations of the type described in Note 44 to the financial statements, 'Legal proceedings'.

Recent insurance loss experience, including pharmaceutical product liability exposures, has increased the cost of, and narrowed the coverage afforded by, insurance for pharmaceutical companies generally, including the Group.

In order to contain insurance costs in recent years the Group has continued to adjust its coverage profile, accepting a greater degree of un-insured exposure. In addition, where claims are made under insurance policies, insurers may reserve the right to deny coverage on various grounds. If denial of coverage is ultimately upheld on these claims, this could result in additional charges that may materially and adversely affect the Group's financial results.

### Product liability litigation

Pre-clinical and clinical trials are conducted during the development of potential products to determine the safety and efficacy of products for use by humans following approval by regulatory bodies. Notwithstanding these efforts, when drugs and vaccines are introduced into the marketplace, unanticipated side effects may become evident.

In other instances third parties may perform analyses of published clinical trial results which, although not necessarily accurate or meaningful, may raise questions regarding the safety of pharmaceutical products which may be publicised by the media and may result in product liability claims. The Group is currently a defendant in a number of product liability lawsuits, including class actions, that involve substantial claims for damages related to the Group's pharmaceutical products. Litigation, particularly in the USA, is inherently unpredictable and excessive verdicts that are not justified by the evidence can occur. Class actions that sweep together all persons who were prescribed the Group's products can inflate the potential liability by the force of numbers. Claims for pain and suffering and punitive damages are frequently asserted in product liability actions and, if allowed, can represent potentially open ended exposure and thus could materially and adversely affect the Group's financial results.

### Anti-trust litigation

In the USA it has become increasingly common for patent infringement actions to prompt claims that anti-trust laws have been violated during the initial prosecution of the patent or during litigation involving the defence of that patent. Such claims by direct and indirect purchasers and other payers are typically filed as class actions. The relief sought may include treble damages and restitution claims. Damages in adverse anti-trust verdicts are subject to automatic trebling in the USA. Similarly, anti-trust claims may be brought following settlement of patent litigation, alleging that such settlements are anti-competitive and in violation of anti-trust laws. A successful anti-trust claim against the Group could materially and adversely affect the Group's financial results.

### Sales, marketing and regulation

The Group operates globally in complex legal and regulatory environments that often vary among jurisdictions. The failure to comply with applicable laws, rules and regulations in these jurisdictions may result in civil and criminal legal proceedings. As those rules and regulations change or as governmental interpretation of those rules and regulations evolve, prior conduct may be called into question.

In the USA, for example, the Group is responding to federal and state governmental investigations into pricing, marketing and reimbursement of its prescription drug products. These investigations could result in related restitution or civil false claims act litigation on behalf of the federal or state governments, as well as related proceedings initiated against the Group by or on behalf of consumers and private payers. Such proceedings may result in trebling of damages awarded or fines in respect of each violation of law. Criminal proceedings may also be initiated against the Group. Any of these consequences could materially and adversely affect the Group's financial results.

### Third party competition

The Group operates in highly competitive markets. In the pharmaceuticals business, it faces competition both from proprietary products of large international manufacturers and producers of generic pharmaceuticals. Significant product innovations, technical advances or the intensification of price competition by competitors may materially and adversely affect the Group's financial results. The Group cannot predict the timing or impact of competitive products or their potential impact on sales of the Group's products. Continued consolidation in the pharmaceutical industry may adversely affect the Group's competitive position, while continued consolidation among the Group's customers may increase pricing pressures.

The Group had nine pharmaceutical products with over £500 million in annual global sales in 2009. Among these products are *Augmentin IR* and *ES*, *Lamictal IR*, *Paxil* and *Valtrex* for which there is generic competition in the USA.

If any of the Group's major products were to become subject to a problem such as unplanned loss of patent protection, unexpected side effects, regulatory proceedings, publicity affecting doctor or patient confidence or pressure from competitive products, or if a new, more effective treatment should be introduced, the Group's financial results may be materially and adversely affected.

### In particular, the Group faces intense competition from

manufacturers of generic pharmaceutical products in all of its major markets. Generic products often enter the market upon expiration of patents or data exclusivity periods for the Group's products. Introduction of generic products typically leads to a dramatic loss of sales and reduces the Group's revenues and margins for its proprietary products. The expiration dates for patents for the Group's major products and a description of litigation settlements which may affect the dates on which generic versions of the Group's products may be introduced are set out on page 12. Legal proceedings involving patent challenges are set out in Note 44 to the financial statements, 'Legal proceedings'.

### Governmental and payer controls

Pharmaceutical products are subject to price controls or pressures and other restrictions in many markets, including Japan, Germany, Spain, France and Italy. Some governments intervene directly in setting prices.

[E/O]

U08350.SUB, DocName: 20-F, Doc: 1, Page: 48



### **Risk factors**

In addition, in some markets major purchasers of pharmaceutical products (whether governmental agencies or private health care providers) have the economic power to exert substantial pressure on prices or the terms of access to formularies.

The Group cannot accurately predict whether existing controls, pressures or restrictions will increase or whether new controls, pressures or restrictions will be introduced. Such measures may materially and adversely affect the Group's ability to introduce new products profitably and its financial results.

For example, in the USA, where the Group has its highest margins and the most sales for any country, pricing pressures could significantly increase as experience continues to develop under the outpatient pharmaceutical programme covering Medicare beneficiaries that began in 2006. Also, changes to the related enabling legislation could afford the US government a direct role in negotiating prices under the Medicare programme.

In addition, the US Congress is considering comprehensive health care reform legislation that could significantly expand the scope of government health care programs that include specific price control mechanisms or that could increase the Group's rebate liability with respect to those programs.

Additionally, a number of states have proposed or implemented various schemes to control prices for their low-income and senior citizens' programmes, including increasing the rebate liability of pharmaceutical companies, importation from other countries and bulk purchases of drugs. The growth in the number of patients covered through large managed care institutions in the USA, which has increased with implementation of the Medicare benefit, also increases pricing pressures on the Group's products. Any of these trends may materially and adversely affect the Group's financial results.

#### **Regulatory controls**

The Group must comply with a broad range of regulatory controls on the testing, approval, manufacturing and marketing of many of its pharmaceutical and consumer healthcare products, particularly in the USA and countries of the European Union, that affect not only the cost of product development but also the time required to reach the market and the uncertainty of successfully doing so. Health authorities have increased their focus on safety when assessing the benefit risk/balance of drugs in the context of not only initial product approval but also in the context of approval of additional indications and review of information regarding marketed products. Stricter regulatory controls also heighten the risk of changes in product profile or withdrawal by regulators on the basis of post-approval concerns over product safety, which could reduce revenues and can result in product recalls and product liability lawsuits. There is also greater regulatory scrutiny, especially in the USA, on advertising and promotion and in particular on direct-to-consumer advertising

In addition, in some cases the Group may voluntarily cease marketing a product or face declining sales based on concerns about efficacy or safety (for example, the decline in sales of Avandia beginning in 2007 following publicity around questions regarding risks associated with the product), whether or not scientifically justified, even in the absence of regulatory action. The development of the post-approval adverse event profile for a product or the product class may materially and adversely affect the Group's financial results.

### Risk of interruption of product supply

The manufacture of pharmaceutical products and their constituent materials requires compliance with good manufacturing practice regulations. The Group's manufacturing sites are subject to review and approval by the FDA and other regulatory agencies. Compliance failure by suppliers of key services and materials or the Group's own manufacturing facilities could lead to product recalls and seizures, interruption of production and delays in the approvals of new products pending resolution of manufacturing issues. Noncompliance can also result in fines and disgorgement of profits. Any interruption of supply or the incurrence of fines or disgorgement could materially and adversely affect the Group's financial results.

Although the Group undertakes business continuity planning, single sourcing for certain components, bulk active materials and finished products creates a risk of failure of supply in the event of regulatory non-compliance or physical disruption at the manufacturing sites.

### Risk from concentration of sales to wholesalers

In the USA, in line with other pharmaceutical companies, the Group sells its products through a small number of wholesalers in addition to hospitals, pharmacies, physicians and other groups. Sales to the three largest wholesalers amounted to approximately 85% of the Group's US pharmaceutical sales in 2009. At 31st December 2009 the Group had trade receivables due from these three wholesalers totalling £867 million (31st December 2008 – £1,067 million). The Group is exposed to a concentration of credit risk in respect of these wholesalers such that, if one or more of them is affected by financial difficulty, it could materially and adversely affect the Group's financial results.

### Global political and economic conditions

As described on page 27, many of the world's largest economies, including the major markets in which the Group operates, and financial institutions have recently faced extreme financial difficulty, including a decline in asset prices, liquidity problems and limited availability of credit. Many of these economies have experienced sharp recessions. While some economies have shown signs of recovery, the rate of recovery may be slow.

Continued economic weakness may have a material adverse effect on the Group's sales, results of operations, financial condition and ability to raise capital. Some of the Group's businesses, including Consumer Healthcare, may be particularly sensitive to declines in consumer spending. In addition, further or renewed declines in asset prices may result in a lower return on the Group's financial investments and may cause the value of the Group's investments in its pension plans to decrease, requiring the Group to increase its funding of those pension plans.

The Group conducts a substantial portion of its operations outside the UK. The Group's management of foreign exchange rates is discussed in Business Review, 'Foreign exchange

management' (see page 42). Fluctuations in exchange rates between Sterling and other currencies, especially the US dollar, the Euro and the Japanese Yen, could materially and adversely affect the Group's financial results.

The Group has no control over changes in inflation and interest rates, foreign currency exchange rates and controls or other economic factors affecting its businesses or the possibility of political unrest, legal and regulatory changes or nationalisation in jurisdictions in which the Group operates.

GSK Annual Report 2009

[E/O]

U08350.SUB, DocName: 20-F, Doc: 1, Page: 49



### 46

### Risk factors

### **Taxation and treasury**

The Group's effective tax rate is driven by rates of tax in jurisdictions that are both higher and lower than that applied in the UK. In addition, many jurisdictions such as the UK, Belgium and the USA currently offer regimes that encourage innovation and new scientific endeavours by providing tax incentives, for example R&D tax credits. Furthermore, given the scale and international nature of the Group's business, intra-group transfer pricing is an inherent tax risk as it is for other international businesses. Changes in tax laws or in their application with respect to matters such as transfer pricing, foreign dividends, controlled companies, R&D tax credits or a restriction in tax relief allowed on the interest on intra-Group debt, could increase the Group's effective tax rate and materially and adversely affect its financial results.

The tax charge included in the financial statements is the Group's best estimate of its tax liability but, until such time as audits by tax authorities are concluded, there is a degree of uncertainty regarding the final tax liability for the period. The Group's policy is to submit tax returns within the statutory time limits and engage tax authorities to ensure that the Group's tax affairs are as current as possible and that any differences in the interpretation of tax legislation and regulation are resolved as quickly as possible. In exceptional cases where matters cannot be settled by agreement with tax authorities GSK may have to resolve disputes through formal appeals or other proceedings. The Group is currently appealing a court decision in respect of transfer pricing with the Canadian Tax Authorities as discussed in Note 14 to the financial statements, 'Taxation'.

The Group deals in high value transactions on a frequent basis which may result in an increased risk of financial loss due to the mismanagement of cash or entering into high risk positions on hedge transactions, any of which could materially and adversely affect the Group's financial results.

### Pandemic influenza

The market for pandemic influenza vaccines is experiencing significant volatility given changes in risk perception, developing epidemiology and the relative mild nature of the virus, which was not anticipated by governments or the medical community. Some governments that have placed orders for the pandemic vaccine or that have announced changes in their planned immunisation programmes have renegotiated their contracts, and other governments are seeking, or may in the future seek, to renegotiate their contracts. While deliveries of pandemic vaccines provided significant contributions to the Group's results in 2008 (H5N1 vaccines) and 2009 (H1N1 vaccines), and the Group expects the level of sales in 2010 (H1N1, possibly stockpile agreements) to be roughly the same as in 2009, there can be no assurance that sales of influenza vaccines will meet these estimates or contribute significantly to the Group's results in 2011 or beyond.

### **Environmental liabilities**

The environmental laws of various jurisdictions impose actual and potential obligations on the Group to remediate contaminated sites. The Group has also been identified as a potentially responsible party under the US Comprehensive Environmental Response Compensation and Liability Act at a number of sites for remediation costs relating to the Group's use or ownership of such sites.

GSK Annual Report 2009

Failure to manage properly the environmental risks could result in additional remedial costs that may materially and adversely affect the Group's financial results. See Note 44 to the financial statements, 'Legal proceedings', for a discussion of environmental-related proceedings in which the Group is involved.

### Accounting standards

New or revised accounting standards, rules and interpretations circulated from time to time by an international standard setting board could result in changes to the recognition of income and expense that may materially and adversely affect the Group's financial results.

International standard changes in the market valuation of certain financial instruments are reflected in the Group's reported results before those gains or losses are actually realised and could have a significant impact on the income statement in any given period. Accounting for deferred taxation on inter-company inventory may give rise to volatility depending upon the ownership of the inventory.

Regulators regularly review the financial statements of listed companies for compliance with accounting and regulatory requirements.

The Group believes that it complies with the appropriate regulatory requirements concerning its financial statements and disclosures. However, other companies have experienced investigations into potential non-compliance with accounting and disclosure requirements that have resulted in restatements of previously reported results and sometimes significant penalties, which may materially and adversely affect the Group's financial results.

### Failure of third party providers

Unaffiliated third-party suppliers provide a number of goods and services to the Group's operations. Many of these services, for example services provided by clinical research organisations to support development of key products, are very important to the operations of the Group's businesses. Materials provided by thirdparty suppliers are necessary for the commercial production of our products, including speciality chemicals, commodities and components necessary for the manufacture, fill-finish and packaging of many of the Group's pharmaceutical and Consumer Healthcare products. While the Group does not believe that any of these thirdparty relationships are individually significant in the context of the overall Group, the failure of any third-party supplier to fulfil its contractual obligations in a timely manner may result in delays or service interruptions, which may materially and adversely affect the Group's financial results.

### Protection of electronic information and assets

The Group relies on critical and sensitive data, such as personally identifiable information, trade secrets, intellectual property and corporate strategic plans. The security of such data is exposed to increasing threats. The Group is also subject to various standards for the protection of personally identifiable information. Failure to implement appropriate safeguards to adequately protect against any unauthorised or unintentional access, acquisition, use, modification, loss or disclosure of this critical or sensitive data may adversely affect the Group's operations.

[E/O]

U08350.SUB, DocName: 20-F, Doc: 1, Page: 50



### **Risk factors**

### Alliances and acquisitions

As part of the Group's strategy to diversify into new product areas and markets, the Group has grown, and expects to continue to grow, in part through acquisitions and business alliances. There is intense competition for alliance and acquisition candidates in the pharmaceutical industry, and, as such, the Group may be unable to make these deals on acceptable terms or at all. In acquiring or forming alliances with companies, the Group may assume significant debt, become subject to unknown or contingent liabilities or fail to realise the benefits expected from these transactions. For example, most pharmaceutical companies, including those that the Group may consider acquiring, are involved in patent disputes, product liability litigation, government investigations and other legal proceedings whose outcome is subject to considerable uncertainty. The assumption of debt or unknown or contingent liabilities or the failure to realise the expected benefits may materially and adversely affect the Group's financial results.

The process of integrating companies the Group may acquire may result in disruption to the ongoing business as the effort of integrating organisations in different locations and with, among other things, differing systems and corporate cultures may divert attention and resources, result in the loss of key employees or have other adverse consequences, any of which may materially and adversely affect the Group's financial results.

### Attraction and retention

The Group relies heavily on recruiting and retaining talented employees with a range of skills to meet its objectives. The Group faces intense competition for qualified individuals, as the supply of people with specific skills or in specific geographic regions may be limited, particularly given the Group's plans to expand its operations in emerging markets, Biologicals and Consumer Healthcare.

The inability to attract staff with specific technical and leadership skills, retain key employees or ensure effective succession planning for critical positions may materially and adversely affect the Group's financial results.

### Implementing the Group's strategic priorities

The Group has established three strategic priorities: to grow a diversified business, deliver more products of value and simplify its operating model. There can be no assurance that the Group will be able to implement its strategic priorities fully or that the strategic priorities will deliver the expected benefits.

For example, the strategic priority to grow a diversified business involves expanding the Group's business into emerging markets. The Group's pharmaceutical sales in emerging markets grew 20% in 2009 to nearly £3 billion, which represents 10% of the Group's 2009 turnover. There is no guarantee that the Group's sales in emerging markets will continue to grow or that these markets will continue to experience relatively high growth rates. Some emerging markets may be especially vulnerable to the after-effects of the recent global financial crisis, or may have very limited resources to spend on healthcare. Competition in these markets for staff with the skills and training suitable for employment at an enterprise such as the Group's may be intense. In some emerging markets, the Group may be required to rely on third-party agents, which may put the Group at risk of liability, and some emerging markets lack sufficient protection against crimes such as counterfeiting. A failure to continue to expand its business in emerging growth markets could materially and adversely affect the Group's financial results.

In addition, the Group is undertaking an Operational Excellence restructuring programme that has an estimated cost of approximately £4.5 billion and is expected to deliver annual pre-tax savings of approximately £2.2 billion by the time it is substantially complete in 2012. There can be no assurance that the Group will be able to execute fully this transformation of its business. Furthermore, changes in the Group's structure, operations, revenues, costs or efficiency resulting from these restructuring activities or other strategic initiatives could result in higher than expected costs or other difficulties. Failure to realise the expected cost savings by the end of the restructuring programme or to achieve and maintain a competitive cost base could materially and adversely affect the Group's financial results.

GSK Annual Report 2009

[E/O]

U08350.SUB, DocName: 20-F, Doc: 1, Page: 51

CRC: 33150 EDGAR 2

#### 48

## **Financial review 2008**

In accordance with US SEC disclosure requirements, the following discussion compares results for the year to 31st December 2008 with the results for the year to 31st December 2007.

### Exchange

The currencies that most influence the Group's results remain the US dollar, the Euro and the Japanese Yen.

In 2008, the pound weakened by 28% against the US dollar, to \$1.44/ $\pounds$ 1 at year-end. In addition, the pound weakened by 24% against the Euro and by 40% against the Yen. A new  $\pounds/\pounds$  record low of 1.02 was set in December.

### World market – pharmaceuticals

Global pharmaceutical sales in 2008 were £366 billion compared with £329 billion in 2007.

World market by	Value	% of
geographic region	£bn	total
USA	145	39
Europe	112	31
France	21	6
Germany	20	6
Italy	13	3
UK	12	3
Rest of World	109	30
Emerging markets	49	13
Asia Pacific	17	5
Japan	33	9
Canada	10	3
Total	366	100

At 30th September 2008, GSK had three of the world's top 60

pharmaceutical products. These were *Lamictal, Seretide/Advair* and *Valtrex*.

World market -	Value	% of
top six therapeutic classes	£bn	total
Central nervous system	60	16
Cardiovascular	54	15
Alimentary tract and metabolic	44	12
Antineoplastic/Immunomodulatory	40	11
Anti-infectives (bacterial, viral and fungal)		
excluding vaccines	38	10
Respiratory	25	7

(Note: data based on 12 months to 30th September 2008.)

GSK Annual Report 2009

### **Pharmaceutical turnover**

All growth rates included in the review of turnover are at constant exchange rates (CER) unless otherwise stated. Sterling growth rates may be found in the tables of pharmaceutical turnover by therapeutic areas on page 49.

Total pharmaceutical turnover declined 3% for the year to £20.4 billion, driven largely by US performance, down 11% to £8.9 billion, which was impacted by expected generic competition to several mature brands and further declines in *Avandia* sales. Sales in Asia Pacific and Japan fell 1% to £1.9 billion, reflecting lower government orders for *Relenza* and the impact of pharmaceutical price cuts in Japan. These declines were partly offset by growth in Europe, up 3% to £6.5 billion, and Emerging Markets, up 12% to £2.3 billion. In sterling terms, pharmaceutical turnover grew by 6%, reflecting the weakness of Sterling against most major currencies.

### Pharmaceutical turnover by therapeutic area

GSK turnover declined by 3% in 2008 as the impact of lower Avandia sales, US generic competition to a range of GSK's products and lower flu pre-pandemic sales was partly offset by strong growth of key products such as Advair, Valtrex, Epzicom, Avodart, Lovaza and the vaccines franchise.

### Respiratory

Respiratory sales increased 5% to £5.8 billion.

Sales of *Seretide/Advair* for asthma and COPD rose 8% to £4.1 billion. In the USA, *Advair* sales rose 6% to £2.2 billion, with a return to volume growth in the second half of the year. During 2008, the FDA granted *Advair* an indication in COPD for prevention of exacerbations and this has helped grow the COPD sector of our *Advair* business. In Europe, sales increased by 4% to £1.4 billion. *Advair* performance was particularly strong in Emerging Markets, up 26% to £215 million, and Japan, where sales of the product more than doubled to £83 million following its launch in 2007.

### Anti-virals

Anti-virals decreased 4% to £3.2 billion.

GSK's HIV business continues to experience strong competition. *Epzicom/Kivexa* grew by 23% to £442 million but this was more than offset by declines across the rest of the portfolio. Sales of *Valtrex*, for herpes, rose 16% to £1.2 billion with US sales up 20% fuelling the growth. Sales of flu anti-viral *Relenza* fell 80% to £57 million reflecting fewer government orders for pre-pandemic stockpiling.

[E/O]

U08350.SUB, DocName: 20-F, Doc: 1, Page: 52

CRC: 38569 EDGAR 2

## Phone: 020-7551-5000 Operator: BOL00010T Date: 1-MAR-2010 11:44:50.90 BOT U08350 052.00.00.00 0/3

### Financial review 2008

### Pharmaceutical turnover by therapeutic area 2008

					Total			USA			Europe		Rest	of World
Therapeutic area/	% of	2008	2007		Growth	2008		Growth	2008		Growth	2008		Growth
major products	total	£m	£m	CER%	£%	£m	CER%	£%	£m	CER%	£%	£m	CER%	£%
Respiratory	29	5,817	5,032	5	16	2,720	6	14	1,982	2	14	1,115	9	22
Seretide/Advair		4,137	3,499	8	18	2,161	6	14	1,416	4	17	560	29	42
Flixotide/Flovent Serevent		677	621	(2)	9	317	3	12	175	(4)	11	185	(9)	3
Veramyst		263 72	269 21	(12) >100	(2) >100	72 56	(9) >100	(3) >100	136 11	(9)	1	55 5	(23) >100	(10) >100
Flixonase/Flonase		186	199	(15)	(7)	50 52	(29)	(28)	52	(6)	6	82	(8)	5
	10													
<b>Anti-virals</b> HIV	16	<b>3,206</b> 1,513	<b>3,027</b> 1,442	(4)	<b>6</b> 5	<b>1,600</b> 640	(1)	7	<b>850</b> 636	(12)	- 7	<b>756</b> 237	(1) 4	<b>10</b> 13
Epzicom/Kivexa		442	324	(5) 23	36	178	(7) 15		209	(6) 25	40	237 55	48	67
Combivir		442	455	(14)	(5)	180	(14)	(8)	166	(19)	(8)	87	40	10
Trizivir		212	233	(14)	(9)	106	(14)	(12)	92	(13)	(6)	14	(20)	(7)
Agenerase, Lexiva		160	141	2	13	83	(10)	6	61	(10)	15	16	40	60
Epivir		139	156	(20)	(11)	47	(19)	(11)	58	(22)	(9)	34	(18)	(13)
Ziagen		106	109	(11)	(3)	45	(9)	()	36	(11)	(0)	25	(14)	(11)
-				· · ·						· · ·			. ,	. ,
Valtrex		1,195	934	16	28	870	20	30	144	9	25	181	4	20
Zeffix		188	168	- (00)	12	15	8	15	27	(00)	17	146	(1)	11
Relenza	14	57	262	(80)	(78)	20	(86)	(85)	6	(92)	(92)	31	(49)	(44)
Central nervous system	14	2,897	3,348	(21)	(13)		(29)	(24)	565	(1)	12	517	(3)	11
Lamictal Imigran/Imitrex		926 687	1,097 685	(22) (8)	(16)	711 550	(26) (9)	(20)	147 96	(8) (3)	3 8	68 41	2 (8)	10 8
Seroxat/Paxil		514	553	(8)	(7)	550 79	(9)	(1) (45)	115	(3)	o (4)	320	(8)	10
Wellbutrin		342	529	(13)	(35)	310	(43)	(43)	18	>100	>100	14	8	8
Requip		266	346	(40)	(23)	102	(60)	(57)	133	29	46	31	65	82
Requip XL		43		(01)	(20)	9	(00)	(07)	34		-	_	_	_
Treximet		25	_	_	_	25	_	_	_	_	_	_	_	_
Cardiovascular and urogenital	9	1,847	1,554	8	19	1,107	6	14	512	10	28	228	15	25
Avodart	•	399	285	27	40	242	27	38	118	21	39	39	48	56
Lovaza		290	5	>100	>100	289	>100	>100	-	_	-	1	_	_
Coreg		203	587	(68)	(65)	200	(68)	(66)	_	_	_	3	(67)	(50)
Coreg CR		165	88	<b>`73</b> ´	`88 <sup>′</sup>	163	`72 <sup>′</sup>	`85 <sup>´</sup>	-	-	-	2	·	·
Coreg IR		38	499	(93)	(92)	37	(93)	(92)	-	-	-	1	(83)	(83)
Fraxiparine		226	184	7	23	-	-	-	178	-	18	48	36	45
Arixtra		170	100	53	70	88	49	60	71	56	82	11	67	83
Vesicare		71	50	32	42	71	32	42	-	-	-	-	-	-
Levitra		60	49	12	22	57	11	21	3	-	50			-
Metabolic	6	1,191	1,508	(28)	(21)	590	(39)	(34)	294	(11)	1	307	(14)	(5)
Avandia products		805	1,219	(40)	(34)	434	(49)	(44)	198	(22)	(12)	173	(25)	(19)
Avandia		512	877	(46)	(42)	299	(53)	(49)	82	(33)	(26)	131	(30)	(25)
Avandamet		256	292	(21)	(12)	109	(32)	(26)	111	(13)		36		6
Bonviva/Boniva		237	161	34	47	156	25	36	74	48	68	7	>100	>100
Anti-bacterials	7	1,429	1,323	(2)	8	174	(17)	(11)	635	(6)	8	620	7	15
Augmentin		587	530	-	11	49	(31)	(27)	272	-	14	266	11	18
Altabax		16	11	36	45	15	27	36	1					
Oncology and emesis Hycamtin	2	<b>496</b> 140	<b>477</b> 119	<b>(6)</b> 7	<b>4</b> 18	<b>243</b> 81	<b>(17)</b> 7	<b>(11)</b> 16	<b>169</b> 49	<b>9</b> 5	<b>25</b> 23	<b>84</b> 10	<b>9</b> 11	<b>20</b> 11
Zofran		140	196	, (51)	(44)	3	(97)	(96)	63	(21)	(10)	44	(17)	(8)
Tykerb		102	51	80	100	47	22	31	42	>100	>100	13	>100	>100
Vaccines	12	2,539	1,993	15	27	629	(7)		1,155	28	44	755	21	34
Hepatitis	12	665	529	14	26	275	28	38	263	- 20	14	127	16	27
Infanrix/Pediarix		682	543	12	26	212	1	8	377	21	39	93	11	22
Fluarix, FluLaval		215	174	11	24	85	(20)	(13)	78	63	90	52	37	49
Flu pandemic		66	146	(55)	(55)	1	(99)	(99)	64	25	25	1	_	-
Cervarix		125	10	>100	>100	-	()	(00)	104	>100	>100	21	>100	>100
Rotarix		167	91	71	84	21	-	-	43	61	87	103	46	51
Boostrix		70	66	(5)	6	35	(20)	(13)	26	21	37	9	14	29
Other	5	959	901	(3)	6	16	(78)	(75)	321	14	26	622	(1)	7
	100		19,163	(3)		8,894	(11)		6,483	3		5,004	5	16
		,				-,	()		-,	-		-,	-	

 $\mathsf{CER}\% \text{ represents growth at constant exchange rates. } \pounds\% \text{ represents growth at actual exchange rates.}$ 

[E/O]

U08350.SUB, DocName: 20-F, Doc: 1, Page: 53



### 50

### Financial review 2008

### CNS

### CNS sales decreased 21% to £2.9 billion.

The majority of GSK's CNS franchise is now impacted by generic competition in the USA, as generic competition to *Lamictal*, *Imigran* and the remaining presentation of *Wellbutrin* started during the course of 2008. There was, however, some positive news as *Treximet* was approved for migraine by the FDA in April 2008.

### Cardiovascular and urogenital

Cardiovascular and urogenital sales increased 8% to £1.8 billion.

Strong growth across most of the portfolio of products was partly offset by generic competition to *Coreg IR. Lovaza*, for very high triglycerides, which was acquired from Reliant Pharmaceuticals in 2007, grew 71% on a proforma basis to £290 million and grew its US market share by 33%. *Avodart*, for benign prostatic hyperplasia (enlarged prostate), grew 27% to £399 million taking a further percentage point of market share, *Arixtra*, for deep vein thrombosis and pulmonary embolism, grew 53% to £170 million and *Coreg CR* grew 73% to £165 million.

#### Metabolic

Metabolic sales decreased 28% to £1.2 billion.

Strong growth of *Bonviva/Boniva*, for postmenopausal osteoporosis, up 34% to £237 million was not enough to offset a full year impact to *Avandia* whose sales started to fall in May 2007. *Avandia* product sales declined 40% during the year to £805 million, with US sales falling 49% to £434 million and European sales down 22% to £198 million. In Emerging Markets, *Avandia* product sales returned to growth in the second half of the year (Q4 sales were up 12%).

### **Oncology and emesis**

Oncology and emesis sales decreased 6% to £0.5 billion.

*Tykerb*, for breast cancer, continued to grow following approval in the USA last year. Approvals in other countries were achieved throughout 2008, with the European approval being achieved in June.

### Vaccines

Vaccine sales increased 15% to £2.5 billion.

Within the vaccines portfolio, there were strong performances from Hepatitis vaccines (up 14% to £665 million) and combination paediatric vaccines *Infanrix*/*Pediarix* (up 12% to £682 million). *Rotarix*, for rotavirus gastroenteritis, rose 71% to £167 million, largely driven by government tender orders in Latin America and the launch of the product in the USA in August. New cervical cancer vaccine, *Cervarix*, recorded sales of £125 million for the year, following several tender wins, including national government orders in the UK and the Netherlands.

#### GSK Annual Report 2009

### **Regional analysis**

### USA

Sales in the USA declined 11% to £8.9 billion, principally reflecting a full year impact on *Avandia* (down 49%) and generic competition to significant products such as *Lamictal* (down 26%), *Imigran* (down 9%), *Wellbutrin XL* (down 45%), *Requip* (down 60%) and *Coreg IR* (down 93%). These declines were partly offset by *Advair* (up 6%), *Valtrex* (up 20%) and *Lovaza* (up 71% on proforma basis).

### Europe

Sales in Europe increased 3% to  $\pounds 6.5$  billion with continued growth of *Seretide* and particularly strong vaccines growth offsetting the impact of generic competition to a number of products and continued price cuts from governments across the region.

### **Emerging Markets**

Sales in Emerging Markets increased 12% to £2.3 billion with strong growth in Russia (up 36%), China (up 22%) and Latin America (up 16%). The growth was fuelled primarily by vaccines, up 32% to £0.5 billion, and the respiratory franchise, up 16% to £0.4 billion.

### Asia Pacific/Japan

Increased sales of *Seretide/Advair* (up 48% to £204 million) were offset by lower orders for *Relenza* in Japan and some price cuts.

### **Consumer Healthcare turnover**

	% of total	2008 £m	2007 £m	CER%	Growth £%
Over-the-counter	49	1,935	1,788	(2)	8
medicines					
Panadol franchise		324	263	12	23
Smoking cessation products		299	314	(12)	(5)
Tums		91	88	(5)	3
Cold sore franchise		89	79	3	13
Breathe Right		81	63	17	29
alli		75	150	(53)	(50)
Oral healthcare	31	1,240	1,049	6	18
Aquafresh franchise		452	398	3	14
Sensodyne franchise		363	293	12	24
Dental care		271	222	8	22
Nutritional healthcare	20	796	716	8	11
Lucozade		382	347	7	10
Horlicks		204	174	13	17
Ribena		161	156	_	3
	100	3,971	3,553	3	12

\* CER% represents growth at constant exchange rates.  $\pounds\%$  represents growth at actual exchange rates.

Total Consumer Healthcare sales for the year rose 3% to £4 billion. This compares with growth of 14% in 2007, which benefited from launch stocking of new anti-obesity treatment *alli*. 2008 sales of *alli* were £75 million, down 53%. Excluding *alli*, Consumer Healthcare sales rose 5% in 2008 (up 9% in 2007).

[E/O]

U08350.SUB, DocName: 20-F, Doc: 1, Page: 54

CRC: 242 EDGAR 2

### Financial review 2008

### **OTC** medicines

OTC product sales declined 2% to £1.9 billion in 2008, with sales of smoking cessation products down 12% to £299 million. *Panadol* sales grew 12% to £324 million, twice the global average in 2008.

### Oral healthcare

Sales of Oral healthcare products rose 6% to £1.2 billion, whereas the market grew just 2%. There were strong performances from *Sensodyne*, up 12% to £363 million, and *Aquafresh*, up 3% to £452 million. *Sensodyne*'s growth represented 35% of world toothpaste growth in 2008 in markets where GSK competes.

### Nutritional healthcare

Within Nutritionals, *Horlicks* sales rose 13% to £204 million, *Lucozade* sales rose 7% to £382 million and *Ribena* sales were flat at £161 million, although sales of *Lucozade* and *Ribena* in the second half of the year declined slightly, largely as a result of poor weather in the UK.

## Results before major restructuring and total results

In October 2007, GSK announced a significant new Operational Excellence restructuring programme. A second plan, representing a significant expansion of the Operational Excellence programme, was approved by the Board and announced in February 2009. This restructuring programme covers all areas of GSK's business, including manufacturing, selling, R&D and infrastructure. With an estimated total cost of approximately £3.6 billion, the expanded programme had been expected to deliver annual pre-tax savings of approximately £1.7 billion by the time it was expected to be substantially complete in 2011. Approximately 40% of these costs were incurred by 31st December 2008. Given the extent and cost of the Operational Excellence programme, GSK presents the restructuring costs incurred solely as a direct result of the Operational Excellence programme, which in 2008 amounted to £1,089 million before tax (2007 – £338 million), in a separate column in the income statement titled 'Major restructuring'

In addition to these restructuring costs, this column in the income statement includes restructuring costs incurred solely as a direct result of any restructuring programmes that follow, and relate to material acquisitions where the operations of the acquired business overlap extensively with GSK's existing operations.

The \$1.65 billion ( $\pounds$ 814 million) acquisition of Reliant Pharmaceuticals Inc. in December 2007 is the only acquisition since October 2007 that meets these criteria. The total restructuring costs incurred as a direct result of this acquisition were £34 million, all of which have been charged and paid in 2008.

As set out in Note 7 to the financial statements, 'Major restructuring programme', asset impairments and staff redundancies together accounted for £887 million of the £1,123 million restructuring costs incurred in 2008 and reported in the major restructuring column (2007 – £338 million).

The remaining costs of £236 million in 2008 arose from miscellaneous expenditures incurred solely as a direct result of the restructuring programmes, including consultancy and project management fees, the termination of leases, site closure costs and, with respect to 2008, the recognition of foreign exchange losses following the liquidation of a subsidiary in Puerto Rico.

No costs arising from GSK's ongoing operating activities have been reported in the major restructuring column.

Any restructuring costs that do not arise solely as a direct result of the Operational Excellence programme and restructuring programmes following, and relating to, acquisitions meeting the criteria described above were reported in operating expenses within results before major restructuring. These costs included restructuring costs related to minor acquisitions and £20 million of costs in 2008 (2007 – £92 million) that related to restructuring activity initiated before the commencement of the Operational Excellence programme. None of this restructuring activity had a material impact on GSK's operating results or on the manner in which its business is conducted.

GSK's operating profit, profit before taxation, taxation and profit for the year are discussed below in terms of both total results, which include major restructuring costs, and results before major restructuring.

### **Operating profit – total results**

Total results include restructuring costs related to the new Operational Excellence programme, which commenced in October 2007, and the Reliant restructuring programme.

		2008		2007	G	arowth
	£m	%	£m	%	CER%	£%
Turnover	24,352	100	22,716	100.0	(3)	7
Cost of sales Selling, general and	(6,415)	(26.3)	(5,317)	(23.4)	13	21
administration Research and	(7,656)	(31.4)	(6,954)	(30.6)	2	10
development Other operating	(3,681)	(15.2)	(3,327)	(14.7)	4	11
income	541	2.2	475	2.1	11	14
Operating profit	7,141	29.3	7,593	33.4	(20)	(6)

### **Cost of sales**

Cost of sales increased to 26.3% of turnover (2007 – 23.4%). At constant exchange rates, cost of sales as a percentage of turnover increased by 3.8 percentage points to 27.2%, reflecting charges related to the major restructuring programmes of £639 million (2007 – £111 million) and unfavourable product and regional mix compared with 2007, partly offset by savings from the restructuring programmes.

### Selling, general and administration

SG&A costs, including legal charges, were 31.4% of turnover (2007 – 30.6%), an increase of 0.8 percentage points. At constant exchange rates, the increase was 1.4 percentage points. Legal costs of  $\pounds$ 611 million (2007 –  $\pounds$ 255 million) included a  $\pounds$ 278 million charge announced in January 2009 related to the US investigation into GSK's marketing and promotional practices which originated in Colorado. SG&A costs included charges of  $\pounds$ 304 million (2007 –  $\pounds$ 137 million) related to the major restructuring programmes. Excluding legal costs, SG&A decreased by 1.6%.

GSK Annual Report 2009

[E/O]

U08350.SUB, DocName: 20-F, Doc: 1, Page: 55



### 52

Financial review 2008

### **Research and development**

R&D expenditure increased 4% and included charges related to the major restructuring programmes of £175 million (2007 - £90 million). Excluding these charges, R&D expenditure increased 2% in CER terms as investment in the late stage pipeline was partly offset by restructuring savings.

### Other operating income

Other operating income of  $\pounds541$  million ( $2007 - \pounds475$  million) included strong growth in royalty income to  $\pounds307$  million ( $2007 - \pounds216$  million). Product, intellectual property and equity investment disposals realised  $\pounds230$  million in 2008 compared with  $\pounds90$  million in 2007. The Roche litigation settlement was included in 2007.

### **Operating profit – total results**

Total operating profit of  $\pounds$ 7,141 million decreased by 6% in sterling terms and 20% in CER terms compared with 2007. Pharmaceuticals operating profit was  $\pounds$ 6,331 million, down 21%, while Consumer Healthcare operating profit fell by only 2% to  $\pounds$ 810 million.

In the year, gains from asset disposals and settlements were £293 million (2007 – £213 million), costs for legal matters were £611 million (2007 – £255 million), fair value movements on financial instruments resulted in a charge of £10 million (2007 - income of £41 million) and charges relating to previous restructuring programmes were £20 million (2007 – £92 million). Charges related to the major restructuring programmes were £1,118 million (2007 – £338 million). The impact of all these items on total operating profit was a £1,466 million charge in 2008 compared with a £431 million charge in 2007.

### Profit before taxation - total results

Net finance costs

	2008	2007
Finance income	£m	£m
Interest and other finance income	322	255
Fair value adjustments and hedges	(9)	7
	313	262

Finance costs		
Interest costs	(829)	(434)
Unwinding of discount on liabilities	(16)	(27)
Fair value adjustments and hedges	2	8
	(843)	(453)

Share of after tax profits of associates and joint ventures The share of after tax profits of associates of £48 million (2007 - £50 million) arises principally from the Group's holding in Quest Diagnostics Inc.

GSK Annual Report 2009

### Profit before taxation – total results

Taking account of net finance costs and the share of profits of associates, total profit before taxation was  $\pounds$ 6,659 million compared with  $\pounds$ 7,452 million in 2007, a 24% CER decline and an 11% sterling decline.

### Operating profit – results before major

### restructuring

The results before major restructuring are set out below:

		2008		2007		Growth
	£m	%	£m	%	CER%	£%
Turnover	24,352	100	22,716	100.0	(3)	7
Cost of sales Selling, general and	(5,776)	(23.7)	(5,206)	(22.9)	4	11
administration Research and	(7,352)	(30.2)	(6,817)	(30.0)	-	8
development Other operating	(3,506)	(14.4)	(3,237)	(14.3)	2	8
income	541	2.2	475	2.1	11	14
Operating profit	8,259	33.9	7,931	34.9	(10)	4

#### Cost of sales

Cost of sales increased by 0.8 percentage points to 23.7% of turnover. At constant exchange rates the increase was 1.5 percentage points of turnover, principally reflecting the impact of generic competition to higher margin products in the USA, lower *Avandia* sales and a higher proportion of sales generated in lower margin vaccines, brands sold in Emerging Markets and Consumer Healthcare products. This was partly offset by savings from the restructuring programmes.

### Selling, general and administration

SG&A costs, including legal charges, were 30.2% of turnover (2007 – 30.0%). At constant exchange rates, SG&A costs increased by 0.7 percentage points to 30.7% of turnover. Legal costs of £611 million (2007 – £255 million) included a £278 million charge announced in January 2009 related to the US investigation into GSK's marketing and promotional practices which originated in Colorado. Excluding legal costs, SG&A as a percentage of turnover fell 1.2 percentage points to 27.7% (2007 – 28.9%). This was a 3% growth in sterling terms, but a 4% reduction at constant exchange rates, reflecting the benefits of the restructuring programmes. Selling and distribution fell by 1%, advertising and promotion by 5% and general and administration expenditure, excluding legal charges, by 7%.

### Research and development

R&D expenditure increased by 2% to 14.4% of turnover (2007 – 14.3%) as investment in the late stage pipeline was partly offset by restructuring savings.

[E/O]

U08350.SUB, DocName: 20-F, Doc: 1, Page: 56



### Financial review 2008

### Other operating income

Other operating income of  $\pounds541$  million ( $2007 - \pounds475$  million) included strong growth in royalty income to  $\pounds307$  million ( $2007 - \pounds216$  million). Product, intellectual property and equity investment disposals realised  $\pounds230$  million in 2008 compared with  $\pounds90$  million in 2007. The Roche litigation settlement was included in 2007.

### Operating profit – results before major restructuring

Operating profit before major restructuring of  $\pounds$ 8,259 million for the year increased by 4% in sterling terms but decreased by 10% in CER terms compared with 2007. Pharmaceuticals operating profit was  $\pounds$ 7,427 million, down 11%, while Consumer Healthcare operating profit was flat in CER terms at £832 million. Excluding legal costs, operating profit decreased by 6%, which was greater than the turnover decline of 3%, primarily due to higher cost of sales as a percentage of turnover.

In the year, gains from asset disposals and settlements were £293 million ( $2007 - \pounds213$  million), costs for legal matters were  $\pounds611$  million ( $2007 - \pounds255$  million), fair value movements on financial instruments resulted in a charge of  $\pounds10$  million (2007 - income of  $\pounds41$  million) and charges relating to previous restructuring programmes were  $\pounds20$  million ( $2007 - \pounds92$  million). The impact of these items on operating profit before major restructuring was a  $\pounds348$  million charge in 2008 ( $2007 - \pounds93$  million).

## Profit before taxation – results before major restructuring

### Net finance costs

	2008	2007
Finance income	£m	£m
Interest and other income	322	255
Fair value adjustments and hedges	(9)	7
	313	262
Finance costs	(829)	(434)
	(829) (11)	(434) (27)
Interest costs	· · ·	· · · · ·

Taking account of net finance costs and the share of profits of associates, profit before tax before major restructuring was  $\pounds7,782$  million compared with  $\pounds7,790$  million in 2007, a 14% CER decline but flat in sterling terms.

### Taxation

	2008	2007
	£m	£m
UK corporation tax	289	452
Overseas taxation	1,589	1,962
Current taxation	1,878	2,414
Deferred taxation	69	(272)
Taxation on total profits	1,947	2,142

The charge for taxation on profit before major restructuring charges, amounting to £2,231 million (2007 - £2,219 million), and represents an effective tax rate of 28.7% (2007 - 28.5%). The charge for taxation on total profits amounted to £1,947 million (2007 - £2,142 million) and represented an effective tax rate of 29.2% (2007 - 28.7%). The Group's balance sheet at 31st December 2008

-28.7%). The Group's balance sheet at 31st December 2008 included a tax payable liability of £780 million and a tax recoverable asset of £76 million.

The Group's main open tax issues are in the USA, Canada and Japan.

For the latest position on Taxation see 'Taxation' in the 2009 Financial Review on page 34.

### Profit for the year

	2008	2007		Growth
	£m	£m	CER%	£%
Total profit after taxation for the				
year	4,712	5,310	(25)	(11)
Total profit attributable to				
shareholders	4,602	5,214	(26)	(12)
Basic earnings per share (pence)	88.6p	94.4p	(21)	(6)
Basic earnings per ADS (US\$)	\$3.28	\$3.77		
Results before major restructuring				
profit after taxation for the year	5,551	5,571	(14)	_
Results before major restructuring	,	,	( )	
profit attributable to				
shareholders	5,441	5,475	(15)	(1)
Adjusted earnings per share	,	,	( )	( )
(pence)	104.7p	99.1p	(9)	6
Adjusted earnings per ADS (US\$)	\$3.87	\$3.96	( )	
Weighted average number of				
shares (millions)	5,195	5,524		
Diluted total earnings per share				
(pence)	88.1p	93.7p		
Diluted total earnings per ADS				
(US\$)	\$3.26	\$3.75		
Diluted weighted average number				
of shares (millions)	5,226	5,567		
· · · · · ·				

Total results including restructuring costs produced a basic EPS of 88.6p compared with 94.4p in 2007. This was a 21% decline at CER and a 6% decline in sterling terms.

#### Dividend

The Board has declared a fourth interim dividend of 17 pence per share resulting in a dividend for the year of 57 pence, a four pence increase over the dividend of 53 pence per share for 2007.

U08350.SUB, DocName: 20-F, Doc: 1, Page: 57

CRC: 50884 EDGAR 2

## Our Board

54



### Sir Christopher Gent (Aged 61) Appointed on 1st June 2004. Chairman.

Sir Christopher is a Non-Executive Director of Ferrari SpA and was the Chief Executive Officer of Vodafone Group plc, until his retirement in July 2003. He is a Non-Executive Director of Lehman Brothers Holdings Inc, a member of KPMG's Chairman's Advisory Group, a Senior Adviser at Bain & Co. and a member of the Advisory Board of Reform.



#### Professor Sir Roy Anderson (Aged 62) Appointed on 1st October 2007.

Non-Executive Director. Professor Anderson is Professor of Infectious Disease Epidemiology in the Faculty of Medicine, Imperial College London. He is a member of the International Advisory Board of Hakluyt & Co. Ltd. He is a fellow of the Royal Society and a Foreign Associate Member of the Institute of Medicine at the US National Academy of Sciences and the French Academy of Sciences. His former positions include Rector of Imperial College and Chief Scientific Adviser at the Ministry of Defence in the UK.



Larry Culp (Aged 46) Appointed on 1st July 2003. Non-Executive Director. Mr Culp is President and Chief Executive Officer of Danaher Corporation. Prior to joining Danaher, he held positions in Accenture, previously Andersen Consulting.



Julian Heslop (Aged 56) Appointed on 1st April 2005. Chief Financial Officer. Mr Heslop joined Glaxo Wellcome as Financial Controller in April 1998. In January 2001 he was appointed Senior Vice President, Operations Controller. Prior to joining the Group he held senior finance roles at Grand Metropolitan.



Andrew Witty (Aged 45) Appointed on 31st January 2008. Chief Executive Officer Mr Witty was named Chief Executive Officer Designate for GSK in October 2007 and was appointed Chief Executive Officer (CEO) on 21st May 2008. He joined the Group in 1985 and has held senior positions in Asia, Africa and the USA. Immediately prior to being appointed CEO, Andrew was President, Pharmaceuticals Europe, a position he held from January 2003. He is a member of the Business Council for Britain, a Board Member of PhRMA, President of EFPIA, a Member of the Singapore Economic Development Board's International Advisory Council and an Adviser to the Governor of Guangzhou, China.



### Dr Stephanie Burns (Aged 55) Appointed on 12th February

2007. Non-Executive Director. Dr Burns is Chairman, President and Chief Executive Officer of

and Chief Executive Officer of Dow Corning Corporation. She is also a member of the American Chemical Society and sits on the Executive Committee of the Society of Chemical Industry, America Section, serves on the Board of Directors of the American Chemistry Council, and on the Board of Directors for the Society for Women's Health Research. Dr Burns holds a PhD in organic chemistry from Iowa State University.



Sir Crispin Davis (Aged 60) Appointed on 1st July 2003. Non-Executive Director. Until March 2009 Sir Crispin was Chief Executive Officer of Reed Elsevier PLC. Prior to that appointment, he was Chief Executive of Aegis Group plc, which he joined from Guinness plc, where he was a member of the main Board and Group Managing Director of United Distillers. He spent his early career with Procter & Gamble, including as President of the company's US Food Division.



Sir Deryck Maughan (Aged 62) Appointed on 1st June 2004. Non-Executive Director. Sir Deryck is a Partner of Kohlberg Kravis Roberts & Co, and a Non-Executive Director of Thomson Reuters and BlackRock Inc. He was formerly Chairman and Chief Executive Officer of Citigroup International and of Salomon Brothers Inc.

CRC: 40677 EDGAR 2

### Our Board



James Murdoch (Aged 37) Appointed on 20th May 2009. Non-Executive Director Mr Murdoch is Chairman and Chief Executive, Europe and Asia of News Corporation. He is also Non-Executive Chairman of BSkyB and a member of the Board of News Corporation. He served as Chief Executive Officer of BSkyB from 2003 to 2007 and was also previously Chairman and Chief Executive Officer of Star TV. He also serves on the Leadership Council of The Climate Group.



Dr Daniel Podolsky (Aged 56) Appointed on 1st July 2006. Non-Executive Director. Dr Podolsky is President of the University of Texas Southwestern Medical Center in Dallas and holds the Phillip O'Bryan Montgomery, Jr., M.D. Distinguished Presidential Chair in Academic Administration, and the Doris and Bryan Wildenthal Distinguished Chair in Medical Science. He is a member of the Institute of Medicine of the US National Academy of Sciences. He is also Chairman of the Board and Scientific Co-Founder of the GI Company.



Dr Moncef Slaoui (Aged 50) Appointed on 17th May 2006. Chairman, Research & Development. Dr Slaoui joined GSK Biologicals in 1988 where he engineered the development of a robust vaccines pipeline and subsequently led Worldwide **Business Development for** pharmaceuticals before his appointment to lead R&D. He is a member of the Board of the Agency for Science, Technology & Research (A\*STAR) and has a PhD in Molecular Biology and Immunology from Université Libre de Bruxelles.



Tom de Swaan (Aged 63) Appointed on 1st January 2006. Non-Executive Director. Mr de Swaan is Chairman of the Supervisory Board of VanLanschot Bankiers and a member of the Board of **Directors of Zurich Financial** Services. He is also Vice Chairman of the Supervisory Board and Chairman of the Audit Committee of Royal Ahold and a member of the Supervisory Board of Royal DSM. Until January 2006, he was a member of the Managing Board and Chief Financial Officer of ABN AMRO.



Sir Robert Wilson

Independent Director.

Appointed on 1st November

Sir Robert is Non-Executive

was previously Executive

Chairman of BG Group plc. He

Chairman of Rio Tinto plc until

his retirement in October 2003

and Chairman of The Economist

Group between 2003 and 2009.

Non-Executive Director & Senior

(Aged 66)

2003.

Sir Ian Prosser and Dr Ronaldo Schmitz both retired from the Board on 20th May 2009.

U08350.SUB, DocName: 20-F, Doc: 1, Page: 59



## Our Corporate Executive Team (CET)



John Clarke

President, Consumer Healthcare John is responsible for the Consumer Healthcare business which produces oral healthcare, over-the-counter and nutritional healthcare products. He joined Beecham in 1976 and was the President of the Future Group before his current appointment in January 2006.



### **Deirdre Connelly** President, North America Pharmaceuticals Deirdre joined GSK in February 2009 after working at Eli Lilly and Company for 24 years. She held a variety of positions including sales professional, General Manager of Puerto Rico, Executive Director of Human Resources and most recently President of



### Marc Dunoyer

US Operations.

President, Pharmaceuticals Asia Pacific/Japan Marc was appointed President, Pharmaceuticals Asia Pacific/ Japan in May 2008. In addition to his current role he was appointed Chairman GSK Japan in January 2010 and in February 2010 to lead the rare diseases business of GSK from R&D to commercialisation. He joined the Group in 1999 and was President, Pharmaceuticals Japan from January 2000 until

his current appointment.



### Eddie Gray President, Pharmaceuticals Europe

Eddie became responsible for the Group's operations in Europe in January 2008. He joined Beecham in 1988 and, prior to his current appointment, was Senior Vice President and General Manager, Pharmaceuticals UK.



### Julian Heslop

Chief Financial Officer Julian became Chief Financial Officer in April 2005. As head of the finance function he is responsible for activities such as financial reporting and control, tax and treasury, finance systems and insurance. He joined Glaxo Wellcome as Financial Controller in April 1998.



Abbas Hussain President, Emerging Markets Abbas joined GSK in June 2008 from Eli Lilly and Company, where he spent 20 years overseeing markets throughout Europe, Africa/Middle East and Australasia.



Senior Vice President, Global Communications Duncan is responsible for the Group's investor relations, internal and external communications, corporate responsibility and partnerships with communities. He joined Glaxo in 1991 and was Vice President, Global Investor Relations, before appointment to his current position in July 2006.



### **Bill Louv** Chief Information Officer Bill was appointed Chief Information Officer in January 2007. He is responsible for information technology across GSK. Bill joined Glaxo in 1994 as Vice President, Medical Data Sciences. Prior to his current role, Bill was Senior Vice President, R&D Information Technology.



56

### Andrew Witty Chief Executive Officer Andrew was appointed Chief Executive Officer in May 2008. He joined Glaxo UK in 1985. During his career with the company he has held the roles of Managing Director South Africa, Vice President and General Manager Marketing in the USA and Senior Vice President, Asia Pacific. He was appointed President, Pharmaceuticals Europe for GlaxoSmithKline in January 2003.



### Simon Bicknell Senior Vice President. Company Secretary & Corporate Compliance Officer Simon ensures that compliance

and risk management are effectively embedded within the business and oversees corporate governance for the Group. He is also responsible for internal audit and assurance. Simon joined the Corporate Secretariat in 1984. He was appointed Deputy Company Secretary of Glaxo Wellcome in 1995 and Company Secretary of GlaxoSmithKline plc in 2000.

U08350.SUB, DocName: 20-F, Doc: 1, Page: 60

CRC: 21337 EDGAR 2

### Our Corporate Executive Team (CET)





Dan Phelan Chief of Staff

Dan is responsible for Corporate Strategy and Development, IT, HR, Real Estate and Facilities, Environmental Health and Safety, and Global Security. He joined Smith Kline & French in 1981 and previously held the role of Senior Vice President, Human Resources until his appointment as Chief of Staff in May 2008.



#### **David Pulman** President, Global

Manufacturing and Supply David is responsible for the Global Manufacturing and Supply organisation and Global Procurement. He joined Glaxo in 1978. He has broad experience of manufacturing operations having previously led the Primary Supply, European manufacturing, North American manufacturing, Global Logistics and Manufacturing Strategy organisations.

**David Redfern** Chief Strategy Officer David is responsible for proactive exploration of new business opportunities and strategic planning. He began his career with GSK in 1994 in Corporate Development before being appointed Finance Director of Europe Pharmaceuticals in 1999. He was appointed Area Director for Central Europe in 2003 and Northern Europe in 2005.



**Moncef Slaoui** Chairman, Research & Development Moncef leads the Group's drug discovery and development activities. He joined the Group in 1988 and was a key player in

building GSK's vaccines pipeline. In 2003 he was appointed Senior Vice President, Worldwide Business Development until his current appointment in June 2006.



Jean Stéphenne President and General Manager, Biologicals Jean has led GSK's global vaccines business since 1989. Previously he was Vice President of Human Vaccines Research and Development and Production. He joined the company in 1974 as Head of **Bacterial and Viral Vaccines** production. Jean was named . Baron by King Albert II of the Belgians in 2000 in recognition of his leading contribution to R&D and industry in Belgium.



### **Claire Thomas** Senior Vice President, Human Resources

Claire leads the global Human Resources (HR) function. Previously, she oversaw HR in Pharmaceuticals International and in Pharmaceuticals Europe. Claire joined the company in 1996 and was appointed Director of Human Resources for UK Pharmaceuticals in 1997. Claire was honoured as an Outstanding European Woman of Achievement in 2007.



Dan Troy Senior Vice President and General Counsel Dan joined GSK as Senior Vice President and General Counsel in September 2008. Previously he was a Partner at the Washington law firm Sidley Austin LLP and Chief Counsel for the FDA. From 2006-2007 he chaired the America Bar Association's Section of Administrative Law, and was previously adjunct scholar at the American Enterprise Institute in Washington, DC.

57

[E/O]

U08350.SUB, DocName: 20-F, Doc: 1, Page: 61

CRC: 43829 EDGAR 2

### 58

## Corporate governance

### Governance and policy

This section discusses GSK's management structures and governance procedures. The section, together with the Remuneration Report on pages 73 and 90, includes details of how the company applies and complies with the principles and provisions of the Combined Code on Corporate Governance of the Financial Reporting Council (Combined Code) and with US laws and regulation.

### The Board and Corporate Executive Team

The Directors are listed under 'Our Board' on pages 54 to 55.

The Board is responsible for the Group's system of corporate governance and is ultimately accountable for the Group's activities, strategy, risk management and financial performance.

### Independence

The Board considers all its Non-Executive Directors to be independent in character and judgement.

Dr Schmitz served on the Board for more than ten years until his retirement as a Director on 20th May 2009, having been appointed to the Board of Glaxo Wellcome plc on 1st January 1997. During consideration of the Annual Review of Board effectiveness at its meeting in January 2009, the Board concluded that Dr Schmitz remained independent, notwithstanding his length of service. In the opinion of the Board, Dr Schmitz continued to demonstrate the characteristics of independence, such as objectively challenging management and taking part in rigorous debate, while at the same time possessing an outstanding knowledge of the company's business and affairs, together with his experience gained as Chairman of the Audit Committee. In a long cycle investment business, such as GSK, it was considered to be particularly important to have experienced members on the Board. Sir Ian Prosser also considered to be independent in accordance with the recommendations of the Combined Code prior to his retirement from the Board.

When Sir Christopher Gent was appointed to the Board as Deputy Chairman, he was determined by the Board to be independent. Upon taking up the chairmanship of the Board on 1st January 2005, in accordance with the Combined Code, he was excluded from the determination of whether at least half the Board are independent Non-Executive Directors. Sir Christopher Gent is a member of the Remuneration Committee, as permitted by the Combined Code, in light of his independence upon appointment as Chairman.

The Board considers that Professor Sir Roy Anderson, Dr Burns, Mr Culp, Sir Crispin Davis, Sir Deryck Maughan, Mr Murdoch, Dr Podolsky, Mr de Swaan and Sir Robert Wilson are independent in accordance with the recommendations of the Combined Code.

At the date of publication and throughout 2009, a majority of the Board members, excluding the Chairman, were independent Non-Executive Directors.

GSK Annual Report 2009

### Chairman and CEO

Sir Christopher Gent has chaired the company since 1st January 2005 and was Chairman throughout 2009.

Mr Witty is the Chief Executive Officer (CEO). Mr Witty's biographical details can be found on pages 54 and 56. The Chairman leads the Board, and represents the Board to the CEO and other CET members as necessary between Board meetings. The CEO manages the Group and implements the strategy and policies adopted by the Board. The Chairman and the Chairmen of Board Committees communicate regularly with the CEO and other CET members. The division of responsibilities between the role of Chairman and the CEO has been set out in writing, and agreed by the Board.

The CEO is responsible for executive management of the Group and is assisted by the CET. The CET meets at least 11 times per year and otherwise as necessary. The members and their responsibilities are listed under 'Our Corporate Executive Team' (pages 56 to 57).

### Senior Independent Director

Sir Robert Wilson was appointed Senior Independent Director (SID) on 20th May 2009, following Sir Ian Prosser's retirement from the Board on that date. Sir Ian had held the role since January 2005.

### **Board process**

The Board has the authority, and is accountable to shareholders, for ensuring that the Group is appropriately managed and achieves the strategic objectives it sets. The Board discharges those responsibilities through an annual programme of meetings which includes the approval of overall budgetary planning and business strategy. The Board reviews the Group's internal controls and risk management policies and approves its governance structure and code of ethics.

The Board appraises and approves major financing, investment and licensing decisions in excess of defined thresholds. In addition, the Board evaluates and monitors the performance of the Group as a whole. This includes:

- engaging at Board meetings with the CEO, the other Executive Directors and members of the CET as appropriate, on the financial and operating performance of GSK and external issues material to the Group's prospects
- evaluating progress towards the achievement of the Group's financial and business objectives and annual plans
- monitoring, through reports received directly or from various committees, the significant risks facing the Group.

[E/O]

U08350.SUB, DocName: 20-F, Doc: 1, Page: 62



### Corporate governance

The Board has overall responsibility for succession planning for the CEO and the other Executive Directors. The Board has given the CEO broad authority to operate the business of the Group, and the CEO is accountable for, and reports to the Board on, the performance of the business. CET members make regular presentations to the Board on their areas of responsibility, and the Board meets with all the CET members on an annual basis to discuss collectively the Group's strategy.

A primary element of the induction process for new Non-Executive Directors is undertaken by members of the CET, and all Non-Executive Directors are encouraged to have separate informal discussions at their discretion with any CET members.

The Board met six times in 2009, with each member attending as follows:

	Number of meetings held whilst a Board member	Number of meetings attended
Sir Christopher Gent	6	6
Mr A Witty	6	6
Mr J Heslop	6	6
Dr M Slaoui	6	6
Professor Sir Roy Anderson	6	6
Dr S Burns	6	6
Mr L Culp	6	6
Sir Crispin Davis	6	6
Sir Deryck Maughan	6	6
Mr J Murdoch*	4	4
Dr D Podolsky	6	6
Mr T de Swaan	6	6
Sir Robert Wilson	6	6
Sir Ian Prosser*	3	3
Dr R Schmitz*	3	3

<sup>t</sup> Mr James Murdoch was appointed to the Board on 20th May 2009. Sir lan Prosser and Dr Ronaldo Schmitz retired from the Board on 20th May 2009.

In addition to the six scheduled meetings, the Board also met on a quorate basis on six occasions.

### **Business environment development**

To ensure that the Board is kept up-to-date on important matters, including legal, governance and regulatory developments, presentations are made on a regular basis by both external and internal advisers.

In addition, Non-Executive Directors gain greater insight and understanding of the business through visits to Group operational facilities and attendance at various internal management meetings, including CET, Research & Development Executive and Product Marketing Board meetings, on an ad hoc basis.

A customised induction process is conducted for each of the new Non-Executive Directors focusing on their particular experience and taking account of their different backgrounds. This process includes meeting members of the CET and other senior executives and visiting particular operational facilities of the Group.

#### Independent advice

The Board recognises that there may be occasions when one or more of the Directors feel it is necessary to take independent legal and/or financial advice at the company's expense. There is an agreed procedure to enable them to do so.

### Indemnification of Directors

Qualifying third party indemnity provisions (as defined in section 234 of the Companies Act 2006) are in force for the benefit of the Directors and former Directors who held office during 2009.

### **Directors' conflicts of interest**

Directors have a duty to avoid a situation in which they have, or can have, a direct or indirect conflict of interest or possible conflict of interest with the company. The duty applies in particular to the exploitation of any property, information or opportunity, whether or not GSK could take advantage of it. The company's Articles of Association include a general power for the Board to authorise such conflicts. There is no breach of duty if the relevant matter has been so authorised in advance.


The Board has established procedures for handling situational conflicts of interest, which are in line with the best practice guidance issued by the General Counsel 100 Group and in accordance with the company's Articles. It has authorised the Nominations Committee to grant and review periodically, but in any event annually, any potential or actual conflict authorisations. Directors are not counted in the quorum for the authorisation of their own actual or potential conflicts. The Company Secretary minutes the consideration of any conflict. Authorisations granted are recorded by the Company Secretary in a register of conflict authorisations which are noted by the Board at its next meeting. On an ongoing basis, the Directors are responsible for informing the Company Secretary of any new, actual or potential conflicts that may arise or, if there are any changes in circumstances that may affect an authorisation previously given. Even when provided with authorisation, a Director is not absolved from his or her duty to promote the success of the company. If an actual conflict arises post authorisation, the Board will choose to exclude the Director from the relevant information and debate, or suspend the Director from the Board, or, as a last resort, require the Director to resign

#### **Company Secretary**

The Company Secretary is responsible to the Board and is available to individual Directors in respect of Board procedures. The Company Secretary is Mr Simon Bicknell, who was appointed in May 2000. He is a barrister and joined the Group in 1984. He is Secretary to all of the Board Committees except the Remuneration Committee. The Deputy Company Secretary, Mrs Victoria Whyte, was appointed Secretary to the Remuneration Committee with effect from 27th January 2009. She is a solicitor and a Fellow of the Institute of Chartered Secretaries and Administrators.

### **Board Committees**

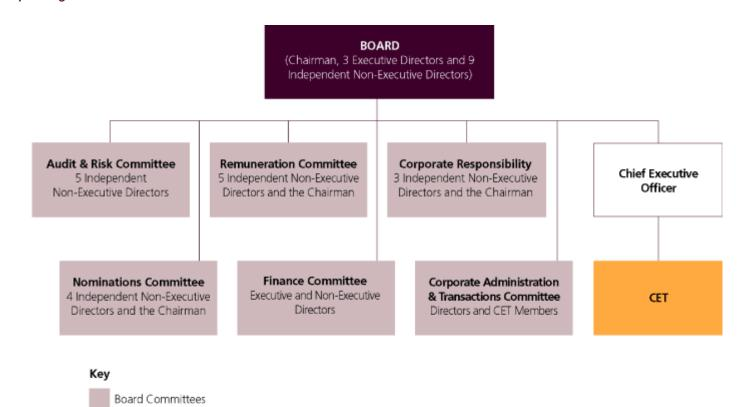
The Board has established a number of committees and provides sufficient resources to enable them to undertake their duties. Executive Directors are not members of the Audit & Risk, Remuneration, Nominations or Corporate Responsibility Committees, although they may be invited to attend meetings. Each Director is a member of the Corporate Administration & Transactions and Finance Committees.



EDGAR 2

60

## Corporate governance Corporate governance framework



Current membership of these Committees is shown in the table below.

Management Committee

	Audit & Risk	Remuneration	Nominations	Corporate Responsibility
Sir Christopher Gent	_	М	С	С
Professor Sir Roy Anderson	М	_	_	_
Dr S Burns	-	-	_	М
Mr L Culp	_	М	М	-
Sir Crispin Davis	_	С	М	-
Sir Deryck Maughan	М	_	М	-
Mr J Murdoch	-	М	-	М
Dr D Podolsky	М	-	_	М
Mr T de Swaan	С	М	-	-
Sir Robert Wilson	M	M	M	

Key: C = Chairman M = Member

[E/O]

U08350.SUB, DocName: 20-F, Doc: 1, Page: 64

CRC: 65274 EDGAR 2

### Corporate governance

Each Committee has written terms of reference which have been approved by the Board. The following is a summary of the role and terms of reference of each Committee. The current full terms of reference of each Committee may be obtained from the Company Secretary.

Committee	Role and Terms of Reference	Membership comprises	No of meetings per year	Committee Report on page
Audit & Risk	Reviews the financial and internal reporting process, the system of internal controls, the identification and management of risks and the external and internal audit process. The Committee also proposes to shareholders the appointment of the external auditors and is directly responsible for their remuneration and oversight of their work.	Independent Non- Executive Directors	≥ 4	67–69
Remuneration	Determines the terms of service and remuneration of the Executive Directors and members of the CET and, with the assistance of external independent advisers, it evaluates and makes recommendations to the Board on overall executive remuneration policy. (The Chairman and the CEO are responsible for evaluating and making recommendations to the Board on the remuneration of Non-Executive Directors.)	Independent Non- Executive Directors and the Chairman	≥ 4	73–90
Nominations	Reviews the structure, size and composition of the Board and appointment of members to the Board and the CET, and makes recommendations to the Board as appropriate. The Committee also monitors the planning of succession to the Board and Senior Management.	Independent Non- Executive Directors and the Chairman	≥2	70
Corporate Responsibility	Provides a Board-level forum for the regular review of external issues that have the potential for serious impact upon the Group's business and reputation. The Committee is also responsible for oversight of GSK's worldwide donations and community support.	Independent Non- Executive Directors and the Chairman	≥3	71
Finance	Reviews and approves, on behalf of the Board, the Annual Report and Form 20-F, and convening of the AGM, together with the preliminary and quarterly statements of trading results. It also approves certain major licensing and capital transactions and changes to the Group's Investment Instrument and Counterparty Limits.	Executive and Non- Executive Directors	As necessary	
Corporate Administration & Transactions	Reviews and approves matters in connection with the administration of the Group's business and certain corporate transactions.	Executive and Non- Executive Directors, CET members and the Company Secretary	As necessary	

GSK Annual Report 2009

[E/O]

U08350.SUB, DocName: 20-F, Doc: 1, Page: 65

CRC: 8026 EDGAR 2

### 62

### Corporate governance

**Evaluation of the Board, Board Committees and Directors** In 2008 the Board commissioned Dr Long of Boardroom Review to act as an independent facilitator for the Board's evaluation process. The actions from this process formed the basis of the Board's internal review process for 2009 namely:

- Identify how to utilise the time spent in Board and Committee meetings more effectively and facilitate further contribution by Non-Executive Directors on a broader range of issues
- Seek to enhance further the Non-Executive Directors' continuing education process beyond their initial induction
- Provide greater visibility to the Board of GSK's executive talent and the management succession planning process.

The Senior Independent Director, Sir Robert Wilson, conducted the 2009 evaluation of the performance of the Chairman, the Board and its Committees and Directors in collaboration with the Committee Chairmen.

The Board evaluation process included a one-to-one interview with each Director. The topics discussed included a variety of aspects associated with Board effectiveness including Board and Committee roles and responsibilities, culture and dynamics, processes and support and individual effectiveness. Feedback from the evaluation was provided in the form of a written report to the Board, which then discussed its findings.

The Chairman of each of the Board Committees undertook separate evaluations and the outcome of each was reported to the respective Committee and the Board.

The Board review concluded that there was a high level of satisfaction with the way in which Mr Witty had grown into the CEO role and with the openess of dialogue between the Executive Directors and Non-Executive Directors. Board members also met separately, without the Chairman being present, to discuss the Chairman's performance and contribution. There was also a high level of confidence in Sir Christopher's Chairmanship of the Board. He had the unanimous and unequivocal support of the other Directors, both Executive and Non-Executive.

The Board and its Committees were believed to be operating effectively at a high level.

The Board agreed the following actions after discussion of the evaluation report:

- Identify how to increase further the amount of Board time devoted to strategic discussion and the indicators of success in delivery of the R&D pipeline
- Devote more time to focused consideration of the company's key risks on an ongoing basis
- Provide the Board with more regular updates and insights into the newly enhanced management succession planning process.

The Board has taken a policy decision to undertake an externally facilitated evaluation process every three years. In the intervening period the review will be facilitated by the SID or the Chairman.

GSK Annual Report 2009

### Dialogue with shareholders

Financial results are announced quarterly.

The company reports formally to shareholders twice a year, when its half-year and full-year results are announced. The full-year results are included in the company's Annual Report which is published for shareholders.

The company now produces an annual Summary which is sent to all shareholders to advise them of the availability of the Annual Report and Notice of Meeting on www.gsk.com. The CEO and CFO give presentations on the full-year results to institutional investors, analysts and the media.

There are normally webcast teleconferences after the release of the first, second and third quarter results for institutional investors, analysts and the media.

The AGM takes place in London, and formal notification is sent to shareholders at least one month in advance. At the Meeting, a business presentation is made to shareholders and all Directors able to attend are available, formally during the AGM, and informally afterwards, for questions. Committee Chairmen ordinarily attend the AGM to respond to shareholders' questions. The entire Board was in attendance at the company's AGM in May 2009, save for Sir Deryck Maughan who was prevented from attending due to urgent business commitments which arose shortly before the meeting. All resolutions at the AGM are decided on a poll as required by the company's Articles of Association. The results of the poll are announced to the London Stock Exchange and posted on the company's website. Details of the 2010 AGM are set out in the section 'Annual General Meeting' (see page 65) and the Notice of AGM is published on the company's website.

To ensure that the Non-Executive Directors are aware of and understand the views of major shareholders about the company, the Board has in place a process focusing on sector-specific issues, as well as general shareholder preferences.

The CEO, CFO and Chairman maintain a dialogue with institutional shareholders on performance, plans and objectives through a programme of regular meetings. Since his appointment as CEO in May 2008, Mr Witty has undertaken an extensive ongoing series of meetings with GSK's institutional shareholders.

The Group's Investor Relations department, with offices in London and Philadelphia, acts as a focal point for contact with investors throughout the year.

The Chairman meets regularly with institutional investors to hear their views and discuss issues of mutual importance and communicates the views of investors to the Board as a whole. The SID is also available to shareholders.

The Chairman of the Remuneration Committee, the Chairman, and the SVP, Human Resources meet annually with major shareholders to discuss executive remuneration policy.

All Non-Executive Directors, including new appointees, are available to meet with major shareholders if requested.

[E/O]

U08350.SUB, DocName: 20-F, Doc: 1, Page: 66



### Corporate governance

### Share capital and control

Details of the company's authorised and issued share capital and the number of shares held in Treasury, as at 31st December 2009, can be found in Note 33 to the financial statements, 'Share capital and share premium account'. GSK's shares are listed on the London Stock Exchange and are also quoted on the New York Stock Exchange (NYSE) in the form of American Depositary shares (ADS). Each ADS represents two Ordinary Shares.

The holders of Ordinary Shares are entitled to receive dividends, when declared, and the company's report and accounts, to attend and speak at General Meetings of the company, to appoint proxies and to exercise voting rights.

There are no restrictions on transfer, or limitations on the holding of Ordinary Shares and no requirements to obtain prior approval to any transfers. No Ordinary Shares carry any special rights with regard to control of the company and there are no restrictions on voting rights. Major shareholders have the same voting rights per share as all other shareholders. There are no known arrangements under which financial rights are held by a person other than the holder of the shares and no known agreements on restrictions on share transfers or on voting rights.

Shares acquired through GSK share schemes and plans rank equally with the other shares in issue and have no special rights. The trustees of the company's Employee Share Ownership Plan (ESOP) trusts have waived their rights to dividends on shares held by the ESOP trusts.

#### Change of control and essential contracts

The company does not have contracts or other arrangements which individually are essential to the businesses nor is it party to any significant agreements that would take effect, alter or terminate upon a change of control following a takeover bid.

The company does not have agreements with any Director or Officer that would provide compensation for loss of office or employment resulting from a takeover, except that provisions of the company's share plans may cause options and awards granted under such plans to vest on a takeover. Details of the termination provisions in the company's framework contracts for Executive Directors are given on page 81.

### Interests in voting rights

Other than as stated below, as far as the company is aware, there are no persons with significant direct or indirect holdings in the company. Information provided to the company pursuant to the Financial Services Authority's (FSA) Disclosure and Transparency Rules (DTRs) is published on a Regulatory Information Service.

At 19th February 2010, the company had received notifications in accordance with the FSA's DTRs of the following notifiable interests, in the voting rights in the company's issued share capital:

	No . of shares	Percentage of issued capital (%)*
BlackRock, Inc.	334,849,249	6.45
Legal & General Group Plc	217,546,535	4.19

\* Percentage of Ordinary Shares in issue, excluding Treasury shares as at 19th February 2010.

The Bank of New York Mellon is the Depositary for the company's ADS, which are listed on the New York Stock Exchange. Ordinary Shares representing the company's ADR program, which are managed by the Depositary, are registered in the name of BNY (Nominees) Limited. Details of the number of Ordinary Shares held by the Depositary can be found on page 177.

The company has not acquired or disposed of any interests in its own shares during the period under review. Details of shares purchased in prior years, those cancelled, and those held as Treasury shares are disclosed in Note 33 to the financial statements 'Share capital and share premium account'.

### **Directors and Officers**

The interests of Directors and Officers and their connected persons in the issued share capital of the company are given in the Remuneration Report (pages 73 to 90).

The rules about the appointment and replacement of Directors are contained in the company's Articles of Association. The company's Articles must be approved by shareholders in accordance with the legislation in force from time to time.

The Articles provide that Directors may be appointed by an ordinary resolution of the members or by a resolution of the Directors, provided that, in the latter instance, a director appointed in this way retires at the first AGM following his appointment.

The Articles also provide that Directors should be subject to reelection at the AGM at intervals of three years or annually if they have held office for a continuous period of nine years or more. The company's members may remove a director by passing an ordinary resolution of which special notice has been given, or by passing a special resolution. A Director may automatically cease to be a Director if:

- · he becomes bankrupt or compounds with his creditors generally
- he ceases to be a Director by virtue of the Companies Acts or the Articles
- he is suffering from mental ill health
- he has missed Directors' meetings for a continuous period of six months without permission and the Board resolves that he shall cease to be a Director
- he is prohibited from being a Director by law
- he resigns
- he offers to resign and the Board accept that offer, or
- all other Directors (being at least three in number) require him to resign.

[E/O]

U08350.SUB, DocName: 20-F, Doc: 1, Page: 67



### 64

### Corporate governance

### Articles of Association

The powers of the Directors are determined by UK legislation and the company's Articles of Association. The Articles may be amended by a special resolution of the members. The Directors may exercise all the company's powers provided that the Articles or applicable legislation do not stipulate that any such powers must be exercised by the members. The Directors have been authorised to issue and allot Ordinary Shares under current Article 10. The power under current Article 10 and the authority for the company to make purchases of its own shares are subject to shareholder authorities which are sought on an annual basis at the AGM. Any shares purchased by the company may be cancelled or held as Treasury shares.

### Share buy-back programme

A £12 billion programme of share repurchases commenced in July 2007. Shares costing £6.2 billion have been repurchased under this programme. No repurchases were made during 2009, and the company does not expect to make any significant repurchases in 2010. The programme covered purchases by the company of shares for cancellation or to be held as Treasury shares, in accordance with the authority renewed by shareholders at the AGM in May 2009, when the company was authorised to purchase a maximum of just under 519 million shares. Details of shares purchased in prior years, those cancelled, and those held as Treasury shares are disclosed in Note 33 to the financial statements 'Share capital and share premium account'.

The exact amount and timing of any future purchases, and the extent to which repurchased shares will be held as Treasury shares rather than being cancelled, will be determined by the company and is dependent on market conditions and other factors.

Donations to political organisations and political expenditure With effect from 1st January 2009, to ensure a consistent approach to political contributions across the Group, GSK introduced a global policy to stop voluntarily all political contributions.

2009	2008
Political donations to:	£
EU political organisations –	
Non-EU political organisations	
comprising:	
USA –	319,000
Canada –	28,000
	347,000

Prior to the introduction of the Group's new approach to political contributions, the USA was the largest recipient of political donations. In line with US law, the corporate donations were not made at a federal level, but only to candidates and political parties at the state and local levels. In 2008, GSK supported those candidates who sought an environment that appropriately rewarded high-risk, high-investment industries.

The situation was similar in Canada, and in the Rest of the World donations were very rare and of low value.

GSK Annual Report 2009

Notwithstanding the new policy, the company continues to support a GSK Political Action Committee (PAC) for employees in the USA which gives political donations. A PAC is an employee organisation which allows employees to contribute to a fund for political donations. Employees decide upon the recipients of the PAC donations. In 2009, a total of £540,551 (£539,359 in 2008) was donated to political organisations by the GSK PAC.

At the AGM in May 2001, shareholders first authorised the company to make donations to EU political organisations and to incur EU political expenditure, under the provisions of the Political Parties, Elections and Referendums Act 2000, of up to £100,000 each year. This authority has since been renewed annually. The law requires companies to continue to obtain shareholder approval before they can make donations to EU political organisations or incur EU political expenditure. However, the company does not make and does not intend to make donations to political parties or independent election candidates, nor does it make any donations to EU political organisations or incur EU political expenditure.

The definitions of political donations, political expenditure and political organisations used in the legislation are very wide. In particular, the definition of EU political organisations may extend to bodies such as those concerned with policy review, law reform, the representation of the business community and special interest groups such as those concerned with the environment, which the company and its subsidiaries might wish to support. As a result, the definitions may cover legitimate business activities not in the ordinary sense considered to be political donations or political expenditure. Such activities are not designed to support any political party or independent election candidate. The authority which the Board has sought annually is a precautionary measure to ensure that the company and its subsidiaries do not inadvertently breach the legislation.

[E/O]

U08350.SUB, DocName: 20-F, Doc: 1, Page: 68



### Corporate governance

### **Annual General Meeting**

The AGM will be held at 2.30pm on Thursday, 6th May 2010 at The Queen Elizabeth II Conference Centre, Broad Sanctuary, Westminster, London SW1P 3EE. The business to be transacted at the meeting will include:

- Receiving and adopting GlaxoSmithKline's 2009 Annual Report
- Approving the 2009 Remuneration Report The Remuneration Report on pages 73 to 90 sets out the remuneration policies operated by GlaxoSmithKline and disclosures on Directors' remuneration, including those required by the Companies Act 2006 and The Large and Medium-sized Companies and Groups (Accounts and Reports) Regulations 2008. A resolution will be proposed to approve the Remuneration Report.
- Retirement and re-election of Directors Dr Stephanie Burns, Mr Julian Heslop, Sir Deryck Maughan, Dr Daniel Podolsky and Sir Robert Wilson will each retire and offer themselves for re-election to the Board under current Article 85 of the company's Articles of Association.
- **Re-appointment and remuneration of auditors** Resolutions will be proposed to authorise the Audit & Risk Committee to re-appoint PricewaterhouseCoopers LLP as auditors and to determine their remuneration.
- Special business

The company will seek authority to:

- make donations to EU political organisations and incur EU political expenditure, each capped at £50,000
- · allot Ordinary Shares in the company
- give the Directors authority to disapply pre-emption rights when allotting new shares in connection with rights issues or otherwise up to a maximum of 5% of the current issued share capital and purchase its own Ordinary Shares up to a maximum of just under 10% of the current issued share capital
- exempt the auditors from having to state the name of their senior statutory auditor for the company in GSK's Annual Report
- reduce the notice required to call a general meeting to not less than 14 clear days
- amend the company's Articles of Association in line with the Companies Act 2006, the Shareholder Rights Directive and to include a limit on annual fees paid to Directors.

Shareholders are entitled to appoint one or more proxies to attend the AGM and to speak and vote on their behalf provided that, in the event that a single shareholder appoints multiple proxies, each proxy is appointed to exercise the rights attached to a different share or shares held by that member.

Details on how to appoint or be appointed a corporate representative or proxy can be found on page 194. The Notice of AGM will be published on the company's website.

### Internal control framework

The Board recognises its responsibility to present a balanced and understandable assessment of the Group's position and prospects.

The Board has accountability for reviewing and approving the adequacy and effectiveness of internal controls operated by the Group, including financial, operational and compliance controls and risk management. The Board has delegated responsibility for such review to the Audit & Risk Committee, which receives regular reporting aligned with GSK's Assurance Programme. It is the responsibility of management, through the CET, to implement Board policies on risk and control. The CET is responsible for identifying, approving, monitoring and enforcing key policies that go to the heart of how the Group conducts business. The internal control framework includes central direction, resource allocation and risk management of the key activities of research and development, manufacturing, marketing and sales, legal, human resources, information systems and financial practice. As part of this framework, there is a comprehensive planning system with an annual budget approved by the Board. The results of operating units are reported monthly and compared with the budget. Forecasts are prepared regularly during the year.

The Group also has in place established procedures to identify and consolidate reporting entities. The Group's control activities include policies and practices covering appropriate authorisation and approval of transactions, application of financial reporting standards and reviews of significant judgements and financial performance.

Extensive financial, regulatory and operational controls, procedures and risk activities are reviewed by the Group's internal auditors. Responsibility, however, is clearly delegated to local business units, supported by a regional management structure. These principles are designed to provide an environment of central leadership coupled with local operating autonomy as the framework for the exercise of accountability and control within the Group.

The Group also attaches importance to clear principles and procedures designed to achieve appropriate accountability and control. A Group policy, 'Risk Management and Legal Compliance', mandates that business units establish processes for managing and monitoring risks significant to their businesses and the Group.

The internal control framework also relies on the following for overseeing and reporting risk and compliance issues.

### **Risk Oversight and Compliance Council (ROCC)**

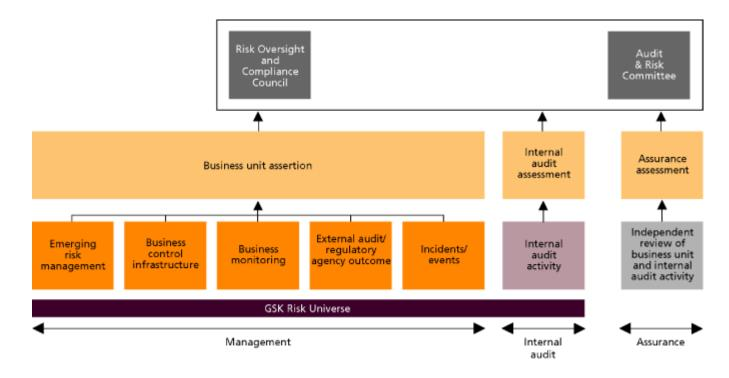
The ROCC is a council of senior executives authorised by the Board to assist the Audit & Risk Committee oversee the risk management and internal control activities of the Group. Membership comprises several CET members and some of the heads of departments with internal control, risk management, assurance, audit and compliance responsibilities.

The ROCC meets on a regular basis to review and assess significant risks and their mitigation plans and provide oversight of internal controls to ensure compliance with applicable laws, regulations and internal GSK policies. The ROCC, responding to the Group policy referred to above, has provided the business units with a framework for risk management and upward reporting of significant risks. Mitigation planning and identification of a manager with overall responsibility for management of any given risk is a requirement.

GSK Annual Report 2009

66

### Corporate governance



### **Risk Management and Compliance Boards (RMCBs)**

RMCBs have been established in each of the major business units. Membership often comprises members of the senior executive team of the respective business unit, augmented by specialists where appropriate. The RMCBs oversee management of all risks that are considered important for their respective business units, including those risks that are designated as significant to GlaxoSmithKline as a whole, thus increasing the number of risks that are actively managed across the Group.

Each business unit and corporate function must periodically review the significant risks facing their businesses. This review should include identifying operational risks, legal compliance risks and risks to the achievement of strategic goals and objectives. The review must occur at least annually, should be embedded within, and aligned with, the annual planning process to ensure that significant risks are identified with changes in management direction and the external environment.

### Assurance

In 2009, an Assurance Programme was implemented to further enhance governance and provide an independent assessment of governance, risk management and control processes for the organisation. Within GSK this comprises four main elements:

### Internal Audit

GSK's Internal Audit group has responsibility for independently assessing the adequacy and effectiveness of the management over significant risk areas and reporting it to the Audit & Risk Committee in line with an agreed annual Assurance Plan. GSK's internal audit functions have undergone significant transformation as the four global audit functions (Group Internal Audit, Manufacturing Internal Audit, R&D Internal Audit, and Environment, Health, Safety and Sustainability Internal Audit) have been consolidated into a single organisation under the leadership of the Head of Audit and Assurance. The Head of Audit and Assurance reports to GSK's Company Secretary & Corporate Compliance Officer with a separate reporting responsibility to the Chairman of the Audit & Risk Committee.

GSK Annual Report 2009

This new alignment of the global audit functions further strengthens GSK's governance model by affording the Internal Audit group greater independence, reduces fragmentation among global audit functions and provides a direct reporting line from the Internal Audit group to GSK's Company Secretary & Corporate Compliance Officer and to the Chairman of the Audit & Risk Committee to ensure significant issues are escalated in a timely manner. This has helped eliminate overlaps, gaps and potential for over/under auditing that existed in the previous structure.

It also provides a clear platform for developing a common approach to the conduct of internal audits which helps ensure consistency and that audit activities are performed in the most efficient and effective way.

#### Assurance reporting

Assurance reporting to the Audit & Risk Committee will follow a structured programme integrating reporting from business units, Assurance and Internal Audit.

Business units and corporate functions are required to present reports annually to the ROCC and Audit & Risk Committee that detail its risk management and compliance approach, providing a balanced assessment of the status of internal controls over key risks, and highlighting any significant compliance issues. Management must oversee risks that are considered important for their respective business units, including those risks that are designated as significant to the Group. Information regarding the controls in place to manage these risks will be provided to assure the Audit & Risk Committee that these risks are adequately managed within the internal control framework.

Internal Audit reports to the Audit & Risk Committee at the same time as the business unit and provides an independent assessment of whether adequate controls are in place to manage significant risks.

[E/O]

U08350.SUB, DocName: 20-F, Doc: 1, Page: 70



### Corporate governance

When issues or control deficiencies are identified, Internal Audit recommends processes for improvement. GSK managers develop corrective action plans to eliminate the causes of non-compliance and address gaps in internal controls. Internal Audit tracks these plans to completion and reports results to senior management and the Audit & Risk Committee.

Significant compliance issues and internal audit results are escalated to the Audit & Risk Committee at the earliest opportunity.

#### Risk management

The Group's risk management programme extends beyond the legal and regulatory issues and considers the Group's overall strategy and changes in the external environment. Furthermore, risk management principles are embedded within management practices and are part of the business strategy and objectives setting process.

For details of risks affecting the Group, see 'Risk factors' on pages 43 to 47 and Note 44 to the financial statements, 'Legal proceedings'.

### Strategic Risk Evaluations (SREs)

SREs are a new approach to delivering enterprise-wide assurance on significant issues facing GSK and are conducted by our assurance teams in partnership with the business. The approach is designed to evaluate areas where there is an incomplete understanding of risk, and enable the development and implementation of appropriate mitigation plans. Each SRE is sponsored by a CET member or 'risk owner' with oversight for each SRE provided by the ROCC.

### **Corporate Ethics & Compliance (CEC)**

The ROCC is also supported by the CEC department, which is responsible for supporting the development and implementation of practices that facilitate employees' compliance with laws and Group policy. The department provides assistance to help employees meet high ethical standards and comply with applicable laws and regulations and corporate responsibility.

The thrust of the Group's compliance effort is due diligence in preventing and detecting misconduct or non-compliance with law or regulation by promoting ethical behaviour, compliance with all laws and regulations, corporate responsibility at all levels and effective compliance systems.

The CEC department is managed by the Company Secretary & Corporate Compliance Officer, who reports directly to the CEO. The Company Secretary & Corporate Compliance Officer chairs the ROCC and provides summary reports on the ROCC's activities and the Group's significant risks to the CET and the Audit & Risk Committee on a regular basis. The Corporate Compliance Officer's direct reporting line to the Audit & Risk Committee provides a mechanism for bypassing the executive management should the need ever arise.

#### Effectiveness of controls

The internal control framework has been in operation for the whole of the year under review and continues to operate up to the date of approval of this report. The system of internal controls is designed to manage rather than eliminate the risk of not achieving business objectives, and can only provide reasonable and not absolute assurance against material misstatement or loss.

The Audit & Risk Committee receives reports on areas of significant risk to the Group and on related internal controls. Following consideration of these reports and those received via the Assurance framework, the Audit & Risk Committee reports annually to the Board on the effectiveness of controls. There are areas of the Group's business where it is necessary to take risks to achieve a satisfactory return for shareholders, such as investment in R&D and in acquiring new products or businesses. In these cases, it is the Group's objective to apply its expertise in the prudent management rather than elimination of risk. The Directors' review relates to the company and its subsidiaries and does not extend to material associated undertakings, joint ventures or other investments.

The Board, through the Audit & Risk Committee, has reviewed the assessment of risks and the internal control framework that operates in GlaxoSmithKline and has considered the effectiveness of the system of internal control in operation in the Group for the year covered by this report and up to the date of its approval by the Board. The process followed by the Board in reviewing the system of internal control saccords with the guidance on internal control issued by the Turnbull Committee.

# **Committee reports**

Board Committees report regularly to the Board on the performance of the activities they have been assigned.

Audit & Risk Committee Report



Tom de Swaan Audit & Risk Committee Chairman

Members	Committee member since	Attendance at full meetings during 2009
Mr T de Swaan (Chairman from 1st September 2006)	1st January 2006	6/6
Professor Sir Roy Anderson	20th May 2009	2/3
Sir Deryck Maughan	21st January 2005	5/6
Dr D Podolsky	1st January 2007	5/6
Sir Robert Wilson	12th December 2003	6/6
Sir Ian Prosser*	27th December 2000	3/3
Dr R Schmitz*	27th December 2000	3/3

\* Sir Ian Prosser and Dr Schmitz retired from the Board on 20th May 2009.

In addition to the six scheduled meetings, the Committee also met on a quorate basis on five occasions.

67

[E/O]

U08350.SUB, DocName: 20-F, Doc: 1, Page: 71

CRC: 61362 EDGAR 2 Phone

# 68 Corporate governance

Other attendees at Committee meetings:

- CEO
- CFO
- Chairman
- General Counsel
- Head of Audit & Assurance
- Company Secretary & Corporate Compliance Officer
- Head of Global Internal Audit, as appropriate

External Auditors.

The Committee's main responsibilities include:

- Reviewing the corporate accounting and financial reporting
   process
- · Monitoring the integrity of the financial statements
- Evaluating the system of internal control and identifying and managing risks, including in relation to the financial reporting process and the preparation of consolidated accounts
- Overseeing activities of each of the Group's compliance and audit functions and overseeing compliance with laws, regulations and ethical codes of practice.

The Committee's oversight role requires it to address regularly the relationships between management and the internal and external auditors and understand and monitor the reporting relationships and tiers of accountability between them.

The Committee receives regular reports from members of the CET and senior managers covering the key risk management and compliance activities of the Group, including those covering R&D, manufacturing, sales and marketing and corporate functions. Further details of the reporting framework to the Committee are set out on pages 65 to 67 'Internal control framework'.

In December 2009 the Committee's terms of reference were amended to reflect its role in overseeing the identification and management of risk under the new assurance-based audit framework referred to on pages 66 to 67. At the same time the name of the Audit Committee was changed to the Audit & Risk Committee.

### Qualifications of Audit & Risk Committee Members

Committee members, with the exception of Professor Sir Roy Anderson and Dr Podolsky, bring considerable financial and accounting experience to the Committee's work. Members have past employment experience in either finance or accounting roles or comparable experience in corporate activities. Professor Sir Roy and Dr Podolsky's backgrounds as world renowned medical scientists and researchers enable them to bring scientific expertise to the Committee's deliberations.

	Financial & accounting experience
Mr Tom de Swaan	Chief Financial Officer of ABN AMRO until
	31st December 2005
	• Determined by the Board to be the Audit
	Committee Financial Expert, as defined by
	the Sarbanes Oxley Act of 2002 (Sarbanes-
<u></u>	Oxley)
Sir Deryck Maughan	• A Partner of Kohlberg Kravis Roberts & Co.
	(KKR) and Chairman of KKR Japan
	Former Chairman & CEO of Citigroup     International and Vice Chairman of Citigroup
	International and Vice Chairman of Citigroup Inc.
	Former Chairman and Co-Chief Executive
	Officer of Salomon Smith Barney
	Former Chairman and Chief Executive Office
	of Salomon Brothers Inc.
Sir Robert Wilson	Economist, and former Non-Executive
	Chairman of The Economist Group
	Chairman of BG Group plc
	Retired from Rio Tinto in 2003 where he held
	Senior Management positions culminating in
	his appointment as Executive Chairman
	Scientific expertise
Professor Sir Roy	<ul> <li>A world renowned medical scientist with</li> </ul>
Anderson	advanced knowledge of infectious disease
	epidemiology
	Professor of Infectious Disease Epidemiology in the Faculty of Madising Imperial Callege
	in the Faculty of Medicine, Imperial College,
	<ul><li>Fellow of the Royal Society</li></ul>
	<ul> <li>Foreign Associate Member of the Institute of</li> </ul>
	Medicine at the US National Academy of
	Sciences
	Foreign Associate Member of the French
	Academy of Sciences
	• Former Rector of Imperial College, London
	• Former Chief Scientific Adviser at the Ministr
	of Defence in the UK
Dr Daniel Podolsky	• A world renowned researcher with advanced
	knowledge of underlying mechanisms of
	disease and new therapies for gastrointesting
	disorders
	<ul> <li>President of the University of Texas</li> </ul>
	Southwestern Medical Centre and Professor
	of Internal Medicine
	Member, Institute of Medical/National
	Academy of Sciences
	Former Mallinckrodt Professor of Medicine, Henverd Medical School
	Harvard Medical School
	Former Chief Academic Officer, Partners
	Healthcare

[E/O]

U08350.SUB, DocName: 20-F, Doc: 1, Page: 72 Description: GSK CRC: 44066 EDGAR 2

### Corporate governance

In 2009, the Committee worked to a structured programme of activities, with standing items that the Committee is required to consider at each meeting together with other matters focused to coincide with key events of the annual financial reporting cycle:

External auditors	reported on all critical accounting policies, significant judgements and practices used by the Group, alternative accounting treatments which had been discussed with management and their resultant conclusion, material written communications with management and any restrictions on access to information	
CFO	reported on the financial performance of the company and on technical financial and accounting matters	
General Counsel	reported on material litigation	
Company Secretary & Corporate Compliance Officer	reported on corporate governance and on the activities undertaken by the ROCC	
Heads of audit and assurance and the Group's compliance and audit groups	the majority of the Heads of these groups reported on their audit scope, annual coverage, audit resources and on the results of audits conducted throughout the year	
Company Secretary, as Chairman of the Disclosure Committee	reported on matters that affected the quality and timely disclosure of financial and other material information to the Board, to the public markets and to shareholders. This enabled the Committee to review the clarity and completeness of the disclosures in the published annual financial statements, interim reports, quarterly and preliminary results announcements and other formal announcements relating to financial performance prior to approval by the Board.	

The Audit & Risk Committee, management, internal auditors and the full Board work together to ensure the quality of the company's corporate accounting and financial reporting. The Committee serves as the primary link between the Board and the external and internal auditors. This facilitates the necessary independence from management and encourages the external and internal auditors to communicate freely and regularly with the Committee. In 2009, the Committee met both collectively and separately with the external auditors and the Head of Audit and Assurance, and the Corporate Compliance Officer without members of management being present. The Committee has primary responsibility for making a recommendation to shareholders on the appointment, reappointment and removal of the external auditors by annually assessing the qualifications, expertise, resources and independence of the external auditors and the effectiveness of the audit process.

In evaluating the effectiveness of the audit process prior to making a recommendation on the re-appointment of the external auditors, the Committee reviews the effectiveness of their performance against criteria which it agrees, in conjunction with management, at the beginning of each year's audit. As part of this process, the Committee considers feedback on the prior year's external audit gathered through a survey facilitated by the auditors' client service review team, which is independent of the engagement team that undertook the audit work. The survey seeks feedback from a number of sources, including certain members of the Board who were involved in the audit process and the financial management team at corporate and business unit level.

Before agreeing the audit fee proposed by the external auditors the Committee considers cost comparisons to ensure that it is fair and appropriate for GSK. There are no contractual obligations that restrict the Committee's capacity to recommend a particular firm as external auditors to the Group. PricewaterhouseCoopers LLP have remained in place as auditors since the Group's inception in December 2000.

In making its assessment, the Committee considers papers which detail the relevant UK legislative, regulatory and professional requirements relating to external auditors and evaluates reports from the external auditors on their compliance with the requirements, on the safeguards that have been established and on their own internal quality control procedures. Consideration is also given by the Committee to the need to include the risk of the withdrawal of the external auditors from the market in its risk evaluation and planning.

Where the external auditors provide non-audit services, the Committee ensures that auditor objectivity and independence are safeguarded by a policy requiring pre-approval by the Committee for such services. These services may include audit services, audit-related services, tax services and other services. Preapproval is detailed as to the particular service or categories of services, and is subject to a specific budget.

The external auditors and management report regularly to the Committee regarding the extent of services provided in accordance with this pre-approval and the fees for the services performed. The Committee may also pre-approve additional services on a case-by-case basis. Expenditure on audit and nonaudit services is set out in Note 9 to the financial statements, 'Operating profit'.

The guidelines set out in the company's policy on engaging the external auditors to provide non-audit services include ascertaining that: the skills and experience of the external auditors make them a suitable supplier of the non-audit services; adequate safeguards are in place so that the objectivity and independence of the audit are not threatened or compromised; and the fee levels relative to the annual audit fee are within the limits set by the Committee.

The company also has well-established policies, including a Code of Ethics, which is available on its website, and a help-line facility for the reporting and investigation of unlawful conduct. No waivers to the Code were made in 2009.

GSK Annual Report 2009

69

U08350.SUB, DocName: 20-F, Doc: 1, Page: 73 Description: GSK



70

# Corporate governance

### Nominations Committee Report



# Sir Christopher Gent

Nominations Committee Chairman

Members	Committee member since	Attendance at full meetings during 2009
Sir Christopher Gent	9th December 2004	5/5
(Chairman from		
1st January 2005)		
Mr L Culp	28th March 2008	5/5
Sir Crispin Davis	9th July 2009	2/2
Sir Deryck Maughan	9th July 2009	2/2
Sir Robert Wilson	28th March 2008	5/5
Sir Ian Prosser*	27th December 2000	2/2
(Committee Chairman		
February-December 2003)		
Dr R Schmitz*	17th May 2004	2/2

\* Sir Ian Prosser and Dr Schmitz retired from the Board on 20th May 2009.

Other attendees at Committee meetings:

- CEO
- Chief of Staff
- Head of HR
- Company Secretary
- · where relevant, appropriate external advisers.

The Committee's main responsibilities include proposing the appointment of Board and Committee members.

During 2009, the Committee's main focus was on the recruitment of new Non-Executive Directors to refresh the Board and on the appointment of a new Head of North American Pharmaceuticals.

When recruiting Non-Executive Directors, the Committee considers the particular skills, knowledge and experience that would benefit the Board most significantly for each appointment. Broad selection criteria are used which focus on achieving a balance between the representation of European, UK and US markets, and having individuals with CEO experience and skills developed in various sectors and specialities. During 2009, particular focus was placed upon recruiting replacements for Sir lan Prosser and Dr Ronaldo Schmitz who retired at the AGM in 2009. The Committee recommended the appointment of Mr James Murdoch as a Non-Executive Director.

GSK Annual Report 2009

The process continues into 2010, with the Committee placing emphasis on candidates who are current CEOs or have financial expertise. Professional search agencies are engaged specialising in the recruitment of high calibre Non-Executive Directors. Dossiers of potential Non-Executive appointees are provided to the Committee and candidates are shortlisted for interview on merit and against objective criteria after considering their relevant qualifications.

When appointing new Executive Directors or CET members, the Committee considers the skills, knowledge and experience required for the particular executive position. The Committee will consider potential external and internal candidates before recommending to the Board to approve the new appointment. All new Directors offer themselves for election at the company's next AGM. Their appointments are announced publicly.

Ms Deirdre Connelly was appointed President, North America Pharmaceuticals on 9th February 2009 and also became a member of the CET.

On the Committee's recommendation, the Board approved the following changes which took effect on the retirement of Sir Ian Prosser and Dr Schmitz from the Board at the conclusion of the AGM in May 2009: Sir Robert Wilson replaced Sir Ian as the SID, Sir Crispin Davis replaced Sir Robert as the Chairman of the Remuneration Committee, Professor Sir Roy Anderson became a member of the Audit & Risk Committee, Mr de Swaan stepped down from the Corporate Responsibility Committee and became a member of the Remuneration Committee, Mr Murdoch became a member of the Corporate Responsibility Committee. In addition, on the Committee's recommendation, the Board approved the appointment of Sir Crispin and Sir Deryck Maughan as members of the Nominations Committee with effect from 9th July 2009. The Committee also recommended and the Board approved the appointment of Mr Murdoch as a member of the Remuneration Committee with effect from 9th July 2009.

# **Remuneration Report**

The Remuneration Report can be found on pages 73 to 90.

U08350.SUB, DocName: 20-F, Doc: 1, Page: 74 Description: GSK



71

# Corporate governance

# Corporate Responsibility Committee Report



Sir Christopher Gent Corporate Responsibility Committee Chairman

Members	Committee member since	Attendance at full meetings during 2009
Sir Christopher Gent (Chairman from 1st January 2005)	9th December 2004	5/5
Dr S Burns	6th December 2007	5/5
Mr J Murdoch	20th May 2009	2/2
Dr D Podolsky	1st July 2006	4/5
Sir Ian Prosser*	17th May 2004	2/3
Mr T de Swaan*	1st July 2006	3/3

\* Sir lan Prosser retired from the Board on 20th May 2009 and Mr de Swaan also ceased to be a member of the Committee on that date.

Other attendees at Committee meetings may include:

- CEO
- General Counsel
- Head of Corporate Communications & Community Partnerships
- Head of Corporate Responsibility
- Company Secretary.

To augment GSK's engagement with stakeholder opinion, in March 2009 Ms Sophia Tickell was appointed as an independent external adviser to the Committee. Ms Tickell is the Director of the Pharma Futures Series which aims to align better societal and shareholder value, and she chairs the International Advisory Group of the Medicines Transparency Alliance. Ms Tickell attends the meetings of the Committee and advises the company in this capacity.

The main responsibilities of the Corporate Responsibility Committee are set out on page 61. The Committee has a rolling agenda and receives reports from the members of the CET and senior managers to ensure that progress on meeting GSK's Corporate Responsibility Principles is reviewed. Five Principles: access to medicines; standards of ethical conduct; research and innovation; employment practices; and global community partnerships are reviewed annually. Other Principles are discussed at least once every two years. The Committee also reviews and approves the Corporate Responsibility Report. During the year the Committee reviewed areas including:

- pandemic 'flu, including access to vaccine and antiviral medicine in developing countries
- access and pricing of medicines in developing countries
- R&D on diseases of the developing world and a patent pool
- · community partnerships and investment
- humanitarian donations
- sales and marketing practices including harmonisation of GSK Codes of Practice
- disclosure of payments to healthcare professionals
- communication of clinical trial results
- use of animals in research
- employment practices including diversity and inclusion
- employee wellbeing
- employee relations including consultation arrangements and employment litigation in the USA
- supply chain management
- climate change, energy use reduction and manufacturing efficiency
- data privacy
- corruption prevention.

GSK publishes a comprehensive Corporate Responsibility Report.

## The Combined Code

Throughout 2009, the company complied with the provisions and applied the Main Principles of Section 1 of the Combined Code, except as regards an aspect of the following provision:

 D.2.3 – The chairman should arrange for the chairmen of the audit, remuneration and nomination committees to be available to answer questions at the AGM and for all directors to attend.

The entire Board was in attendance at the company's AGM in May 2009, save for Sir Deryck Maughan who was prevented from attending due to urgent business commitments which arose shortly before the meeting. He therefore needed to convey his apologies for absence.

# US law and regulation

A number of provisions of US law and regulation apply to GSK because the company's shares are quoted on the NYSE in the form of ADS.

### **NYSE rules**

In general, the NYSE rules permit the company to follow UK corporate governance practices instead of those applied in the USA, provided that the company explains any significant variations. This explanation is contained in the company's Form 20-F filing, which can be accessed from the Securities and Exchange Commission's (SEC) EDGAR database or via the company's website. NYSE rules that came into effect in 2005 require the company to file annual and interim written affirmations concerning the Audit & Risk Committee and the company's statement on significant differences in corporate governance.

[E/O]

U08350.SUB, DocName: 20-F, Doc: 1, Page: 75 Description: GSK



### 72

# Corporate governance

Sarbanes-Oxley Act of 2002 Following a number of corporate and accounting scandals in the USA, Congress passed the Sarbanes-Oxley Act of 2002. Sarbanes-Oxley is a wide ranging piece of legislation concerned largely with financial reporting and corporate governance.

As recommended by the SEC, GSK has established a Disclosure Committee. The Committee reports to the CEO, the CFO and to the Audit & Risk Committee. It is chaired by the Company Secretary and the members consist of senior managers from finance, legal, compliance, corporate communications and investor relations.

External legal counsel and the external auditors are invited to attend its meetings periodically. It has responsibility for considering the materiality of information and, on a timely basis determining the disclosure of that information. It has responsibility for the timely filing of reports with the SEC and the formal review of the Annual Report and Form 20-F. In 2009, the Committee met 6 times.

Sarbanes-Oxley requires that the Annual Report contains a statement as to whether a member of the company's Audit & Risk Committee is an Audit Committee Financial Expert as defined by Sarbanes-Oxley. For a summary regarding the Board's judgement on this matter, refer to page 68. Additional disclosure requirements arise under section 302 and section 404 of Sarbanes-Oxley in respect of disclosure controls and procedures and internal control over financial reporting.

Section 302: Corporate responsibility for financial reports Sarbanes-Oxley also introduced a requirement for the CEO and the CFO to complete formal certifications, confirming that:

- they have each reviewed the Annual Report and Form 20-F
- based on their knowledge, it contains no material misstatements or omissions
- based on their knowledge, the financial statements and other financial information fairly present, in all material respects, the financial condition, results of operations and cash flows as of the dates, and for the periods, presented in the Annual Report and Form 20-F
- they are responsible for establishing and maintaining disclosure controls and procedures that ensure that material information is made known to them, and have evaluated the effectiveness of these controls and procedures as at the yearend, the results of such evaluation being contained in the Annual Report and Form 20-F
- they are responsible for establishing and maintaining internal control over financial reporting that provides reasonable assurance regarding the reliability of financial reporting and the preparation of financial statements for external purposes in accordance with generally accepted accounting principles
- they have disclosed in the Annual Report and Form 20-F any changes in internal controls over financial reporting during the period covered by the Annual Report and Form 20-F that have materially affected, or are reasonably likely to affect materially, the company's internal control over financial reporting
- they have disclosed, based on their most recent evaluation of internal control over financial reporting, to the external auditors and the Audit & Risk Committee, all significant deficiencies and material weaknesses in the design or operation of internal controls over financial reporting which are reasonably likely to affect adversely the company's ability to record, process, summarise and report financial information, and any fraud (regardless of materiality) involving persons that have a significant role in the company's internal control over financial reporting.

The Group has carried out an evaluation under the supervision and with the participation of the Group's management, including the CEO and CFO, of the effectiveness of the design and operation of the Group's disclosure controls and procedures as at 31st December 2009.

There are inherent limitations to the effectiveness of any system of disclosure controls and procedures, including the possibility of human error and the circumvention or overriding of the controls and procedures. Accordingly, even effective disclosure controls and procedures can only provide reasonable assurance of achieving their control objectives.

Based on the Group's evaluation, the CEO and CFO have concluded that, as at 31st December 2009, the disclosure controls and procedures were effective to provide reasonable assurance that information required to be disclosed in the reports that the Group files and submits under the US Securities Exchange Act of 1934, as amended, is recorded, processed, summarised and reported as and when required and that it is accumulated and communicated to management, including the CEO and CFO, as appropriate, to allow timely decisions regarding disclosure.

The CEO and CFO completed these certifications on 1st March 2010.

### Section 404: Management's annual report on internal control over financial reporting

In accordance with the requirements of section 404 of Sarbanes-Oxley, the following report is provided by management in respect of the Company's internal control over financial reporting (as defined in Rules 13a-15(f) and 15d-15(f) under the US Securities Exchange Act of 1934):

- Management is responsible for establishing and maintaining adequate internal control over financial reporting for the Group. Internal control over financial reporting is designed to provide reasonable assurance regarding the reliability of financial reporting and the preparation of financial statements for external purposes in accordance with IFRS
- Management conducted an evaluation of the effectiveness of internal control over financial reporting based on the framework in Internal Control - Integrated Framework issued by the Committee of Sponsoring Organisations of the Treadway Commission
- Management has assessed the effectiveness of internal control over financial reporting, as at 31st December 2009 and has concluded that such internal control over financial reporting was effective. In addition, there have been no changes in the Group's internal control over financial reporting during 2009 that have materially affected, or are reasonably likely to affect materially, the Group's internal control over financial reporting
- PricewaterhouseCoopers LLP, which has audited the consolidated financial statements of the Group for the year ended 31st December 2009, has also assessed the effectiveness of the Group's internal control over financial reporting under Auditing Standard No. 5 of the Public Company Accounting Oversight Board (United States). Their audit report may be found on page 93.



73

# **Remuneration Report**



### Sir Crispin Davis Remuneration Committee Chairman

### **Dear Shareholder**

As the new Chairman of GSK's Remuneration Committee I am pleased to present the Committee's Remuneration Report for 2009 for which we will be seeking approval from shareholders at our AGM in May.

As you know, we made some important changes to GSK's remuneration policy for our UK Executive Directors last year to deliver appropriately structured pay through alignment with the market and GSK's key strategic priorities. There was a high level of shareholder engagement in relation to these changes, and we were pleased to receive such a strong vote in favour of last year's Remuneration Report at the AGM.

# Senior management alignment and competitiveness

Since then, we have made further progress in simplifying and aligning the remuneration structures across the Corporate Executive Team (CET). As a result of this, primary pay benchmarks will be based on the nature of each individual role rather than the industry benchmark previously used. Share options will normally no longer be granted; instead, CET members will receive Performance Share Plan awards, and will also be eligible to participate in GSK's Deferred Annual Bonus Plan. There will also be a more standardised pay mix across CET roles below the Executive Directors.

The Committee would not want to reward failure and so considers that severance terms should be more limited. We have therefore determined that the contracts of any new CET appointees would normally include severance terms of one year's base salary only, with no bonus entitlement. In addition, I am pleased to report that the CEO has agreed to remove his contractual entitlement to bonus in the event of termination of his employment and also to note the increase in his holding of GSK shares.

# Strategic alignment

The introduction of a second performance measure in the Performance Share Plan has provided a clear focus on cash generation in the business. We are continuing to develop measures that further align our remuneration with the ongoing work to transform GSK. Given the importance of long term organic growth and R&D productivity to the future of GSK, we are assessing the most meaningful ways of measuring success in these areas so that they may be considered as performance measures for future awards.

## **Good governance**

There have been a number of corporate governance developments in the past year in response to the economic turmoil, with more likely to come in 2010.

When we reviewed our arrangements last year we wanted to ensure that we did not motivate excessive risk taking. We introduced a new Deferred Annual Bonus Plan, and were one of the first companies to introduce a 'clawback' mechanism for annual bonuses should problems arise in the years after a bonus award has been made. We continue to monitor best practice governance developments, and commit to regular reviews of our remuneration arrangements to ensure that they continue to encourage the right behaviours from our leadership team.

The following report provides further detail on GSK's current remuneration arrangements including the changes made and those to be implemented. The Committee believes that these changes support the future of the business and are in the best interests of shareholders.

## Sir Crispin Davis

Remuneration Committee Chairman 24th February 2010

[E/O]

U08350.SUB, DocName: 20-F, Doc: 1, Page: 77 Description: GSK



### 74

**Remuneration Report** 

# The Remuneration Committee

# Role of the Committee

The role of the Committee is to set the company's remuneration policy for Executive Directors and CET members (together the Executives), ensuring that it is consistent with the company's scale and scope of operations, supports the business strategy and growth plans and helps drive the creation of shareholder value. In setting remuneration policy and levels for the most senior executives, the Committee gives consideration to remuneration policy and levels for the wider employee population.

### Terms of reference

The Committee's full terms of reference, which conform with the requirements of the Combined Code can be obtained from the Company Secretary.

### Governance

The Board considers all of the members of the Committee to be independent Non-Executive Directors, in accordance with the Combined Code, with the exception of the Chairman of the company, Sir Christopher Gent, who was independent on appointment to the company.

The Committee met 6 times during 2009, with each member attending as follows:

Sir Crispin Davis1 st July 200366(Chairman from20th May 2009)Sir Robert Wilson1 st January 200466(Chairman from 17th May2004 to 20th May 2009)Mr L Culp1 st January 200465Sir Christopher Gent1 st January 200766Mr J Murdoch1 st October 200911Mr T de Swaan*20th May 200944Dr Ronaldo Schmitz**25th May 200522	Members	Committee member	Number of meetings held in 2009 whilst a member	Number of meetings attended in 2009 whilst a member
20th May 2009)1st January 200466Sir Robert Wilson1st January 200466(Chairman from 17th May2004 to 20th May 2009)76Mr L Culp1st January 200465Sir Christopher Gent1st January 200766Mr J Murdoch1st October 200911Mr T de Swaan*20th May 200944	Sir Crispin Davis	1st July 2003	6	6
(Chairman from 17th May 2004 to 20th May 2009)1st January 200465Mr L Culp1st January 200766Mr J Murdoch1st October 200911Mr T de Swaan*20th May 200944	<b>`</b>	-		
2004 to 20th May 2009)         Mr L Culp       1st January 2004       6       5         Sir Christopher Gent       1st January 2007       6       6         Mr J Murdoch       1st October 2009       1       1         Mr T de Swaan*       20th May 2009       4       4	Sir Robert Wilson	1st January 2004	6	6
Sir Christopher Gent1st January 200766Mr J Murdoch1st October 200911Mr T de Swaan*20th May 200944	· · · · · · · · · · · · · · · · · · ·			
Mr J Murdoch1st October 200911Mr T de Swaan*20th May 200944	Mr L Culp	1st January 2004	6	5
Mr T de Swaan* 20th May 2009 4 4	Sir Christopher Gent	1st January 2007	6	6
	Mr J Murdoch	1st October 2009	1	1
Dr Ronaldo Schmitz** 25th May 2005 2 2	Mr T de Swaan*	20th May 2009	4	4
	Dr Ronaldo Schmitz**	25th May 2005	2	2

\* Mr de Swaan is also the Chairman of the Audit & Risk Committee.

\*\* Dr Schmitz retired from the Board on 20th May 2009 having been a member of the Committee prior to that date.

GSK Annual Report 2009

Two quorate meetings were held during the year to approve the formal grant of long-term incentive (LTI) awards in accordance with GSK's remuneration policy.

With the exception of Mrs Whyte (Deputy Company Secretary and Secretary to the Committee), no employees of the company were involved in the conduct of Committee meetings. Mr Witty (CEO), Mr Heslop (CFO), Mr Bicknell (Senior Vice President, Company Secretary & Corporate Compliance Officer), Mr Phelan (Chief of Staff), Ms Thomas (Senior Vice President, Human Resources) and Mr Powley (Senior Vice President, Corporate Compensation) were invited to attend part of some meetings of the Committee as required. They do not attend where their individual remuneration is discussed and no director is involved in deciding his own remuneration.

The Committee has access to external advice as required. Deloitte LLP has been appointed by the Committee to provide it with independent advice on executive remuneration. During the year, Deloitte LLP provided independent commentary on matters under consideration by the Committee, and provided updates on best practice, legislative requirements and market practice.

Deloitte LLP also provided other tax and consulting services to GSK during the year, but did not provide advice on executive remuneration matters other than for the Committee. Towers Watson provided additional market data to the Committee.

### **Commitment to shareholders**

The Committee engages in regular dialogue with shareholders and holds an annual meeting with GSK's largest investors to discuss and take feedback on its remuneration policy and any key developments during the year. In particular, the Committee discusses any significant changes to the policy or the measures used to assess performance.

### Summary of policy

As a result of the remuneration review in 2008, changes were made to the remuneration packages of the CEO and the CFO for 2009.

The remuneration structure of all CET members (including the Chairman, Research & Development) has now been harmonised with that of the CEO and CFO. As a result of this, with effect from 2010, share options will normally no longer be granted to any CET members. Instead, CET members will receive additional performance share awards, and will also be eligible to participate in GSK's Deferred Annual Bonus Plan.

BOWNE INTEGRATED TYPESETTING SYSTEM Site: BOWNE OF LONDON Name: GLAXOSMITHKLINE [E/O] CRC: 22082 EDGAR 2 Phone: 020-7551-5000 Operator: BOL00010T Date: 1-MAR-2010 11:44:50.90 Operator:

# **Remuneration Report**

# Key elements of remuneration

	Policy for 2010 onwards
Salary	<ul> <li>Salary levels reviewed annually influenced by the Executive's role and experience. Benchmarked against relevant comparator group(s)</li> </ul>
Annual bonus	<ul> <li>The majority of bonus is based on the achievement of financial targets (based on Group profit before interest and tax, and on business unit operating profit)</li> <li>Individual performance against pre-determined personal objectives is also taken into account in determining individual bonus payments</li> <li>There are R&amp;D specific key performance indicators for R&amp;D employees</li> <li>Achievement of additional operational efficiency goals will also be taken into account in determining the annual bonuses in respect of 2009 and 2010</li> <li>No individual, including the CEO, will have a maximum bonus opportunity of more than 200% of salary</li> <li>The Committee reviews the ongoing financial impact of any prior year activities and an Executive's role in them and may make appropriate adjustments to individual bonus awards to reflect the circumstances</li> </ul>
Deferred Annual Bonus Plan	<ul> <li>Individuals may elect to defer up to 50% of any bonus earned</li> <li>In respect of 2009, only the CEO and CFO were eligible to participate</li> <li>From 2010, all Executives may participate</li> <li>Deferred bonuses may be matched up to one-for-one subject to relative Total Shareholder Return (TSR) performance over three years (TSR vesting as for PSP)</li> </ul>
Performance • 60% Share Plan (PSP)	<ul> <li>Vesting based on relative TSR using a comparator group currently comprising 10 other pharmaceutical companies</li> <li>Half of TSR component is measured over three years and half over four years</li> <li>30% vesting at median, with 100% vesting for upper quartile performance</li> <li>Twelve-month averaging period for TSR</li> </ul>
• 40%	<ul> <li>Vesting based on adjusted free cash flow measured over three years</li> <li>25% vesting at threshold, rising to 100% for stretching performance exceeding the set threshold by a specified margin</li> </ul>
	<ul> <li>The operating maximum face value of annual performance share awards is as follows: 500% of salary for the CEO and Chairman, Research &amp; Development and 400% for the CFO</li> </ul>
Share Option Plan	Options no longer normally to be granted to any Executives
Pension	<ul> <li>For UK Executives, defined contribution plan and legacy final salary plans (closed to new entrants since 2001). Executives participating in the defined contribution plan benefit from a company contribution of 20% of base salary, plus a matched contribution of 5% of base salary</li> <li>For US Executives, GSK operates a US Cash Balance Plan, and Executives benefit from contributions of up to 38% of salary</li> </ul>

GSK Annual Report 2009

75

[E/O]

U08350.SUB, DocName: 20-F, Doc: 1, Page: 79 Description: GSK



76

# Remuneration Report

## **Total remuneration benchmarking**

The Committee reviews GSK's total remuneration against comparable companies on a regular basis, to ensure that remuneration arrangements are structured appropriately to deliver value for money for shareholders over the longer term and are competitive. The relevant comparator group(s) are now determined for each individual Executive.

For benchmarking purposes, total remuneration incorporates base salary, bonus and LTIs. When setting pay, the Committee also considers pension arrangements.

UK cross-industry comparator group	Global pharmac	eutical comparator group*
AngloAmerican	France	Sanofi-Aventis
AstraZeneca	Switzerland	Novartis
Barclays		Roche Holdings
BG Group	UK	AstraZeneca
BHP Billiton	USA	Abbott Laboratories
BP		Amgen**
British American Tobacco		Bristol-Myers Squibb
Diageo		Eli Lilly
HSBC		Johnson & Johnson
Reckitt Benckiser		Merck
Royal Dutch Shell		Pfizer
Rio Tinto		
Standard Chartered		
Tesco		
Unilever		
Vodafone		

 Revised to reflect the de-listing of Schering-Plough and Wyeth during 2009 (see page 88)

Amgen is included for benchmarking but as of 2009 is not in the current TSR comparator group.

## Individual elements of remuneration

The balance between the fixed (base salary) and variable (annual bonus and LTI) elements of remuneration varies depending on performance. The charts to the right show the anticipated mix between fixed and variable pay on an expected value basis under the new remuneration policy. The actual mix may be higher or lower, depending on the performance of GSK and the individual. Typically, a significant portion (approximately 75% – 85%) of an Executive Director's package is variable.

### **Base salary**

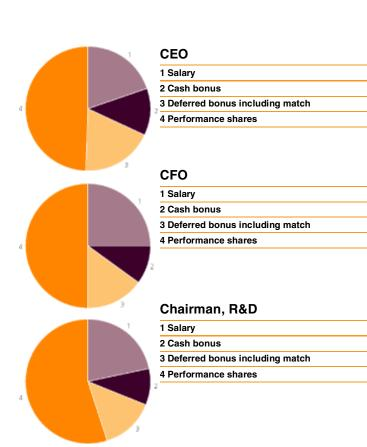
Base salaries are set by reference to the relevant comparator group at a level considered appropriate to secure the talent needed to deliver GSK's strategic priorities.

Until 2008, GSK's remuneration policy was based on the principle of achieving competitiveness with the global pharmaceutical industry, which was the primary pay comparator. The Committee now decides on an individual Executive basis whether the primary pay comparator should be the global pharmaceutical sector, the UK-based large cross-industry multinationals and/or some other comparator group(s).

Primary Comparator Group	UK cross-industry	Global pharmaceutical
Mr Witty, CEO	√	
Mr Heslop, CFO	√	
Dr Slaoui, Chairman, R&D		✓

Salary levels are reviewed annually and are influenced by the Executive's role, experience and the pay environment.

GSK Annual Report 2009



For 2010, the Committee considered the current economic conditions and the new GSK harmonised pay philosophy. Accordingly, it agreed with the CEO and CFO that their pay would be held at 2009 levels. As part of the alignment of pay structures across the CET, Dr Slaoui's base salary will be adjusted to reflect the new balance and also the market rate of pay for his responsibilities. The table immediately following sets out current base salaries and those proposed for 2010.

Salary increases typically take effect from 1st April each year.

	2009 base salary	Effective date for 2009 salary	2010 base salary	Effective date for 2010 salary	% change
Mr Witty	£1,000,000	1st April 2009	£1,000,000	1st April 2010	0
Mr Heslop	£525,000	1st April 2009	£525,000	1st April 2010	0
Dr Slaoui	\$875,000	1st April 2009	\$975,000	1st April 2010	11.43

[E/O]

U08350.SUB, DocName: 20-F, Doc: 1, Page: 80 Description: GSK CRC: 49017 EDGAR 2

# **Remuneration Report**

### Annual bonus

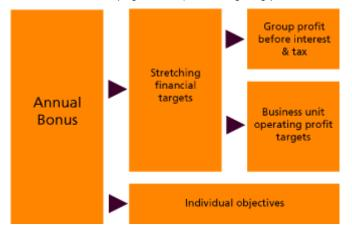
The annual bonus is designed to drive the achievement of GSK's annual financial and strategic business targets as well as personal objectives.

For 2010 the on-target bonus for the Executive Directors is given in the table below.

	On-target bonus as a % of base salary
CEO	125%
CFO	80%
Chairman, R&D	85%

Maximum bonuses are set by reference to individual on-target bonus levels. There is a cap on bonus payments of 200% of salary. That cap remains unchanged for 2010. Annual bonus is not pensionable.

Last year, the Committee revised the annual bonus plan to strengthen the alignment to the new business strategy (details of which are set out in pages 4 to 7) and budgeting process.



The majority of the annual bonus opportunity is based on a formal review of performance against stretching financial targets based on Group profit before interest and tax and business unit operating profit targets, with the remainder being based on achievements against specific individual objectives. Annual bonuses are calibrated to reflect the stretching targets which have been established to drive significant changes to GSK's business model. The bonus threshold will be 90% of target with the maximum being payable for achievement of 110% of target. The bonus threshold of 90% reflects the stretching nature of the bonus targets.

Bonus targets for the CEO are set by the Board. In setting the objectives for the CEO, the Board focuses on the strategies that have been developed for the company, which are set out on pages 4 to 7 of the Annual Report. For reasons of commercial sensitivity, the specific objectives are kept confidential. Following the end of the financial year, the Board reviews the CEO's performance generally and against the set objectives, and the Committee then determines the bonus payable.

For the other Executives, the CEO makes recommendations to the Committee regarding performance against their objectives. These recommendations are considered by the Committee when determining the level of bonuses payable.

Each year, the Committee reviews the ongoing financial impact of any prior year activities and the role of individual Executives in such activities, and the Committee may make appropriate adjustments to individual bonus awards to reflect those circumstances. The Chairman of the Audit & Risk Committee is a member of the Committee and provides input on the Audit & Risk Committee's review of the Group's performance. No such adjustments were made in respect of bonuses for 2009.

Bonus measures for R&D employees, including Dr Slaoui, are linked to the pipeline. A robust governance structure has been established to ensure that the bonus payable fairly reflects R&D productivity and performance as well as performance against profit targets. This process requires the review of progress against targets by the R&D Bonus Compensation Review Committee which includes the CEO and the company's two Non-Executive Directors who are designated as Scientific Experts, Professor Sir Roy Anderson and Dr Podolsky. The Committee reviewed the plan operation during the year and decided that it should continue as the annual bonus for R&D. The Committee will continue to keep its operation under review and may in future consider extending it to other Executives including the CEO.

### 2009 bonus awards

The objectives set for the company for 2009 focused in particular on the continued development and launch of late stage pipeline assets, delivery of commercial targets and execution of restructuring programmes to simplify the operating model.

The Committee took into account GSK's success in achieving the above objectives, as well as each individual's performance, when determining the bonus awards for 2009. Actual bonus payments for Executive Directors are shown on page 83 and ranged from 115% to 200% of base salaries as at 31st December 2009.

The bonuses set by the Committee reflect GSK's increased sales, profit and cash flow performance during the year, in challenging market conditions, and with significant loss of sales to generics in the USA. It also includes the achievement of key strategic and individual objectives, including:

- delivering continued growth of the vaccine portfolio
  further geographic diversification, particularly within emerging markets and consumer healthcare
- achieving key milestones in the transformation of R&D productivity, particularly in relation to the late stage R&D pipeline products
- simplification of GSK's business model and achievement of operational efficiencies.

[E/O]

U08350.SUB, DocName: 20-F, Doc: 1, Page: 81 Description: GSK



### 78

# Remuneration Report

### Deferred annual bonus plan

A new Deferred Annual Bonus Plan was introduced in 2009 to encourage long-term shareholding, to discourage excessive risk taking and to help drive long-term shareholder returns relative to other global pharmaceutical companies.

Eligibility for the 2009 bonus year was restricted to the CEO and CFO, but all CET members will be invited to participate from the 2010 bonus year onwards, as part of the simplification of the CET remuneration structure.

Up to 50% of any annual bonus earned may be deferred for three years. The company will match shares up to one-for-one depending on the company's relative TSR over this period. The performance measure and vesting schedule will be consistent with the three-year TSR component of the Performance Share Plan described below.

The CEO has elected to participate in GSK's Deferred Annual Bonus plan in respect of his bonus for 2009. As a result, 15% of the CEO's bonus has been deferred into 24,291 shares in the company, and a matching award of the same number of shares has been made which may vest in February 2013 subject to the company's relative TSR performance and his continued employment.

Dividend equivalents will accrue and be delivered in respect of any deferred shares and matching shares that vest.

### Long-term incentive plans

### New LTI plans were approved by shareholders at the 2009 AGM.

To provide better alignment to UK market practice, in 2009 the CEO and the CFO did not receive share option grants. Instead, their LTIs were only in the form of performance shares. They also had the opportunity to defer part of any bonus earned into shares, and as outlined above, to be eligible to receive matching shares subject to the achievement of additional performance conditions. The Chairman, Research & Development continued to receive share options in 2009, and was not eligible to participate in the new deferred annual bonus arrangement. However, from 2010 onwards the remuneration arrangements of all CET members (including the Chairman, Research & Development) have been aligned with those of the CEO and CFO. As a result, share options will normally no longer be granted. Instead, CET members will receive performance share awards.

Under the new LTI plans, the Committee may reduce the grant or vesting levels if it determines that a participant has engaged in conduct which is contrary to the legitimate expectations of the company for an employee in the participant's position.

Typically, awards are delivered to US resident executives in the form of ADS. Awards are delivered in the form of Ordinary Shares to executives resident in the UK and other countries. All awards are made under plans which incorporate dilution limits consistent with the guidelines provided by the Association of British Insurers. Current estimated dilution from existing awards under all GSK employee share schemes made since the merger is approximately 6.4% of the company's share capital at 31st December 2009.

The LTI plans are summarised in the relevant sections below together with the basis on which awards will be made to the Executives in 2010.

GSK Annual Report 2009

#### a) Performance shares

### The Performance Share Plan ensures focus on GSK's longterm shareholder returns relative to other pharmaceutical companies and on the delivery of GSK's strategic priorities.

Under the plan, measurement of performance has been broadened so that the most senior team is incentivised against operational measures aligned with GSK's business strategy as well as TSR. TSR remains an appropriate comparative measure since it focuses on the return to shareholders, is a wellunderstood and tested mechanism to measure performance and allows comparison between companies operating in different countries. Therefore, typically a proportion of any award made to Executives will continue to be subject to relative TSR. The balance will be based on strategic or operational measures to support our business strategy. For 2009 and 2010 the emphasis has and will be on working capital and cash management.

There will be no retesting of performance.

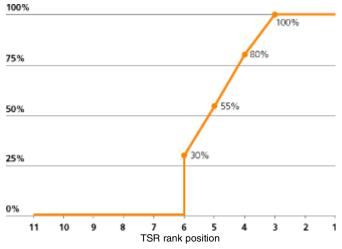
#### 2010 Awards

Performance share awards to Executives for 2010 were made in February 2010.

### TSR measure

For awards made in 2010, 60% of the award will be based on relative TSR using a comparator group currently comprising 10 other global pharmaceutical companies. For this TSR element, the percentage vesting at median is 30%, with full vesting for upper quartile TSR performance. The graph below shows the TSR vesting schedule for awards granted in 2010.

# Proportion vesting



To provide a focus on sustained longer-term performance, the performance period was extended for all awards made from 2009 so that half of the TSR element of each award will be measured over three years and half over four years.

To measure performance on a stable basis and to reflect better the long-term nature of the pharmaceutical industry, the TSR averaging period is twelve months for awards made from 2009 onwards.



# Remuneration Report



# Adjusted free cash flow measure

To recognise the importance of effective working capital and cash management, the remaining 40% will vest subject to the achievement of adjusted free cash flow targets. The target may be adjusted for material factors which could distort free cash flow as a performance measure. These will typically include exchange rate movements and may also include legal and major taxation settlements and special pension contributions, which could materially distort this calculation. The impact of any acquisition or divestment will be quantified and adjusted for after the event. Major adjustments in the calculation will be disclosed to shareholders. For the awards in 2010, the targets are:

	Adjusted free cash flow targets	% vesting
Threshold vesting	£17.3 billion	25%
	£17.8 billion	50%
	£19.6 billion	75%
Maximum vesting	£20.5 billion	100%

Between the above points, vesting will be calculated on a straight-line basis. The element based on adjusted free cash flow will be measured over three years.

### Award values

There is an individual award limit on the maximum initial value of performance shares that may be granted to an individual in any one year. Other than in exceptional circumstances, the maximum face value of performance shares that may be granted to an individual in any one year will be six times salary. The value of performance share awards granted to the Executive Directors in 2010 is shown in the table below:

	% of base salary	2010 Award
CEO	500%	415,454 Shares
CFO	400%	174,491 Shares
Chairman, R&D	500%*	130,627 ADS

\* Adjusted from 2009 to reflect removal of share options.

To provide a closer link between shareholder returns and payments to the Executives, notional dividends are reinvested and paid out in proportion to the vesting of the award. The value of reinvested dividends is incorporated into the benchmarking of award levels.

### Vesting of 2007 Awards

The Committee reviewed performance of the performance share awards granted to the Executive Directors in February 2007, with the three-year performance period starting on 1st January 2007 and ending on 31st December 2009. The company ranked at the median of the revised comparator group and therefore 35% of the awards vested. The awards made to other senior executives in 2007 were dependent in part on TSR performance and in part on EPS performance. The EPS portion of those awards did not vest.

The vesting tables for recent performance share awards together with share option awards are shown on page 80.

### b) Share options

As part of the remuneration review undertaken in 2008, it was decided that share options would no longer be granted to the CEO and CFO, to align their packages better with the UK market. As outlined above, it has since been decided to simplify the remuneration structure for all CET members, and so share options will normally no longer be granted to CET members from 2010 onwards.

Details of subsisting options, and the performance conditions attached to each grant, are provided in the audited section of this report.

### Vesting of 2007 Awards

The performance conditions for the share option awards granted in 2007 were not met and, as a result, these awards lapsed.

# c) Historical vesting for GSK's LTIs

GSK's LTI performance conditions continue to be challenging as is demonstrated by the table on page 80. TSR has been an important part of the LTI measures for many years. This measure has been retained under the current policy.

[E/O]

U08350.SUB, DocName: 20-F, Doc: 1, Page: 83 Description: GSK



### 80

# Remuneration Report

The following table shows the vesting levels of GSK's performance share and share option awards to Executives since the remuneration review during 2003. A TSR vesting percentage of 0% indicates that GSK's TSR performance was below the median of the comparator group for that performance period.

		Performance Share Plan	Share Option Plan
	Performance period	Vesting under TSR measure %	Vesting under EPS measure %
2003 2004 2006	01/01/05 - 31/12/07	0 38.47 0	100 100 50.7
2007	01/01/07 - 31/12/09	35	0
	Average annual vesting	18.37	62.67

No award was made during 2005 due to a change in the award cycle.

### Pensions

# Pensions provide an important tool for creating a long-term culture and loyalty.

The Executives participate in GSK senior executive pension plans. The pension arrangements are structured in accordance with the plans operated for Executives in the country in which they are likely to retire. Details of individual arrangements for the Executive Directors are set out on page 89.

New Executives to GSK will be eligible for either a defined contribution scheme or a cash balance plan. Existing obligations under defined benefit schemes in the UK will continue to be honoured.

### a) UK pension arrangements

The company currently operates a defined contribution plan, and legacy final salary plans which are closed to new entrants. Newly hired Executives in the UK will participate in the defined contribution plan.

During 2009 the UK Government announced a series of changes to pensions, which will impact the pensions of approximately 600 executives in GSK. The proposed pension legislation (if implemented in full) could have significant negative consequences for UK executives and the effectiveness of pensions will be significantly reduced. Pensions have been and continue to be an important tool for creating a long-term culture and promoting employee retention, and therefore GSK is keeping the situation under active review.

Executives participating in the defined contribution plan receive a company contribution of 15%–20% of base salary depending on grade. They will also have the opportunity to receive up to a further 5% in matched contributions in line with the policy for all other members of the pension plan.

The legacy final salary plans provide for up to two-thirds of final salary at age 60. For employees subject to the cap, benefits in excess of the cap are currently provided through unfunded arrangements. Under the legacy final salary plans, actuarial reduction factors apply where a participant leaves employment of his/her own accord before the age of 60.

If employment is terminated by the company other than for cause then, in the same way as for all other members of the legacy final salary plans, the reduction factors will not apply.

GSK Annual Report 2009

### b) US pension arrangements

In the USA, GSK operates a US Cash Balance Plan which provides for an annual contribution and interest on the sum accumulated in the cash balance plan but with no contractual promise to provide specific levels of retirement income. The plan incorporates an Executive Pension Credit for senior US executives. Contribution rates under the plan range from 15% to 38% of base salary depending on grade. All current senior US executives are eligible for the Executive Pension Credit.

For capped employees in the USA, benefits above the cap are provided through an unfunded non-qualified plan.

### Share ownership requirements To align the interests of Executives with those of shareholders, Executives are required to build up and

maintain significant holdings of shares in GSK over time.

Current share ownership requirements (SOR) are set out in the table below:

Share Ownership Requirement
4 x base salary
3 x base salary
2 x base salary

During the year, Mr Witty has been building up his shareholding by actively purchasing shares in the market. He has spent a total of £300,000 of after tax earnings since the publication of the last Annual Report to help build towards his SOR, in addition to the acquisition of shares through dividend reinvestment. He has also elected to participate in GSK's Deferred Annual Bonus plan in respect of £300,000 (15%) of his 2009 pre-tax bonus. The resultant award of 24,291 deferred shares is included in Mr Witty's SOR in the table below.

Shareholdings for the purpose of SOR as at 24th February 2010 were:

	Holding for SOR purposes (as at 31/12/08)	Holding for SOR purposes (as at 24/02/10)	% increase in shareholding
Mr Witty	73,753	144,879	96
	Ordinary shares	Ordinary shares	
Mr Heslop	47,750	74,250	55
	Ordinary shares	Ordinary shares	
Dr Slaoui	49,799	95,836	92
	Ordinary shares	Ordinary shares	

Executives are required to continue to satisfy these shareholding requirements for a minimum of twelve months following retirement from the company to support the long-term nature of the business.

### Other remuneration elements

The Executives participate in various all-employee share plans in either the UK or the USA.

The ShareSave plan and the ShareReward plan are UK HM Revenue & Customs approved plans open to all UK employees on the same terms.

Mr Witty and Mr Heslop are members of the ShareSave plan. Mr Witty and Mr Heslop contribute £250 a month into the plan. This provides them with the option to buy shares at the end of the three-year savings period in line with the opportunity available to all UK employees.

[E/O]

U08350.SUB, DocName: 20-F, Doc: 1, Page: 84 Description: GSK CRC: 30340 EDGAR 2

# **Remuneration Report**

Mr Witty and Mr Heslop also contribute £125 per month to buy shares under the ShareReward plan. The company matches the number of shares bought each month.

The Executives also receive other benefits including healthcare (medical and dental), personal financial advice and life assurance. The cash value of the benefits received by the Executive Directors in 2009 is shown on page 83.

### Executive Director terms and conditions Executive Director contracts

The policy set out below provides the framework for contracts for Executive Directors.

Notice period on termination by the employing company or executive	12 calendar months			
Termination payment	1 x annual salary 1 x annual on-target bonus* No mitigation required**			
Vesting of LTIs	Rules of relevant incentive plan, as approved by shareholders			
Pension	Based on existing arrangements and terms of the relevant pension plan			
Non-compete clause	12 months from termination notice date**			

\* The CEO has agreed an amendment to his contract to remove a contractual entitlement to bonus as part of his termination package. The contracts of new Executives will not normally include a bonus element in any termination payment. However, to the extent that the company imposes non-compete provisions and restricts the individual from working elsewhere, a compensatory payment may be made.

\*\* The ability to impose a 12-month non-compete period (and a non-solicitation restriction) on an Executive is considered important by the company in order to have the ability to protect the Group's intellectual property and staff. In light of this, the Committee believes that it would not be appropriate to provide for mitigation in the contracts.

The following table sets out the details of the Executive Directors' service contracts:

Current Directors	Date of contract	Effective date	Expiry date
Mr A Witty*	18.06.08	22.05.08	31.08.24
Mr J Heslop	16.03.05	01.04.05	31.01.14
Dr M Slaoui	16.05.06	01.06.06	01.08.19

Mr Witty's contract was renewed in June 2008 following his appointment as CEO, and was supplemented on 4th February 2010 to reflect the changes to his severance terms outlined above.

No termination payments will be made in respect of any part of a notice period extending beyond the contract expiry date.

### **Other entitlements**

In addition to the contractual provisions outlined above, in the event that Executive Directors' service agreements are terminated by their employing company, the following will apply:

- in the case of outstanding awards under the GlaxoSmithKline Annual Investment Plan (which was closed to new deferrals with effect from the first quarter of 2006) provided that their agreement is terminated other than for cause, any deferred amount, and any income and gains, are automatically distributed as soon as administratively practicable after termination.
- in line with the policy applicable to US senior executives, Dr Slaoui may become eligible, at a future date, to receive continuing medical and dental insurance after retirement.

Following the merger, those participants in the legacy share option schemes who elected to exchange their legacy options for options over GlaxoSmithKline shares will receive an additional cash benefit equal to 10% of the grant price of the original option. This additional benefit is triggered when the option is exercised or lapses. To qualify for this additional cash benefit, participants had to retain their options until at least the second anniversary of the effective date of the merger.

### **Outside appointments for Executive Directors**

Any outside appointments must be approved by the Chairman on behalf of the Board. It is the company's policy that remuneration earned from such appointments may be kept by the individual Executive Director.

### Non-Executive Director terms and conditions

Non-Executive Directors of GlaxoSmithKline do not have service contracts but instead have letters of appointment under which it is agreed that they serve the company as a Non-Executive Director until the conclusion of the AGM following the third anniversary of their appointment. In each case this can be extended for a further term of three years by mutual agreement. No Directors serve a term longer than three years without offering themselves for reelection by the shareholders.

Non-Executive Directors are not entitled to compensation if their appointment is terminated.

The following table shows the date of the initial letter of appointment of each Non-Executive Director:

Non-Executive Director	Date of letter of appointment
Professor Sir Roy Anderson	28.09.07
Dr S Burns	12.02.07
Mr L Culp	09.06.03
Sir Crispin Davis	09.06.03
Sir Deryck Maughan	26.05.04
Mr J Murdoch	26.02.09
Dr D Podolsky	03.07.06
Mr T de Swaan	21.12.05
Sir Robert Wilson	09.06.03
Sir Ian Prosser*	19.06.00
Dr R Schmitz*	19.06.00

Sir Ian Prosser and Dr Ronaldo Schmitz retired from the Board at the conclusion of the AGM on 20th May 2009.

GSK Annual Report 2009

### 81

[E/O]

U08350.SUB, DocName: 20-F, Doc: 1, Page: 85 Description: GSK

CRC: 43785 EDGAR 2

### 82

# **Remuneration Report**

### Non-Executive Directors' fees

The company aims to provide Non-Executive Directors with fees that are competitive with those paid by other companies of equivalent size and complexity. Fees applying at 31st December 2009 are as follows:

	Per annum
Standard annual cash retainer fee	£75,000
Supplemental fees	
Chairman of the Audit & Risk Committee	£80,000
Senior Independent Director and Scientific/Medical Experts	£30,000
Chairman of the Remuneration and Corporate Responsibility Committee	£20,000
Non-Executive Director undertaking intercontinental travel to meetings	£7,500 per meeting

The Chairman is the current Chairman of the Corporate Responsibility Committee, but does not receive the additional fee listed above.

To reflect the increased focus within the company on compliance and risk, GSK has significantly enlarged the remit and responsibilities of the Audit & Risk Committee, and the commitment required from its Chairman. The company agreed that the time requirement for his role as Committee Chairman moving from approximately 30 days to approximately 80 days per annum should be reflected through an increase in the fees payable. Further details of the changes to the Committee's terms of reference and the new Audit and Assurance model are given on pages 66 to 69

Following an independent review, the supplemental fee for the Chairman of the Audit & Bisk Committee was increased from £30,000 per annum to £80,000 per annum with effect from 1st October 2009.

#### Exchange rate

Fees that are paid in US dollars were converted at the following exchange rates:

		Exchange rate
Date of approval	Period rate applied	£1/US\$
29.07.04	01.10.04 - 31.03.08	US \$1.8162
28.03.08	01.04.08 - 30.09.09	US \$1.9918
03.12.09*	01.10.09 – 31.12.09	US \$1.6395
	01.01.10 – 31.12.10	US \$1.6326

Given the recent fluctuations in the US dollar exchange rate; it was agreed that with effect from 1st October 2009 the exchange rate would be set annually based on the average daily rate for the last quarter of the year prior to payment. The rate would be reviewed if exchange rates moved significantly during the

### Non-Executive Directors' share allocation plan

To enhance the link between Directors and shareholders. GSK requires Non-Executive Directors to receive a significant part of their fees in the form of shares. At least 25% of the Non-Executive Directors' total fees, excluding the Chairman, are paid in the form of shares or ADS and allocated to a share account. The Non-Executive Directors may also take the opportunity to invest part or all of the balance of their fees into the same share account.

GSK Annual Report 2009

The shares or ADS which are notionally awarded to the Non-Executive Directors and allocated to their interest accounts are included within the Directors' interests tables on page 85. The accumulated balance of these shares or ADS, together with notional dividends subsequently reinvested, are not paid out to the Non-Executive Directors until retirement from the Board. Upon retirement, the Non-Executive Directors will receive either the shares or ADS or a cash amount equal to the value of the shares or ADS at the date of retirement.

### Chairman

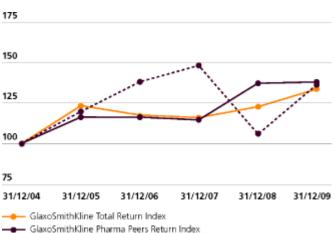
Sir Christopher Gent's letter of appointment to the Board was dated 26th May 2004, under which it was agreed that he would serve the company as Deputy Chairman until 31st December 2004 and from 1st January 2005 as Chairman until the conclusion of the AGM following the third anniversary of his appointment. This was extended for a further term of three years by mutual agreement, with effect from his re-election as a Director at the AGM held on 21st May 2008.

The Chairman's fees are currently £540,000 per annum plus an allocation of shares to the value of £135,000 per annum.

### **TSR performance graph**

The following graph sets out the performance of the company relative to the FTSE 100 Index of which the company is a constituent and to the pharmaceutical performance comparator group from 1st January 2004 to 31st December 2009. The graph has been prepared in accordance with the Regulations and is not an indication of the likely vesting of awards granted under any of the company's incentive plans.

### **TSR performance**



----- FTSE 100 Total Return Index

**Directors and Senior Management remuneration** The following tables set out, for the Directors of GlaxoSmithKline

plc, the remuneration earned in 2009, their interests in shares of GlaxoSmithKline plc, their interests in share options and incentive plans and their pension benefits. The members of the CET also participate in the same remuneration plans as the Executive Directors. The aggregate remuneration and interests of the Directors and Senior Management are also provided.

[E/O]

U08350.SUB, DocName: 20-F, Doc: 1, Page: 86 Description: GSK CRC: 47766 EDGAR 2 Phone

# 020-7551-5000 Operator: BOL00010T Date: 1-MAR-2010 11:44:50.90 BOT U08350 086.00.00.00 0/6

# **Remuneration Report**

### **Annual remuneration**

					2009				2008
	Footnote	Fees and salary 000	Other benefits 000	Annual bonus 000	Total annual remuneration 000	Fees and salary 000	Other benefits 000	Annual bonus 000	Total annual remuneration 000
Executive Directors									
Mr A Witty	a,b,c	£948	£180	£2,000	£3,128	£687	£92	£999	£1,778
Mr J Heslop	b	£507	£56	£602	£1,165	£476	£32	£418	£926
Dr M Slaoui	b,d	\$865	\$507	\$1,439	\$2,811	\$805	\$405	\$942	\$2,152
Non-Executive Directors									
Professor Sir Roy Anderson		£120	_	_	£120	£116	_	_	£116
Sir Crispin Davis		£102	_	_	£102	£86	_	_	£86
Sir Christopher Gent		£675	£5	_	£680	£650	£1	_	£651
Mr J Murdoch	е	£54	_	_	£54	_	_	_	_
Mr T de Swaan		£133	_	_	£133	£116	_	_	£116
Sir Robert Wilson		£116	_	-	£116	£106	-	-	£106
Dr S Burns		\$188	_	_	\$188	\$194	_	_	\$194
Mr L Culp		\$188	_	_	\$188	\$179	-	_	\$179
Sir Deryck Maughan		\$188	_	_	\$188	\$179	-	_	\$179
Dr D Podolsky		\$245			\$245	\$252			\$252
Former Directors									
Dr M Barzach	i	£80	_	_	£80	£71	_	_	£71
Mr J Coombe		_	£2	_	£2	_	£3	_	£3
Sir Ian Prosser	h	£48	£5	_	£53	£111	-	_	£111
Dr R Schmitz	h	£37	£5	-	£42	£86	_	_	£86
Dr JP Garnier	b	_	\$5,885	_	\$5,885	\$756	\$1,586	\$759	\$3,101
Dr L Shapiro	f	-	_	_	-	\$85	-	_	\$85
Mr C Viehbacher	b,g	-	_	_	-	\$687	\$123	_	\$810
Dr T Yamada	b		\$19		\$19		\$2,243		\$2,243
Total remuneration		£3,893	£4,363	£3,525	£11,781	£4,201	£2,483	£2,336	£9,020
Analysed as:									
Executive Directors		£2,009	£561	£3,525	£6,095	£1,598	£343	£1,926	£3,867
Non-Executive Directors		£1,719	£5	-	£1,724	£1,706	£1	-	£1,707
Former Directors		£165	£3,797		£3,962	£897	£2,139	£410	£3,446
Total remuneration		£3,893	£4,363	£3,525	£11,781	£4,201	£2,483	£2,336	£9,020

Remuneration for Directors on the US payroll is reported in Dollars. Dollar amounts are included in the totals based on conversion to Sterling at the average exchange rates for each year.

a) Mr Witty joined the Board on 31st January 2008 and his remuneration is disclosed from this date.

b) Following the merger, and in order to encourage employees to convert their non-savings related options held over legacy shares or ADS, for options over GlaxoSmithKline shares or ADS, employees were granted an additional cash benefit equal to 10% of the grant price of the original option. This additional benefit, known as the Exchange Offer Incentive (EOI), is only payable when the new option is exercised or lapses underwater. To qualify for this additional cash benefit, participants had to retain these options until at least the second anniversary of the effective date of the merger. During the year, Mr Witty received £49,499 (2008 – £9,374), Mr Heslop received £32,000 (2008 – £14,499) and Dr Slaoui received \$32,281 as a result of options granted to them in 1999 lapsing. Dr Garnier received \$5,512,369 (2008 – \$1,227,599), Mr Viehbacher received \$nil (2008 – \$50,744) and Dr Yamada received \$nil (2008 – \$2,225,018) as a result of options granted to them in 1999 lapsing.

c) Mr Witty has elected to participate in GSK's Deferred Annual Bonus plan in respect of his bonus for 2009 as described on page 78.

d) Dr Slaoui is a Non-Executive Director of the Agency for Science, Technology and Research (A\*STAR) in respect of which he received \$3,951 (2008 – \$3,961) during 2009 which is not included above.

e) Mr Murdoch was appointed to the Board with effect from 20th May 2009.

f) Dr Shapiro retired from the Board on 17th May 2006 and stepped down as a member of GSK's Scientific Advisory Board on 21st July 2008. During 2008 she received fees of \$85,000 of which \$30,000 was in the form of ADS. These are included within fees and salary above.

g) Mr Viehbacher was appointed to the Board on 31st January 2008 and his remuneration is disclosed from this date. He resigned from the Board on 8th September 2008 and left the company on 31st December 2008.

h) Sir lan Prosser and Dr R Schmitz retired as Non-Executive Directors of the company on 20th May 2009. On leaving the Board both Sir lan Prosser and Dr R Schmitz received the accumulated balance of shares previously awarded under the Non-Executive Directors' share arrangements based on the then current share price. This differs from the value as at the dates of allocation as set out in the table on page 85. These are not included within fees and salaries above.

i) Dr Barzach received fees of €89,700 (2008 – €89,700) from GlaxoSmithKline France for healthcare consultancy provided. These are included within fees and salary above. None of the above Directors received reimbursement for expenses during the year requiring separate disclosure as required by the Regulations.

[E/O]

U08350.SUB, DocName: 20-F, Doc: 1, Page: 87 Description: GSK



Phone

84

# **Remuneration Report**

# **Non-Executive Directors' remuneration**

	2009					
_	Total	Cash	Shares/ADS	Total	Cash	Shares/ADS
Fees	000	000	000	000	000	000
Current Non-Executive Directors						
Professor Sir Roy Anderson	£120	£90	£30	£116	£87	£29
Sir Crispin Davis	£102	_	£102	£86	-	£86
Sir Christopher Gent	£675	£540	£135	£650	£520	£130
Mr J Murdoch	£54	£40	£14	-	-	_
Mr T de Swaan	£133	£99	£34	£116	£87	£29
Sir Robert Wilson	£116	£87	£29	£106	£79	£27
Dr S Burns	\$188	\$141	\$47	\$194	\$97	\$97
Mr L Culp	\$188	\$141	\$47	\$179	-	\$179
Sir Deryck Maughan	\$188	\$141	\$47	\$179	-	\$179
Dr D Podolsky	\$245	\$184	\$61	\$252	\$126	\$126
Former Non-Executive Directors						
Sir Ian Prosser	£48	£31	£17	£111	£56	£55
Dr R Schmitz	£37	£26	£11	£86	£51	£35
Total Remuneration	£1,804	£1,302	£502	£1,706	£1,001	£705

The table above sets out the remuneration received as Non-Executive Directors of the company.

Non-Executive Directors are required to take at least a part of their total fees in the form of shares allocated to a share account which is not paid out until retirement from the Board (see page 82 for further details). The total value of these shares and ADS as at the date of award, together with the cash payment, forms their total fees, which are included within the Annual remuneration table under 'Fees and salary'. The table above sets out the value of their fees received in the form of cash and shares and ADS.

The table below sets out the accumulated number of shares and ADS held by the Non-Executive Directors in relation to their fees received as Board members as at 31st December 2009, together with the movements in their accounts over the year.

					Number of	shares and ADS
	[		Allocated	Dividends		
Non-Executive Directors' share arrangements	Footnote	At 31.12.08	& elected	reinvested	Paid out	At 31.12.09
Current Non-Executive Directors						
Shares						
Professor Sir Roy Anderson		3,001	2,578	151	_	5,730
Sir Crispin Davis		32,683	8,725	1,501	_	42,909
Sir Christopher Gent	а	39,589	11,614	1,822	_	53,025
Mr J Murdoch	b	_	1,075	2	_	1,077
Mr T de Swaan		5,784	2,891	277	_	8,952
Sir Robert Wilson		9,221	2,488	424	_	12,133
ADS						
Dr S Burns		3,645	1,293	158	_	5,096
Mr L Culp		16,822	1,293	717	_	18,832
Sir Deryck Maughan		14,756	1,293	629	_	16,678
Dr D Podolsky		6,064	1,689	264	-	8,017
Former Non-Executive Directors						
Sir Ian Prosser		30,802	1,599	1,308	32,469	1,240
Dr R Schmitz		23,519	995	997	25,511	, -

a) The Chairman receives an allocation of shares to the value of £135,000 per annum.

b) Mr Murdoch was appointed to the Board with effect from 20th May 2009.

[E/O]

U08350.SUB, DocName: 20-F, Doc: 1, Page: 88

CRC: 3885 EDGAR 2 Phone

# Remuneration Report

The table below sets out the settlement of former Non-Executive Directors' share arrangements on their leaving the Board:

	Footnote	Date of leaving	Value of awards on allocation	Value of awards on leaving	Payments in 2009
Sir Ian Prosser	a,b	20.05.09	£382,142	£356,644	£343,525
Dr R Schmitz	a,c	20.05.09	£285,566	£269,906	£269,906

a) The change in value of awards between allocation and leaving is attributable to dividends re-invested and the change in share price between the dates of award and dates of leaving.

 b) Awards to Sir Ian Prosser under the Non-Executive Directors' share arrangements were partially settled in shares during 2009 with the balance of 1,240 shares to be settled in 2010.

c) Awards to Dr R Schmitz under the Non-Executive Directors' share arrangements were settled in cash during 2009.

# **Directors' interests**

The following interests of the Directors of the company and their connected persons are shown in accordance with the FSA Listing Rules.

				Shares			ADS
	Footnote	19th February 2010	31st December 2009	1st January 2009 or date of appointment	19th February 2010	31st December 2009	1st January 2009
Executive Directors							
Mr A Witty	а	100,658	91,472	73,753	_	-	_
Mr J Heslop	а	49,631	49,350	47,750	_	-	_
Dr M Slaoui	b	61,402	60,948	48,636	666	592	411
Non-Executive Directors							
Professor Sir Roy Anderson	С	5,730	5,730	3,001	_	-	_
Dr S Burns	С	44	44	44	5,161	5,161	3,805
Mr L Culp	С	_	-	_	18,832	18,832	16,822
Sir Crispin Davis	С	49,669	49,669	39,443	· _	-	-
Sir Christopher Gent	С	53,025	53,025	39,589	_	-	_
Sir Deryck Maughan	С	_	-	_	16,678	16,678	14,756
Mr J Murdoch	c,d	2,077	2,077	_	-	-	-
Dr D Podolsky	С	_	-	_	8,017	8,017	6,065
Mr T de Swaan	С	8,952	8,952	5,784	_	-	_
Sir Robert Wilson	С	18,262	18,262	15,349	_	_	-

One GlaxoSmithKline ADS represents two GlaxoSmithKline shares. The interests of the above-mentioned Directors at 19th February 2010 reflect the change between the year-end and that date.

a) Includes shares purchased through the GlaxoSmithKline ShareReward Plan for Mr Witty totalling 2,216 at 31st December 2009 (31st December 2008 – 1,853) and 2,281 shares at 19th February 2010 and Mr Heslop totalling 2,216 at 31st December 2009 (31st December 2008 – 1,853) and 2,281 shares at 19th February 2010.

b) Includes ADS purchased in the GlaxoSmithKline Stock Fund within the US Retirement Savings Plan and US Executive Supplemental Savings Plan.

c) Includes shares and ADS received as part or all of their fees, as described under Non-Executive Directors' share allocation plan on page 82. Dividends received on these shares and ADS were converted to shares and ADS as at 31st December 2009.

d) Mr Murdoch was appointed to the Board with effect from 20th May 2009. His holdings are shown from that date.

[E/O]

CRC: 24299 **EDGAR 2**  Phone

86

# **Remuneration Report**

# Incentive plans Share options

Options – Shares						Granted		
	Footnote	At 31.12.08	Date of grant	Exercise period	Grant price	Number	Lapsed	At 31.12.09
Mr A Witty		1,664,623	_	_	-	_	114,921	1,549,702
Mr J Heslop	а	1,020,361	01.12.09	01.12.12 - 31.05.16	£9.72	933	131,894	889,400
Dr M Slaoui	b	170,712		-			15,522	155,190
Options – ADS		_				Granted		
		At 31.12.08	Date of grant	Exercise period	Grant price	Number	Lapsed	At 31.12.09
Dr M Slaoui	b	324,640	17.02.09	17.02.12 – 16.02.19	\$33.42	164,690	-	489,330

a) The grant of share options to Mr Heslop is in respect of his participation in the 2009 ShareSave plan. b) These details include the interests of Dr Slaoui's connected person who is also an employee of GSK.

For those options outstanding at 31st December 2009, the earliest and latest vesting and lapse dates for options above and below the market price for a GlaxoSmithKline share at the year-end are given in the table below.

		Weighted average			Vesting date		Lapse date
Mr A Witty		grant price	Number	earliest	latest	earliest	latest
Options above market price	vested	16.29	297,693	25.02.03	20.02.09	24.02.10	19.02.16
at year-end:	unvested	14.88	195,500	19.02.10	19.02.10	17.02.17	17.02.17
Options below market price	vested	11.85	385,500	02.12.05	30.11.07	30.11.12	01.12.14
at year-end:	unvested	11.63	671,009	18.12.11	01.12.11	31.05.12	20.07.18
Total share options as at 31st December 2009		12.99	1,549,702				
<b></b>		Weighted average			Vesting date		Lapse date
Mr J Heslop		grant price	Number	earliest	latest	earliest	latest
Options above market price	vested	15.93	286,717	25.02.03	20.02.09	24.02.10	19.02.16
at year-end:	unvested	14.88	242,750	19.02.10	19.02.10	17.02.17	17.02.17
Options below market price	vested	11.90	116,250	27.10.06	30.11.07	25.10.13	01.12.14
at year-end:	unvested	11.46	243,683	18.02.11	30.11.12	31.05.13	16.02.18
Total share options as at 31st December 2009		13.89	889,400				
Dr M Slaoui		Weighted average	Number		Vesting date		Lapse date
	vested	grant price	Number	earliest	latest	earliest	latest
Options above market price at year-end:	vested	14.68	73,340	20.02.09	20.02.09	19.02.16	19.02.16
Options below market price at year-end:	vested	11.59	81,850	02.12.05	30.11.07	30.11.12	01.12.14
Total share options as at 31st December 2009		13.05	155,190				
Options above market price at year-end:	unvested	51.38	324,640	19.02.10	18.02.11	17.02.17	16.02.18
Options below market price at year-end:	unvested	33.42	164,690	17.02.12	17.02.12	15.02.19	15.02.19
Total ADS options as at 31st December 2009		45.33	489,330				

This includes those share options held by Dr Slaoui's connected person, who is also an employee of GSK.

[E/O]

U08350.SUB, DocName: 20-F, Doc: 1, Page: 90

Phone

# **Remuneration Report**

GSK granted share options to Executive Directors on an annual basis until 2009. The Directors hold these options under the various share option plans referred to in Note 42 to the financial statements, 'Employee share schemes'. None of the Non-Executive Directors had an interest in any option over the company's shares.

The table below sets out, for share options granted in respect of 2007 and 2008, the performance periods, the performance targets and whether or not the options have vested at 31st December 2009.

					Performance target
			Vesting status	Annualised growth	Percentage of
Grant	Footnote	Performance period	at 31.12.09	in EPS	award vesting
February 2007	а	01.01.07 – 31.12.09	Unvested	> RPI + 6%	100%
February 2008		01.01.08 – 31.12.10	Unvested	RPI + 5%	83%
				RPI + 4%	67%
				RPI + 3%	50%
				< RPI + 3%	0%

a) The performance targets for these share options were not met, and as a result they lapsed on the third anniversary of the date of grant.

The table below sets out, for share options granted in respect of 2009 the performance period and targets.

				Performance target
		Vesting status	Annualised growth	Percentage of
Grant	Performance period	at 31.12.09	in EPS	award vesting
February 2009 – 50% of award	01.01.09 – 31.12.11	Unvested	> RPI + 6%	100%
February 2009 – 50% of award	01.01.09 - 31.12.12	Unvested	RPI + 5%	85%
			RPI + 4%	65%
			RPI + 3%	30%
			< RPI + 3%	0%

The highest and lowest closing prices during the year ended 31st December 2009 for GlaxoSmithKline shares were £13.34 and £9.87, respectively. The highest and lowest prices for GlaxoSmithKline ADS during the year ended 31st December 2009 were \$42.91 and \$27.27, respectively. The market price for a GlaxoSmithKline share on 31st December 2009 was £13.20 (31st December 2008 – £12.85) and for a GlaxoSmithKline ADS was \$42.25 (31st December 2008 – \$37.27). The prices on 19th February 2010 were £12.35 per GlaxoSmithKline share and \$38.26 per GlaxoSmithKline ADS.

### Performance Share Plan (PSP) awards

Performance share awards are made to Executive Directors on an annual basis. The Directors hold these options under the various PSP plans referred to in Note 42 to the financial statements.

Mr A Witty – Shares		Number	Market price on			Vested		Additional shares by	
-	Unvested	granted in	date of		Market			dividends	Unvested
Performance period	at 31.12.08	2009	grant	Number	price	Gain	Lapsed	reinvested	at 31.12.09
01.01.06 - 31.12.08	85,942	_	£14.68	_	_	_	87,126	1,184	_
01.01.07 – 31.12.09	91,821	_	£14.88	_	_	_	_	3,589	95,410
01.01.08 – 31.12.10	232,908	_	£11.47	_	_	_	_	9,102	242,010
01.01.08 – 31.12.10	63,443	-	£12.21	_	-	_	_	2,480	65,923
01.01.09 – 31.12.11	-	470,809	£10.51	_	_	_	_	5,337	476,146

Mr J Heslop – Shares		Number	Market price on			Vested		Additional shares by	
•	Unvested	granted in	date of		Market			dividends	Unvested
Performance period	at 31.12.08	2009	grant	Number	price	Gain	Lapsed	reinvested	at 31.12.09
01.01.06 - 31.12.08	111,613	_	£14.68	_	_	_	113,150	1,537	_
01.01.07 – 31.12.09	113,426	_	£14.88	_	_	_	_	4,433	117,859
01.01.08 - 31.12.10	108,690	_	£11.47	_	_	_	_	4,248	112,938
01.01.09 – 31.12.11		197,740	£10.51	_	-	_		2,242	199,982

GSK Annual Report 2009

87

[E/O]

U08350.SUB, DocName: 20-F, Doc: 1, Page: 91



Phone

88

# Remuneration Report

Dr M Slaoui – Shares		Number	Market price on			Vested		Additional shares by	
Deufermenen er en en ind	Unvested	granted in	date of	Niccostration	Market	Osia	1	dividends	Unvested
Performance period	at 31.12.08	2009	grant	Number	price	Gain	Lapsed	reinvested	at 31.12.09
01.01.06 – 31.12.08	32,055	_	£14.68	16,248	11.91	193,518	16,248	441	
Dr M Slaoui – ADS	Unvested	Number granted in	Market price on date of		Market	Vested		Additional ADS by dividends	Unvested
Performance period	at 31.12.08	2009	grant	Number	price	Gain	Lapsed	reinvested	at 31.12.09
01.01.07 - 31.12.09	76,284	_	\$58.00	_	_	_	_	3,002	79,286
01.01.08 – 31.12.10	73,115	-	\$44.75	_	-	-	-	2,876	75,991
01.01.09 – 31.12.11	-	2,620	\$33.42	-	-	-	-	66	2,686
01.01.09 – 31.12.11		69,000	\$33.50					804	69,804

This includes those performance shares held by Dr Slaoui's connected person, who is also an employee of GSK.

Under the terms of the PSP the number of shares actually vesting is determined following the end of the relevant measurement period and is dependent on GSK's performance during that period as described on pages 78 to 79. The Committee adjusted the comparator group by removing Schering-Plough and Wyeth following their de-listing during 2009, and revised the vesting schedule accordingly. For outstanding and future awards, TSR performance will be measured against the revised comparator group including GSK, as set out below.

Dividends are reinvested on the performance shares awarded to Executives, throughout the performance period and up to the date of the final award. The dividend reinvestment is calculated as of the dividend payment date. Under the terms of the PSP, US participants may defer receipt of all or part of their vested awards. The total gain on vesting of PSP awards made by Executive Directors and connected persons is £193,518 (2008 - £4,826,067).

The following vesting schedules apply to PSP awards made in 2007 and 2008.

				TSR vesting schedule
Award	% of Award	Performance Period	TSR rank with 12 other companies	Percentage of award vesting
2007	100	01.01.07 - 31.12.09	1	100%
2008	100	01.01.08 - 31.12.10	2	100%
			3	87%
			4	74%
			5	61%
			6	48%
			Median	35%
			Below median	0%

The following vesting schedules apply to PSP awards made in 2009.

				TSR vesting schedule
Award	% of Award	Performance Period	TSR rank with 10 other companies	Percentage of award vesting
2009	30	01.01.09 - 31.12.11	1	100%
	30	01.01.09 - 31.12.12	2	100%
			3	100%
			4	80%
			5	55%
			Median	30%
			Below median	0%

Adjusted free cash flow vesting so	chedule
------------------------------------	---------

			Cash flow Targets	
Award	% of Award	Performance Period	£bn	Percentage of award vesting
2009	40	01.01.09 – 31.12.11	13.5 – 16.0	25% – 100%

[E/O]

CRC: 23244 EDGAR 2

# **Remuneration Report**

# Share Value Plan awards

Dr M Slaoui – Shares and ADS		Number	Market price on		V	ested & deferred	
	Unvested	granted in	date of		Market		Unvested
Plan year	at 31.12.08	2009	grant	Number	price	Gain	at 31.12.09
2006 (Shares)	1,200	_	£14.68	1,200	£11.33	£13,596	_
2007 (ADS)	890	_	\$58.00	_	-	_	890
2008 (ADS)	890	-	\$44.75	-	-	_	890
2008 (ADS)	2,980	_	\$48.55	-	-	_	2,980
2009 (ADS)	_	1,490	\$33.42				1,490

As an Executive Director, Dr Slaoui is not eligible to receive awards under the Share Value Plan. The awards shown above reflect the holdings of Dr Slaoui's connected person, an employee of GSK. The awards are subject to three-year vesting periods and vesting is contingent on continued employment with GSK.

### **Pension benefits**

The accrued annual pension benefits and transfer values for Executive Directors in office on 31st December 2009 on retirement are set out below.

The Companies Act 2006 requires disclosure of the accrued benefit at the end of the year, the change in accrued benefit over the year, the transfer value at both the beginning and end of the year and the change in the transfer value over the year. The Listing Rules require additional disclosure of the change in the accrued benefit, net of inflation and the transfer value of this change. Pensions for the Executive Directors have been disclosed in the currency in which the pension is payable.

Executive Directors	Accrued benefit at 31.12.08 000	Accrued benefit at 31.12.09 000	Change in accrued benefit over year 000	Personal contributions made during the year 000	Transfer value at 31.12.08 000	Transfer value at 31.12.09 000	Change in transfer value 000 <sup>*</sup>	Change in accrued benefit over year net of inflation 000	Transfer value of change in accrued benefit* 000
Mr A Witty	£315	£446	£131	£30	£3,848	£6,272	£2,394	£115	£1,638
Mr J Heslop	£170	£201	£31	£16	£2,837	£3,787	£934	£23	£471
Dr M Slaoui	\$131	\$187	\$56	_	\$731	\$1,101	\$370	\$54	\$370
Dr M Slaoui	€55	€59	€4		€608	€647	€39	€3	€39

\* These are shown net of contributions made by the individual.

Mr Witty and Mr Heslop participate in the Glaxo Wellcome Defined Benefit Plan with an accrual rate of 1/30th of final pensionable salary per annum. In 2000 all benefits accrued under the Glaxo Wellcome UK pension arrangements were augmented by the Trustees of the plans by 5% to reflect a distribution of surplus. This augmentation will apply to that element of Mr Witty and Mr Heslop's pension earnings before 31st March 2000.

Mr Witty's and Mr Heslop's transfer values have been calculated on the basis of actuarial advice in accordance with pensions regulation. The transfer value represents the present value of future payments to be made under the pension plan. Mr Witty's annual accrued benefit has increased by £130,556 (£114,770 excluding the effects of inflation), and the transfer value less personal contributions has increased by £2,394,197 over the year. Mr Heslop's annual accrued benefit has increased by £31,040 (£22,504 excluding the effects of inflation) and the transfer value less personal contributions has increased by £934,150 over the year.

[E/O]

U08350.SUB, DocName: 20-F, Doc: 1, Page: 93

#### 90

### **Remuneration Report**

Dr Slaoui is a member of the US Executive Cash Balance Pension Plan. The plan provides for an Executive Pension Credit, under which GSK makes annual contributions calculated as a percentage of the executive's base salary. GSK makes contributions at 38% of base pay. The fund increases at an interest rate set annually in advance based on the 30 year US Treasury bond rate to provide a cash sum at retirement. The plan has no entitlement to a spouse's pension or to pension increases.

The transfer value, or cash sum, has increased by \$369,981 for Dr Slaoui over the year as a result of further accumulation of interest and contributions paid by the company.

Dr Slaoui was an active participant in the Belgium Fortis Plan until 31st May 2006. This plan is a defined benefit plan with a lump sum payable at normal retirement which is age 60 for the plan. The transfer value, or cash sum, of Dr Slaoui's plan has increased by €38,893 over the year as a result of further accumulation of interest.

Dr Slaoui is a member of the US Retirement Savings Plan, a 401k savings scheme open to all US employees and the Executive Supplemental Savings Plan, a savings scheme open to executives to accrue benefits above US government limits imposed on the Retirement Savings Plan. Contributions to both plans are invested in a range of funds and the value of the accumulated funds is paid at retirement.

During 2009, contributions of \$108,249 (£69,390) were paid into these two schemes by GSK in respect of Dr Slaoui.

### **Directors and Senior Management**

Further information is also provided on compensation and interests of Directors and Senior Management as a group ('the group'). For this purpose, the group is defined as the Executive and Non-Executive Directors and members of the CET. For the financial year 2009, the total compensation paid to members of the group for the periods during which they served in that capacity was £23,187,437, the aggregate increase in accrued pension benefits, net of inflation, was £1,225,166 and the aggregate payment to defined contribution schemes was £393,409.

During 2009, the members of the group were granted 941,000 share options and 665,940 ADS options under the Share Option plan, were awarded 1,073,049 shares and 308,370 ADS under the Performance Share Plan, were awarded 2,500 shares and 1,490 ADS under the Share Value Plan. No notional shares or ADS were granted under the Deferred Investment Award Plan in 2009. Members of the group were awarded through the reinvestment of dividends 61,370 shares and 20,218 ADS in the Performance Share Plan and 4,854 notional shares in the Deferred Investment Award Plan.

GSK Annual Report 2009

At 19th February 2010, the group (comprising 27 persons) owned 872,256 shares and 85,156 ADS, constituting less than 2% of the issued share capital of the company (with none of such 27 persons beneficially owning 1% or more of the issued share capital of the company). The group also held, at that date: options to purchase 7,269,817 shares and 2,109,720 ADS; 2,263,230 shares and 748,782 ADS awarded under the Performance Share Plan, including those shares and ADS that are vested and deferred; 40,139 vested and deferred ADS under the legacy SmithKline Beecham Mid-Term Incentive Plan; 20,130 shares and 6,250 ADS awarded under the Deferred Investment Award Plan. These holdings were issued under the various executive share option plans described in Note 42 to the financial statements, 'Employee share schemes'.

### **Directors' interests in contracts**

Except as described in Note 35 to the financial statements, 'Related party transactions', during or at the end of the financial year no Director or connected person had any material interest in any contract of significance in relation to the Group's business with a Group company.

# Basis of preparation

The Directors' Remuneration Report has been prepared in accordance with the Companies Act 2006 and The Large and Medium-sized Companies and Groups (Accounts and Reports) Regulations 2008 (the Regulations) and meets the relevant requirements of the FSA Listing Rules.

The Remuneration report has been approved by the Board of Directors and signed on its behalf by

### Sir Christopher Gent

Chairman 24th February 2010

U08350.SUB, DocName: 20-F, Doc: 1, Page: 94

CRC: 40410 EDGAR 2 Phone

# **Financial statements**

The financial statements provide a summary of the Group's financial performance throughout 2009 and its position as at 31st December 2009. The consolidated financial statements are prepared in accordance with the IFRS as adopted by the European Union and also IFRS as issued by the **International Accounting Standards** Board.

### **Financial statements**

The consolidated financial statements present the profit and cash flow for the year and the balance sheet position at the end of the year.

### Notes to the financial statements

The notes to the financial statements provide supporting analyses to the primary statements.

Directors' statement of responsibilities	92
Report of Independent Registered Public Accounting	
Firm	93
Financial statements	
Consolidated income statement	94
Consolidated statement of comprehensive income	94
Consolidated balance sheet	96
Consolidated statement of changes in equity	97
Consolidated cash flow statement	98
Notes to the financial statements	
1. Presentation of the financial statements	99
<ol><li><u>Accounting principles and policies</u></li></ol>	100
3. Key accounting judgements and estimates	104
<ol> <li><u>New accounting requirements</u></li> </ol>	106
<u>5. Exchange rates</u>	106
6. Segment information	107
7. Major restructuring programmes	110
8. Other operating income	112
9. Operating profit	112
10. Employee costs	113
11. Finance income	113
12. Finance costs	114
13. Associates and joint ventures	114
14. Taxation	115
15. Earnings per share	117
16. Dividends	118
17. Property, plant and equipment	118
18. Goodwill	120
<u>19. Other intangible assets</u>	123
20. Investments in associates and joint ventures	125 126
21. Other investments 22. Other non-current assets	126
23. Inventories	126
24. Trade and other receivables	120
25. Cash and cash equivalents	127
26. Assets held for sale	127
27. Trade and other payables	128
28. Pensions and other post-employment benefits	128
29. Other provisions	136
30. Other non-current liabilities	138
31. Contingent liabilities	138
32. Net debt	138
33. Share capital and share premium account	140
34. Movements in equity	141
35. Related party transactions	142
36. Adjustments reconciling profit after tax to	
operating cash flows	142
37. Reconciliation of net cash flow to movement in	
<u>net debt</u>	143
38. Acquisitions and disposals	143
<u>39. Commitments</u>	151
40. Post balance sheet events	151
41. Financial instruments and related disclosures	152
42. Employee share schemes	161
43. Principal Group companies	166
44. Legal proceedings	169

U08350.SUB, DocName: 20-F, Doc: 1, Page: 95



92

# Directors' statement of responsibilities

# Directors' statement of responsibilities in relation to the Group financial statements

The Directors are responsible for preparing the Annual Report, the Remuneration Report and the Group financial statements in accordance with applicable law and regulations.

Company law requires the Directors to prepare financial statements for each financial year. Under that law the Directors have elected to prepare the Group financial statements in accordance with International Financial Reporting Standards (IFRS) as adopted by the European Union. In preparing the Group financial statements, the Directors have also elected to comply with IFRS, as issued by the International Accounting Standards Board (IASB). Under company law the Directors must not approve the Group financial statements unless they are satisfied that they give a true and fair view of the state of affairs of the Group and of the profit or loss of the Group for that period.

In preparing those financial statements, the Directors are required to:

- select suitable accounting policies and then apply them consistently;
- make judgements and accounting estimates that are reasonable and prudent;
- state that the Group financial statements comply with IFRS as adopted by the European Union and IFRS as issued by the IASB, subject to any material departures disclosed and explained in the financial statements.

The Directors are responsible for keeping adequate accounting records that are sufficient to show and explain the company's transactions and disclose with reasonable accuracy at any time the financial position of the Group and to enable them to ensure that the Group financial statements and the Directors' Remuneration Report comply with the Companies Act 2006 and Article 4 of the IAS Regulation. They are also responsible for safeguarding the assets of the Group and hence for taking reasonable steps for the prevention and detection of fraud and other irregularities.

The Group financial statements for the year ended 31st December 2009, comprising principal statements and supporting notes, are set out in 'Financial statements' on pages 94 and 176 of this Report.

The responsibilities of the auditors in relation to the Group financial statements are set out in the Report of Independent Registered Public Accounting Firm on page 93.

The Group financial statements for the year ended 31st December 2009 are included in the Annual Report. The Directors are responsible for the maintenance and integrity of the Annual Report on the website in accordance with UK legislation governing the preparation and dissemination of financial statements. Access to the website is available from outside the UK, where comparable legislation may be different.

Each of the current Directors, whose names and functions are listed in the Corporate governance section of the Annual Report 2009 confirms that, to the best of his or her knowledge:

 the Group financial statements, which have been prepared in accordance with IFRS as adopted by the EU and IFRS as issued by IASB, give a true and fair view of the assets, liabilities, financial position and profit of the Group; and

GSK Annual Report 2009

 the Business review section contained in the Annual Report includes a fair review of the development and performance of the business and the position of the Group, together with a description of the principal risks and uncertainties that it faces.

### **Disclosure of information to auditors**

The Directors in office at the date of this Report have each confirmed that:

- so far as he or she is aware, there is no relevant audit information of which the company's auditors are unaware; and
- he or she has taken all the steps that he or she ought to have taken as a Director to make himself or herself aware of any relevant audit information and to establish that the company's auditors are aware of that information.

This confirmation is given and should be interpreted in accordance with the provisions of Section 418 of the Companies Act 2006.

### Going concern basis

The Business review on pages 6 to 53 contains information on the performance of the Group, its financial position, cash flows, net debt position and borrowing facilities. Further information, including Treasury risk management policies, exposures to market and credit risk and hedging activities, is given in Note 41 to the financial statements, 'Financial instruments and related disclosures'.

After making enquiries, the Directors have a reasonable expectation that the Group has adequate resources to continue in operational existence for the foreseeable future. For this reason, they continue to adopt the going concern basis in preparing the financial statements.

### Internal control

The Board, through the Audit & Risk Committee, has reviewed the assessment of risks and the internal control framework that operates in GSK and has considered the effectiveness of the system of internal control in operation in the Group for the year covered by this report and up to the date of its approval by the Board of Directors.

## The Combined Code

The Board considers that GlaxoSmithKline plc applies the Main Principles of the Combined Code on Corporate Governance of the Financial Reporting Council, as described under 'Corporate governance' on pages 54 to 72, and has complied with its provisions except as described on page 71.

As required by the Listing Rules of the Financial Services Authority, the auditors have considered the Directors' statement of compliance in relation to those points of the Combined Code which are specified for their review.

### Annual Report

The Annual Report for the year ended 31st December 2009, comprising the Report of the Directors, the Remuneration Report, the Financial statements and additional information for investors, has been approved by the Board of Directors and signed on its behalf by

### Sir Christopher Gent Chairman

24th February 2010

# **Report of Independent Registered Public Accounting Firm**

[E/O]

CRC: 5734

EDGAR 2

To the Board of Directors and Shareholders of GlaxoSmithKline plc

BOWNE INTEGRATED TYPESETTING SYSTEM Site: BOWNE OF LONDON Name: GLAXOSMITHKLINE

U08350.SUB, DocName: 20-F, Doc: 1, Page: 96

In our opinion, the accompanying consolidated balance sheets and the related consolidated income statement, consolidated statements of cash flows, consolidated statements of comprehensive income and, consolidated statement of changes in equity present fairly, in all material respects, the financial position of GlaxoSmithKline plc and its subsidiaries at 31st December 2009 and 31st December 2008, and the results of their operations and cash flows for each of the three years in the period ended 31st December 2009, in conformity with International Financial Reporting Standards (IFRSs) as issued by the International Accounting Standards Board. Also, in our opinion the Company maintained, in all material respects, effective internal control over financial reporting as of 31st December 2009, based on criteria established in Internal Control – Integrated Framework issued by the Committee of Sponsoring Organizations of the Treadway Commission COSO. The Company's management is responsible for these financial statements, for maintaining effective internal control over financial reporting and for its assessment of the effectiveness of internal control over financial reporting, included in 'Managements annual report on internal control over financial reporting' on page 72. Our responsibility is to express opinions on these financial statements and on the Company's internal control over financial reporting based on our integrated audits. We conducted our audits in accordance with the standards of the Public Company Accounting Oversight Board (United States). Those standards require that we plan and perform the audits to obtain reasonable assurance about whether the financial statements are free of material misstatement and whether effective internal control over financial reporting was maintained in all material respects. Our audits of the financial statements included examining, on a test basis, evidence supporting the amounts and disclosures in the financial statements, assessing the accounting principles used and significant estimates made by management, and evaluating the overall financial statement presentation. Our audit of internal control over financial reporting included obtaining an understanding of internal control over financial reporting, assessing the risk that a material weakness exists, and testing and evaluating the design and operating effectiveness of internal control based on the assessed risk. Our audits also included performing such other procedures as we considered necessary in the circumstances. We believe that our audits provide a reasonable basis for our opinions.

A company's internal control over financial reporting is a process designed to provide reasonable assurance regarding the reliability of financial reporting and the preparation of financial statements for external purposes in accordance with generally accepted accounting principles. A company's internal control over financial reporting includes those policies and procedures that (i) pertain to the maintenance of records that, in reasonable detail, accurately and fairly reflect the transactions and dispositions of the assets of the company; (ii) provide reasonable assurance that transactions are recorded as necessary to permit preparation of financial statements in accordance with generally accepted accounting principles, and that receipts and expenditures of the company are being made only in accordance with authorizations of management and directors of the company; and (iii) provide reasonable assurance regarding prevention or timely detection of unauthorized acquisition, use, or disposition of the company's assets that could have a material effect on the financial statements

Because of its inherent limitations, internal control over financial reporting may not prevent or detect misstatements. Also, projections of any evaluation of effectiveness to future periods are subject to the risk that controls may become inadequate because of changes in conditions, or that the degree of compliance with the policies or procedures may deteriorate.

PricewaterhouseCoopers LLP London United Kingdom 1st March 2010

[E/O]

U08350.SUB, DocName: 20-F, Doc: 1, Page: 97

CRC: 52719 EDGAR 2

94

# **Consolidated income statement**

for the year ended 31st December 2009

				2009
	Notes	Results before major restructuring £m	Major restructuring £m	Total £m
Turnover	6	28,368	-	28,368
Cost of sales		(7,095)	(285)	(7,380)
Gross profit		21,273	(285)	20,988
Selling, general and administration		(9,200)	(392)	(9,592)
Research and development	_	(3,951)	(155)	(4,106)
Other operating income	8	1,135		1,135
Operating profit	9,10	9,257	(832)	8,425
Finance income	11	70	_	70
Finance costs	12	(780)	(3)	(783)
Profit on disposal of interest in associate		115	-	115
Share of after tax profits of associates and joint ventures	13	64		64
Profit before taxation		8,726	(835)	7,891
Taxation	14	(2,443)	221	(2,222)
Profit after taxation for the year		6,283	(614)	5,669
Profit attributable to minority interests		138	_	138
Profit attributable to shareholders		6,145	(614)	5,531
		6,283	(614)	5,669
Basic earnings per share (pence)	15			109.1p
Diluted earnings per share (pence)	15			108.2p

The calculation of 'Results before major restructuring' is described in Note 1, 'Presentation of the financial statements'.

# **Consolidated statement of comprehensive income** for the year ended 31st December 2009

	2009 £m
Profit for the year	5,669
Exchange movements on overseas net assets and net investment hedges	(194)
Reclassification of exchange on liquidation of overseas subsidiary	(44)
Tax on exchange movements	19
Fair value movements on available-for-sale investments	42
Deferred tax on fair value movements on available-for-sale investments	(24)
Reclassification of fair value movements on available-for-sale investments	-
Deferred tax reversed on reclassification of available-for-sale investments	13
Actuarial (losses)/gains on defined benefit plans	(659)
Deferred tax on actuarial movements in defined benefit plans	183
Fair value movements on cash flow hedges	(6)
Deferred tax on fair value movements on cash flow hedges	2
Reclassification of cash flow hedges to income and expense	1
Fair value movement on subsidiary acquisition	(6)
Other comprehensive (expense)/income for the year	(673)
Total comprehensive income for the year	4,996
Total comprehensive income for the year attributable to:	
Shareholders	4,895
Minority interests	101
Total comprehensive income for the year	4,996

# Phone: 020-7551-5000 Operator: BOL00010T Date: 1-MAR-2010 11:44:50.90 BOT U08350 098.00.00.00 0/8

CRC: 10855	
EDCAD	1
EDGAR	4

95

2007		2008		
	Results			Results
Major restructuring Total	before major restructuring	Total	Major	before major
restructuring Total £m £m	£m	£m	restructuring £m	restructuring £m
- 22,716	22,716	24,352		24,352
(111) (5,317)	(5,206)	(6,415)	(639)	(5,776)
(111) 17,399	17,510	17,937	(639)	18,576
(137) (6,954)	(6,817)	(7,656)	(304)	(7,352)
(90) (3,327)	(3,237)	(3,681)	(175)	(3,506)
- 475	475	541	_	541
(338) 7,593	7,931	7,141	(1,118)	8,259
- 262	262	313	_	313
- (453)	(453)	(843)	(5)	(838)
	-	-	_	-
50	50	48	_	48
(338) 7,452	7,790	6,659	(1,123)	7,782
77 (2,142)	(2,219)	(1,947)	284	(2,231)
(261) 5,310	5,571	4,712	(839)	5,551
- 96	96	110	_	110
(261) 5,214	5,475	4,602	(839)	5,441
(261) 5,310	5,571	4,712	(839)	5,551
94.4p		88.6p		
93.7p		88.1p		

2008 <b>£m</b>	2007 £m
4,712	5,310
1,017	411
84	-
15	21
(47)	(53)
5	8
(34) 3	(46) 11
3	11
(1,370)	671
441	(195)
6	(6)
(3)	(6) 2
	_
117	824
4,829	6,134
4,670	6,012
159	122
4,829	6,134

[E/O]

U08350.SUB, DocName: 20-F, Doc: 1, Page: 99

CRC: 17172 EDGAR 2

96

# Consolidated balance sheet

as at 31st December 2009

	Notes	2009 £m	2008 £m
Non-current assets			
Property, plant and equipment	17	9,374	9,678
Goodwill	18	3,361	2,101
Other intangible assets	19	8,183	5,869
Investments in associates and joint ventures	20	895	552
Other investments	21	454	478
Deferred tax assets	14	2,374	2,760
Derivative financial instruments	41	68	107
Other non-current assets	22	583	579
Total non-current assets		25,292	22,124
Current assets			
Inventories	23	4,064	4,056
Current tax recoverable	14	58	76
Trade and other receivables	24	6,492	6,265
Derivative financial instruments	41	129	856
Liquid investments	32	268	391
Cash and cash equivalents	25	6,545	5,623
Assets held for sale	26	14	2
Total current assets		17,570	17,269
Total assets		42,862	39,393
Current liabilities			
Short-term borrowings	32	(1,471)	(956)
Trade and other payables	27	(6,772)	(6,075)
Derivative financial instruments	41	(168)	(752)
Current tax payable	14	(1,451)	(780)
Short-term provisions	29	(2,256)	(1,454)
Total current liabilities		<u>(12,118</u> )	(10,017)
Non-current liabilities			
Long-term borrowings	32	(14,786)	(15,231)
Deferred tax liabilities	14	(645)	(714)
Pensions and other post-employment benefits	28	(2,981)	(3,039)
Other provisions	29	(985)	(1,645)
Derivative financial instruments	41	_	(2)
Other non-current liabilities	30	(605)	(427)
Total non-current liabilities		(20,002)	(21,058)
Total liabilities		(32,120)	(31,075)
Net assets		10,742	8,318
Equity			
Share capital	33	1,416	1,415
Share premium account	33	1,368	1,326
Retained earnings	34	6,321	4,622
Other reserves	34	900	568
Shareholders' equity		10,005	7,931
Minority interests		737	387
Total equity		10,742	8,318

Approved by the Board on 24th February 2010

# Sir Christopher Gent

Chairman

U08350.SUB, DocName: 20-F, Doc: 1, Page: 100

# **Consolidated statement of changes in equity** for the year ended 31st December 2009

	Shareholders' equity						
	Share	Share	Retained	Other		Minority	Total
	capital	premium	earnings	reserves	Total	interests	equity
	£m	£m	£m	£m	£m	£m	£m
At 1st January 2007	1,498	858	6,965	65	9,386	262	9,648
Profit for the year	_	-	5,214	-	5,214	96	5,310
Other comprehensive income for the year	-	-	890	(92)	798	26	824
Distributions to minority interests	-	_	-	_	_	(77)	(77)
Dividends to shareholders	-	-	(2,793)	-	(2,793)	_	(2,793)
Ordinary shares issued	9	408	_	-	417	-	417
Ordinary shares purchased and cancelled	(4)	_	(213)	4	(213)	-	(213)
Ordinary shares purchased and held as Treasury	. ,		. ,		. ,		. ,
shares	_	-	(3,537)	-	(3,537)	-	(3,537)
Ordinary shares acquired by ESOP Trusts	_	_	_	(26)	(26)	_	(26)
Ordinary shares transferred by ESOP Trusts	_	_	_	116	116	_	116
Write-down of shares held by ESOP Trusts	_	_	(292)	292	_	_	-
Share-based incentive plans	_	_	237		237	_	237
Tax on share-based incentive plans	-	-	4	_	4	_	4
At 31st December 2007	1,503	1,266	6,475	359	9,603	307	9,910
Profit for the year	_		4,602	_	4.602	110	4,712
Other comprehensive income for the year	_	_	121	(53)	68	49	117
Distributions to minority interests	_	_	_	()	_	(79)	(79)
Dividends to shareholders	_	_	(2,929)	_	(2,929)	(	(2,929)
Ordinary shares issued	2	60	(_,0_0)	_	62	_	62
Ordinary shares purchased and cancelled	(90)	_	(3,706)	90	(3,706)	_	(3,706)
Ordinary shares acquired by ESOP Trusts	(00)	_	(0,700)	(19)	(19)	_	(19)
Ordinary shares transferred by ESOP Trusts	_	_	_	10	10	_	10
Write-down of shares held by ESOP Trusts	_	_	(181)	181	_	_	-
Share-based incentive plans	_	_	241	_	241	_	241
Tax on share-based incentive plans	_	_	(1)	_	(1)	_	(1)
At 31st December 2008	1,415	1,326	4,622	568	7,931	387	8,318
Profit for the year	1,415	1,520	5,531	- 500	5,531	138	5.669
Other comprehensive expense for the year	_	_	(663)	27	(636)	(37)	(673)
Distributions to minority interests			(003)	21	(000)	(89)	(89)
Changes in minority shareholdings	_	_	-	-	-	338	338
Put option over minority interest	—	-	-	(2)	(2)		(2)
Dividends to shareholders	_	_	(3,003)	(2)	(3.003)	_	(3,003)
Ordinary shares issued	-	42	(3,003)	-	(3,003)	-	(3,003)
	I		-	(57)	-	-	-
Ordinary shares acquired by ESOP Trusts	-	-	-	(57) 13	(57) 13	-	(57) 13
Ordinary shares transferred by ESOP Trusts	_	-	(051)	-	-	-	13
Write-down of shares held by ESOP Trusts	-	-	(351)	351		-	-
Share-based incentive plans	-	-	171	-	171	-	171
Tax on share-based incentive plans			14		14		14
At 31st December 2009	1,416	1,368	6,321	900	10,005	737	10,742

[E/O]

U08350.SUB, DocName: 20-F, Doc: 1, Page: 101

CRC: 45506 EDGAR 2

98

# **Consolidated cash flow statement**

for the year ended 31st December 2009

	Notes	2009 £m	2008 £m	2007 £m
Cash flow from operating activities				
Profit after taxation for the year		5,669	4,712	5,310
Adjustments reconciling profit after tax to operating cash flows	36	3,876	4,343	2,770
Cash generated from operations		9,545	9,055	8,080
Taxation paid		(1,704)	(1,850)	(1,919)
Net cash inflow from operating activities		7,841	7,205	6,161
Cash flow from investing activities				<i></i>
Purchase of property, plant and equipment		(1,418)	(1,437)	(1,516)
Proceeds from sale of property, plant and equipment		48	20	35
Purchase of intangible assets		(455)	(632)	(627)
Proceeds from sale of intangible assets		356	171	9
Purchase of equity investments		(154)	(87)	(186)
Proceeds from sale of equity investments		59	42	45
Purchase of businesses, net of cash acquired	38	(2,792)	(454)	(1,027)
Investments in associates and joint ventures	38	(29)	(9)	(1)
Decrease/(increase) in liquid investments		87	905	(39)
Interest received		90	320	247
Dividends from associates and joint ventures		17	12	12
Proceeds from disposal of associates		178		
Net cash outflow from investing activities		(4,013)	(1,149)	(3,048)
Cash flow from financing activities Proceeds from own shares for employee share options Shares acquired by ESOP Trusts Issue of share capital Purchase of own shares for cancellation Purchase of Treasury shares Increase in long-term loans Repayment of long-term loans Increase in short-term loans Repayment of short-term loans Net repayment of obligations under finance leases Interest paid Dividends paid to shareholders Dividends paid to minority interests Other financing cash flows Net cash outflow from financing activities	33	13 (57) 43 - 1,358 - 646 (748) (48) (780) (3,003) (89) (109) (2,774)	$\begin{array}{r} 9\\(19)\\62\\(3,706)\\-\\5,523\\-\\275\\(3,334)\\(48)\\(730)\\(2,929)\\(79)\\68\\-\\(4,908)\end{array}$	116 (26) 417 (213) (3,538) 3,483 (207) 2,057 (425) (39) (378) (2,793) (77) (79) (1,702)
				<u>.</u>
Increase in cash and bank overdrafts	37	1,054	1,148	1,411
Exchange adjustments		(158)	1,103	48
Cash and bank overdrafts at beginning of year		5,472	3,221	1,762
Cash and bank overdrafts at end of year		6,368	5,472	3,221
Cash and bank overdrafts at end of year comprise:				
Cash and cash equivalents		6,545	5,623	3,379
Overdrafts		(177)	<u>    (151</u> )	(158)
		6,368	5,472	3,221

[E/O]

U08350.SUB, DocName: 20-F, Doc: 1, Page: 102

# Notes to the financial statements

# **1** Presentation of the financial statements

### **Description of business**

GlaxoSmithKline is a major global healthcare group which is engaged in the creation and discovery, development, manufacture and marketing of pharmaceutical products including vaccines, overthe-counter (OTC) medicines and health-related consumer products. GSK's principal pharmaceutical products include medicines in the following therapeutic areas: respiratory, anti-virals, central nervous system, cardiovascular and urogenital, metabolic, anti-bacterials, oncology and emesis, dermatalogicals and vaccines.

### Compliance with applicable law and IFRS

The financial statements have been prepared in accordance with the Companies Act 2006, Article 4 of the IAS Regulation and International Accounting Standards (IAS) and International Financial Reporting Standards (IFRS) and related interpretations, as adopted by the European Union.

The financial statements are also in compliance with IFRS as issued by the International Accounting Standards Board.

### **Composition of financial statements**

The consolidated financial statements are drawn up in Sterling, the functional currency of GlaxoSmithKline plc, and in accordance with IFRS accounting presentation. The financial statements comprise:

- ٠ Consolidated income statement
- Consolidated statement of comprehensive income
- Consolidated balance sheet
- Consolidated statement of changes in equity
- Consolidated cash flow statement
- Notes to the financial statements.

### Accounting convention

The financial statements have been prepared using the historical cost convention, as modified by the revaluation of certain items, as stated in the accounting policies.

### **Financial period**

These financial statements cover the financial year from 1st January to 31st December 2009, with comparative figures for the financial years from 1st January to 31st December 2008 and, where appropriate, from 1st January to 31st December 2007.

### **Composition of the Group**

A list of the subsidiary and associated undertakings which, in the opinion of the Directors, principally affected the amount of profit or the net assets of the Group is given in Note 43, 'Principal Group companies'

Presentation of restructuring costs In October 2007, the Board approved the implementation of a detailed formal plan for, and GSK announced, a significant new Operational Excellence restructuring programme. A second formal plan, representing a significant expansion of the Operational Excellence programme, was approved by the Board and announced in February 2009. A further expansion was approved by the Board and announced in February 2010. This restructuring programme, comprising these detailed formal plans, covers all areas of GSK's business, including manufacturing, selling, R&D and infrastructure.

With an estimated total cost of approximately £4.5 billion, the expanded programme is expected to deliver annual pre-tax savings of approximately £2.2 billion by the time it is substantially complete in 2012. Given the extent and cost of the Operational Excellence programme, management believes it has a material impact on GSK's operating results and on the manner in which GSK's business is conducted. GSK presents the restructuring costs incurred solely as a direct result of the Operational Excellence programme in a separate column in the income statement titled 'Major restructuring'.

In addition to the restructuring costs of the Operational Excellence programme, the major restructuring column in the income statement includes restructuring costs incurred solely as a direct result of any restructuring programmes that follow, and relate to, material acquisitions where the operations of the acquired business overlap extensively with GSK's existing operations. The restructuring activities that follow, and relate to, such acquisitions are of the same nature as those undertaken under the Operational Excellence programme and are also carried out following a detailed formal plan. Management therefore considers it appropriate to present the costs of these restructuring activities in the same manner. The \$1.65 billion (£814 million) acquisition of Reliant Pharmaceuticals in December 2007 and the \$3.6 billion (£2.2 billion) acquisition of Stiefel Laboratories in July 2009 are the only acquisitions since October 2007 that meet the criteria set out above and are the only acquisitions where the costs incurred as a direct result of a related restructuring programme have been included within the major restructuring column.

The Group's results before the costs of the Operational Excellence programme and acquisition-related restructuring programmes meeting the criteria described above are also presented in a separate column in the income statement and are described as 'Results before major restructuring'. This presentation, which GSK intends to apply consistently to future major restructuring programmes that have a material impact on GSK's operating results and on the manner in which GSK's business is conducted, has been adopted to show clearly the Group's results both before and after the costs of these restructuring programmes. Management believes that this presentation assists investors in gaining a clearer understanding of the Group's financial performance and in making projections of future financial performance, as results that include such costs, by virtue of their size and nature, have limited comparative value. This presentation is also consistent with the way management assesses the Group's financial performance.

Any restructuring costs that do not arise solely as a direct result of the Operational Excellence programme and restructuring programmes following, and relating to, acquisitions meeting the criteria described above continue to be reported in operating expenses within results before major restructuring

[E/O]

U08350.SUB, DocName: 20-F, Doc: 1, Page: 103



#### 100

Notes to the financial statements

# 1 Presentation of the financial statements continued

### Accounting principles and policies

The preparation of the financial statements in conformity with generally accepted accounting principles requires management to make estimates and assumptions that affect the reported amounts of assets and liabilities and disclosure of contingent assets and liabilities at the date of the financial statements and the reported amounts of revenues and expenses during the reporting period. Actual results could differ from those estimates.

The financial statements have been prepared in accordance with the Group's accounting policies approved by the Board and described in Note 2, 'Accounting principles and policies'. Information on the application of these accounting policies, including areas of estimation and judgement is given in Note 3, 'Key accounting judgements and estimates'. Where appropriate, comparative figures are reclassified to ensure a consistent presentation with current year information.

### Implementation of new accounting standards

With effect from 1st January 2009, GSK has implemented IFRS 8 'Operating segments', IAS 1 (Revised) 'Presentation of financial statements', IAS 23 (Revised) 'Borrowing costs' and minor amendments to a number of other accounting standards. The implementation of IFRS 8 has resulted in changes to the segmental information reported by GSK. Comparative information has been presented on a consistent basis. Further information is given in Note 6, 'Segment information'.

### 2 Accounting principles and policies

### Consolidation

The consolidated financial statements include:

- the assets and liabilities, and the results and cash flows, of the company and its subsidiaries, including ESOP Trusts
- the Group's share of the results and net assets of associates and joint ventures.

The financial statements of entities consolidated are made up to 31st December each year.

Entities over which the Group has the power to govern the financial and operating policies are accounted for as subsidiaries. Where the Group has the ability to exercise joint control, the entities are accounted for as joint ventures, and where the Group has the ability to exercise significant influence, they are accounted for as associates. The results and assets and liabilities of associates and joint ventures are incorporated into the consolidated financial statements using the equity method of accounting.

Interests acquired in entities are consolidated from the date the Group acquires control and interests sold are de-consolidated from the date control ceases.

Transactions and balances between subsidiaries are eliminated and no profit before tax is taken on sales between subsidiaries until the products are sold to customers outside the Group. The relevant proportion of profits on transactions with joint ventures and associates is also deferred until the products are sold to third parties. Deferred tax relief on unrealised intra-Group profit is accounted for only to the extent that it is considered recoverable.

Goodwill arising on the acquisition of interests in subsidiaries, joint ventures and associates, representing the excess of the acquisition cost over the Group's share of the fair values of the identifiable assets, liabilities and contingent liabilities acquired, is capitalised as a separate item in the case of subsidiaries and as part of the cost of investment in the case of joint ventures and associates. Goodwill is denominated in the currency of the operation acquired. Where the cost of acquisition is below the fair value of the net assets acquired, the difference is recognised directly in the income statement.

[E/O]

U08350.SUB, DocName: 20-F, Doc: 1, Page: 104

CRC: 12408 EDGAR 2

# Notes to the financial statements

### 2 Accounting principles and policies continued

### Foreign currency translation

Foreign currency transactions are booked in the functional currency of the Group company at the exchange rate ruling on the date of transaction. Foreign currency monetary assets and liabilities are retranslated into the functional currency at rates of exchange ruling at the balance sheet date. Exchange differences are included in the income statement.

On consolidation, assets and liabilities, including related goodwill, of overseas subsidiaries, associates and joint ventures, are translated into Sterling at rates of exchange ruling at the balance sheet date. The results and cash flows of overseas subsidiaries, associates and joint ventures are translated into Sterling using average rates of exchange.

Exchange adjustments arising when the opening net assets and the profits for the year retained by overseas subsidiaries, associates and joint ventures are translated into Sterling, less exchange differences arising on related foreign currency borrowings which hedge the Group's net investment in these operations, are taken to a separate component of equity.

When translating into Sterling the assets, liabilities, results and cash flows of overseas subsidiaries, associates and joint ventures which are reported in currencies of hyper-inflationary economies, adjustments are made where material to reflect current price levels. Any loss on net monetary assets is charged to the consolidated income statement.

### Revenue

Revenue is recognised in the income statement when goods or services are supplied or made available to external customers against orders received, title and risk of loss is passed to the customer, and reliable estimates can be made of relevant deductions. Turnover represents net invoice value after the deduction of discounts and allowances given and accruals for estimated future rebates and returns. The methodology and assumptions used to estimate rebates and returns are monitored and adjusted regularly in the light of contractual and legal obligations, historical trends, past experience and projected market conditions. Market conditions are evaluated using wholesaler and other third-party analyses, market research data and internally generated information. Value added tax and other sales taxes are excluded from revenue.

Where the Group co-promotes a product and the third party records the sale, the Group records its share of revenue as co-promotion income within turnover. The nature of co-promotion activities is such that the Group records no costs of sales. Pharmaceutical turnover includes co-promotion revenue of £439 million (2008 – £378 million; 2007 – £274 million).

Royalty income is recognised in other operating income on an accruals basis in accordance with the terms of the relevant licensing agreements.

### Expenditure

Expenditure is recognised in respect of goods and services received when supplied in accordance with contractual terms. Provision is made when an obligation exists for a future liability in respect of a past event and where the amount of the obligation can be reliably estimated. Manufacturing start-up costs between validation and the achievement of normal production are expensed as incurred. Advertising and promotion expenditure is charged to the income statement as incurred. Shipment costs on intercompany transfers are charged to cost of sales; distribution costs on sales to customers are included in selling, general and administrative expenditure.

Restructuring costs are recognised and provided for, where appropriate, in respect of the direct expenditure of a business reorganisation where the plans are sufficiently detailed and well advanced, and where appropriate communication to those affected has been undertaken.

### **Research and development**

Research and development expenditure is charged to the income statement in the period in which it is incurred. Development expenditure is capitalised when the criteria for recognising an asset are met, usually when a regulatory filing has been made in a major market and approval is considered highly probable. Property, plant and equipment used for research and development is depreciated in accordance with the Group's policy.

#### Environmental expenditure

Environmental expenditure related to existing conditions resulting from past or current operations and from which no current or future benefit is discernible is charged to the income statement. The Group recognises its liability on a site-by-site basis when it can be reliably estimated. This liability includes the Group's portion of the total costs and also a portion of other potentially responsible parties' costs when it is probable that they will not be able to satisfy their respective shares of the clean-up obligation. Recoveries of reimbursements are recorded as assets when virtually certain.

### Legal and other disputes

Provision is made for the anticipated settlement costs of legal or other disputes against the Group where an outflow of resources is considered probable and a reasonable estimate can be made of the likely outcome. In addition, provision is made for legal or other expenses arising from claims received or other disputes. In respect of product liability claims related to products where there is sufficient history of claims made and settlements, an incurred but not reported (IBNR) actuarial technique is used to determine a reasonable estimate of the Group's exposure to unasserted claims for those products and a provision is made on that basis.

No provision is made for other unasserted claims. In respect of a number of legal proceedings in which the Group is involved, it is not possible to make a reasonable estimate of the expected financial effect, if any, that will result from ultimate resolution of the proceedings. In these cases, the Group may disclose information with respect to the nature and facts of the case but no provision is typically made. Costs associated with claims made by the Group against third parties are charged to the income statement as they are incurred.

GSK Annual Report 2009

101

[E/O]

U08350.SUB, DocName: 20-F, Doc: 1, Page: 105



#### 102

Notes to the financial statements

# 2 Accounting principles and policies continued

### Pensions and other post-employment benefits

The costs of providing pensions under defined benefit schemes are calculated using the projected unit credit method and spread over the period during which benefit is expected to be derived from the employees' services, consistent with the advice of qualified actuaries. Pension obligations are measured as the present value of estimated future cash flows discounted at rates reflecting the yields of high quality corporate bonds.

Pension scheme assets are measured at fair value at the balance sheet date. Actuarial gains and losses, differences between the expected and actual returns of assets and the effect of changes in actuarial assumptions, are recognised in the statement of comprehensive income in the year in which they arise. The Group's contributions to defined contribution plans are charged to the income statement as incurred. The costs of other post-employment liabilities are calculated in a similar way to defined benefit pension schemes and spread over the period during which benefit is expected to be derived from the employees' services, in accordance with the advice of qualified actuaries.

### **Employee share plans**

Incentives in the form of shares are provided to employees under share option and share award schemes.

The fair values of these options and awards are calculated at their grant dates using a Black-Scholes option pricing model and charged to the income statement over the relevant vesting periods.

The Group provides finance to ESOP Trusts to purchase company shares on the open market to meet the obligation to provide shares when employees exercise their options or awards. Costs of running the ESOP Trusts are charged to the income statement. Shares held by the ESOP Trusts are deducted from other reserves. A transfer is made between other reserves and retained earnings over the vesting periods of the related share options or awards to reflect the ultimate proceeds receivable from employees on exercise.

#### Property, plant and equipment

Property, plant and equipment (PP&E) is stated at the cost of purchase or construction less provisions for depreciation and impairment. Financing costs are capitalised within the cost of qualifying assets in construction.

Depreciation is calculated to write off the cost less residual value of PP&E, excluding freehold land, using the straight-line basis over the expected useful life. Residual values and lives are reviewed, and where appropriate adjusted, annually. The normal expected useful lives of the major categories of PP&E are:

Freehold buildings	20 to 50 years
Leasehold land and buildings	Lease term or 20 to 50 years
Plant and machinery	10 to 20 years
Fixtures and equipment	3 to 10 years

On disposal of PP&E, the cost and related accumulated depreciation and impairments are removed from the financial statements and the net amount, less any proceeds, is taken to the income statement.

### Leases

Leasing agreements which transfer to the Group substantially all the benefits and risks of ownership of an asset are treated as finance leases, as if the asset had been purchased outright. The assets are included in PP&E or computer software and the capital elements of the leasing commitments are shown as obligations under finance leases. Assets held under finance leases are depreciated on a basis consistent with similar owned assets or the lease term if shorter. The interest element of the lease rental is included in the income statement. All other leases are operating leases and the rental costs are charged to the income statement on a straight-line basis over the lease term.

#### Goodwill

Goodwill is stated at cost less impairments. Goodwill is deemed to have an indefinite useful life and is tested for impairment annually.

Where the fair value of the interest acquired in an entity's assets, liabilities and contingent liabilities exceeds the consideration paid, this excess is recognised immediately as a gain in the income statement.

### Other intangible assets

Intangible assets are stated at cost less provisions for amortisation and impairments.

Licences, patents, know-how and marketing rights separately acquired or acquired as part of a business combination are amortised over their estimated useful lives, generally not exceeding 20 years, using the straight-line basis, from the time they are available for use. The estimated useful lives for determining the amortisation charge take into account patent lives, where applicable, as well as the value obtained from periods of nonexclusivity. Asset lives are reviewed, and where appropriate adjusted, annually. Contingent milestone payments are recognised at the point that the contingent event becomes certain. Any development costs incurred by the Group and associated with acquired licences, patents, know-how or marketing rights are written off to the income statement when incurred, unless the criteria for recognition of an internally generated intangible asset are met, usually when a regulatory filing has been made in a major market and approval is considered highly probable.

Acquired brands are valued independently as part of the fair value of businesses acquired from third parties where the brand has a value which is substantial and long-term and where the brands either are contractual or legal in nature or can be sold separately from the rest of the businesses acquired. Brands are amortised over their estimated useful lives of up to 20 years, except where it is considered that the useful economic life is indefinite.

The costs of acquiring and developing computer software for internal use and internet sites for external use are capitalised as intangible fixed assets where the software or site supports a significant business system and the expenditure leads to the creation of a durable asset. ERP systems software is amortised over seven years and other computer software over three to five years.

[E/O]

U08350.SUB, DocName: 20-F, Doc: 1, Page: 106

CRC: 15016 EDGAR 2

#### Notes to the financial statements

#### 2 Accounting principles and policies continued

#### Impairment of non-current assets

The carrying values of all non-current assets are reviewed for impairment when there is an indication that the assets might be impaired. Additionally, goodwill, intangible assets with indefinite useful lives and intangible assets which are not yet available for use are tested for impairment annually. Any provision for impairment is charged to the income statement in the year concerned.

Impairments of goodwill are not reversed. Impairment losses on other non-current assets are only reversed if there has been a change in estimates used to determine recoverable amounts and only to the extent that the revised recoverable amounts do not exceed the carrying values that would have existed, net of depreciation or amortisation, had no impairments been recognised.

#### Investments in associates and joint ventures

Investments in associates and joint ventures are carried in the consolidated balance sheet at the Group's share of their net assets at date of acquisition and of their post-acquisition retained profits or losses together with any goodwill arising on the acquisition.

#### Available-for-sale investments

Liquid investments and other investments are classified as available-for-sale investments and are initially recorded at fair value plus transaction costs and then remeasured at subsequent reporting dates to fair value. Unrealised gains and losses on available-for-sale investments are recognised directly in other comprehensive income. Impairments arising from the significant or prolonged decline in fair value of an equity investment reduce the carrying amount of the asset directly and are charged to the income statement.

On disposal or impairment of the investments, any gains and losses that have been deferred in other comprehensive income are reclassified to the income statement. Dividends on equity investments are recognised in the income statement when the Group's right to receive payment is established. Equity investments are recorded in non-current assets unless they are expected to be sold within one year.

Purchases and sales of equity investments are accounted for on the trade date and purchases and sales of other available-for-sale investments are accounted for on settlement date.

#### Inventories

Inventories are included in the financial statements at the lower of cost (including raw materials, direct labour, other direct costs and related production overheads) and net realisable value. Cost is generally determined on a first in, first out basis. Pre-launch inventory is held as an asset when there is a high probability of regulatory approval for the product. Before that point a provision is made against the carrying value to its recoverable amount; the provision is then reversed at the point when a high probability of regulatory approval is determined.

#### Trade receivables

Trade receivables are carried at original invoice amount less any provisions for doubtful debts. Provisions are made where there is evidence of a risk of non-payment, taking into account ageing, previous experience and general economic conditions. When a trade receivable is determined to be uncollectable it is written off, firstly against any provision available and then to the income statement.

Subsequent recoveries of amounts previously provided for are credited to the income statement. Long-term receivables are discounted where the effect is material.

#### **Trade payables**

Trade payables are held at amortised cost which equates to nominal value. Long-term payables are discounted where the effect is material.

#### Cash and cash equivalents

Cash and cash equivalents comprise cash in hand, current balances with banks and similar institutions and highly liquid investments with original maturities of three months or less. They are readily convertible into known amounts of cash and have an insignificant risk of changes in value.

#### Borrowings

All borrowings are initially recorded at the amount of proceeds received, net of transaction costs. Borrowings are subsequently carried at amortised cost, with the difference between the proceeds, net of transaction costs, and the amount due on redemption being recognised as a charge to the income statement over the period of the relevant borrowing.

#### Taxation

Current tax is provided at the amounts expected to be paid applying tax rates that have been enacted or substantively enacted by the balance sheet date.

Deferred tax is provided in full, using the liability method, on temporary differences arising between the tax bases of assets and liabilities and their carrying amounts in the financial statements. Deferred tax assets are recognised to the extent that it is probable that future taxable profits will be available against which the temporary differences can be utilised. Deferred tax is provided on temporary differences arising on investments in subsidiaries, associates and joint ventures, except where the timing of the reversal of the temporary difference can be controlled and it is probable that the temporary difference will not reverse in the foreseeable future. Deferred tax is provided using rates of tax that have been enacted or substantively enacted by the balance sheet date. Deferred tax liabilities and assets are not discounted.

GSK Annual Report 2009

[E/O]

U08350.SUB, DocName: 20-F, Doc: 1, Page: 107

#### 104

#### Notes to the financial statements

#### 2 Accounting principles and policies continued

#### Derivative financial instruments and hedging

Derivative financial instruments are used to manage exposure to market risks from treasury operations. The principal derivative instruments used by GlaxoSmithKline are foreign currency swaps, interest rate swaps and forward foreign exchange contracts. The Group does not hold or issue derivative financial instruments for trading or speculative purposes.

Derivative financial instruments are classified as held-for-trading and are carried in the balance sheet at fair value. Derivatives designated as hedging instruments are classified on inception as cash flow hedges, net investment hedges or fair value hedges.

Changes in the fair value of derivatives designated as cash flow hedges are recognised in other comprehensive income to the extent that the hedges are effective. Ineffective portions are recognised in profit or loss immediately. Amounts deferred in other comprehensive income are reclassified to the income statement when the hedged item affects profit or loss.

Net investment hedges are accounted for in a similar way to cash flow hedges.

Changes in the fair value of derivatives designated as fair value hedges are recorded in the income statement, together with the changes in the fair value of the hedged asset or liability.

Changes in the fair value of any derivative instruments that do not qualify for hedge accounting are recognised immediately in the income statement.

#### Discounting

Where the time effect of money is material, balances are discounted to current values using appropriate rates of interest. The unwinding of the discounts is recorded in finance income and finance costs.

#### **3** Key accounting judgements and estimates

In preparing the financial statements, management is required to make estimates and assumptions that affect the amounts of assets, liabilities, revenue and expenses reported in the financial statements. Actual amounts and results could differ from those estimates. The following are considered to be the key accounting judgements and estimates made.

#### Turnover

Revenue is recognised when title and risk of loss is passed to the customer and reliable estimates can be made of relevant deductions. Gross turnover is reduced by rebates, discounts, allowances and product returns given or expected to be given, which vary by product arrangements and buying groups. These arrangements with purchasing organisations are dependent upon the submission of claims some time after the initial recognition of the sale. Accruals are made at the time of sale for the estimated rebates, discounts or allowances payable or returns to be made, based on available market information and historical experience.

Because the amounts are estimated they may not fully reflect the final outcome, and the amounts are subject to change dependent upon, amongst other things, the types of buying group and product sales mix.

The level of accrual is reviewed and adjusted regularly in the light of contractual and legal obligations, historical trends, past experience and projected market conditions. Market conditions are evaluated using wholesaler and other third-party analyses, market research data and internally generated information. Future events could cause the assumptions on which the accruals are based to change, which could affect the future results of the Group.

#### Taxation

Current tax is provided at the amounts expected to be paid, and deferred tax is provided on temporary differences between the tax bases of assets and liabilities and their carrying amounts, at the rates that have been enacted or substantively enacted by the balance sheet date.

The Group has open tax issues with a number of revenue authorities. GSK continues to believe that it has made adequate provision for the liabilities likely to arise from open assessments. Where open issues exist the ultimate liability for such matters may vary from the amounts provided and is dependent upon the outcome of negotiations with the relevant tax authorities or, if necessary, litigation proceedings.

[E/O]

U08350.SUB, DocName: 20-F, Doc: 1, Page: 108

#### Notes to the financial statements

#### 3 Key accounting judgements and estimates continued

#### Legal and other disputes

GSK provides for anticipated settlement costs where an outflow of resources is considered probable and a reasonable estimate may be made of the likely outcome of the dispute and legal and other expenses arising from claims against the Group.

The company's Directors, having taken legal advice, have established provisions after taking into account the relevant facts and circumstances of each matter and in accordance with accounting requirements. Provisions for product liability claims on certain products have been made on an 'incurred but not reported' basis where sufficient history of claims made and settlements is available. No provisions have been made for other unasserted claims. In respect of a number of legal proceedings in which the Group is involved, it is not possible to make a reasonable estimate of the expected financial effect, if any, that will result from ultimate resolution of the proceedings. In these cases, the Group may disclose information with respect to the nature and facts of the cases but no provision is typically made. At 31st December 2009 provisions for legal and other disputes amounted to £2,020 million (2008 – £1,903 million).

The ultimate liability for legal claims may vary from the amounts provided and is dependent upon the outcome of litigation proceedings, investigations and possible settlement negotiations. The position could change over time and there can, therefore, be no assurance that any losses that result from the outcome of any legal proceedings will not exceed the amount of the provisions reported in the Group's financial statements.

#### Property, plant and equipment

The carrying values of property, plant and equipment are tested for impairment when there is an indication that the values of the assets might be impaired. Impairment is determined by reference to the higher of fair value less costs to sell and value in use, measured by assessing risk-adjusted future cash flows discounted using appropriate interest rates. These future cash flows are based on business forecasts and are therefore inherently judgemental. Future events could cause the assumptions used in these impairment tests, as set out in Note 17, 'Property, plant and equipment', to change with a consequent adverse effect on the future results of the Group.

#### Goodwill

Goodwill arising on business combinations is capitalised and allocated to an appropriate cash generating unit. It is deemed to have an indefinite life and so is not amortised. Annual impairment tests of the relevant cash generating units are performed. Impairment tests are based on established market multiples or riskadjusted future cash flows discounted using appropriate interest rates. These future cash flows are based on business forecasts and are therefore inherently judgemental. Future events could cause the assumptions used in these impairment tests, as set out in Note 18, 'Goodwill', to change with a consequent adverse effect on the future results of the Group.

#### Other intangible assets

Where intangible assets are acquired by GSK from third parties the costs of acquisition are capitalised. Licences to compounds in development are amortised from the point at which they are available for use, over their estimated useful lives, which may include periods of non-exclusivity. Estimated useful lives are reviewed annually and impairment tests are undertaken if events occur which call into question the carrying values of the assets. Brands acquired with businesses are capitalised independently where they are separable and have an expected life of more than one year. Brands are amortised on a straight-line basis over their estimated useful lives, not exceeding 20 years, except where the end of the useful economic life cannot be foreseen. Where brands are not amortised, they are subject to annual impairment tests.

Both initial valuations and valuations for subsequent impairment tests are based on established market multiples or risk-adjusted future cash flows discounted using appropriate interest rates. These future cash flows are based on business forecasts and are therefore inherently judgemental. Future events could cause the assumptions used in these impairment reviews to change with a consequent adverse effect on the future results of the Group.

#### Pensions and other post-employment benefits

The costs of providing pensions and other post-employment benefits are charged to the income statement in accordance with IAS 19 over the period during which benefit is derived from the employee's services. The costs are assessed on the basis of assumptions selected by management. These assumptions include future earnings and pension increases, discount rates, expected long term rates of return on assets and mortality rates, and are disclosed in Note 28, 'Pensions and other post-employment benefits'.

The expected long term rates of return on bonds are determined based on the portfolio mix of index-linked, government and corporate bonds. An equity risk premium is added to this for equities.

Discount rates are derived from AA rated corporate bond yields except in countries where there is no deep market in corporate bonds where government bond yields are used. Sensitivity analysis is provided in Note 28, 'Pensions and other post-employment benefits', but a 0.25% reduction in the discount rate would lead to an increase in the net pension deficit of approximately £440 million and an increase in the annual pension cost of approximately £7 million. The selection of different assumptions could affect the future results of the Group.

[E/O]

U08350.SUB, DocName: 20-F, Doc: 1, Page: 109



#### 106

#### Notes to the financial statements

## 4 New accounting requirements

The following new and amended accounting standards and IFRIC interpretations have been issued by the IASB and are likely to affect future Annual Reports, although none is expected to have a material impact on the results or financial position of the Group.

IFRS 3 (Revised) 'Business combinations' was issued in January 2008 and will apply to business combinations arising from 1st January 2010. Amongst other changes, the new Standard will require recognition of subsequent changes in the fair value of contingent consideration in the income statement rather than against goodwill, and transaction costs to be recognised immediately in the income statement. Fair value gains or losses on existing investments in an acquired company will be recognised in the income statement at the date of acquisition.

IAS 27 (Revised) 'Consolidated and separate financial statements' was issued in January 2008 and will be implemented at the same time as IFRS 3 (Revised). In respect of transactions with non-controlling interests in Group entities that do not result in a change of control, the revised Standard requires that the difference between the consideration paid or received and the recorded non-controlling interest is recognised in equity. In the case of divestment of a subsidiary, any retained interest will be remeasured to fair value and the difference between fair value and the difference between fair value and the previous carrying value will be recognised immediately in the income statement.

IFRS 3 (Revised) and IAS 27 (Revised) will both be applied prospectively to transactions occurring on or after 1st January 2010.

An amendment to IAS 39 'Financial instruments: Recognition and measurement – Eligible hedged items' was issued in July 2008 and will be implemented by GSK from 1st January 2010. The amendment clarifies two aspects of hedge accounting relating to hedging with options and the identification of inflation as a hedged risk.

An amendment to IAS 32 'Financial instruments: Presentation – Classification of rights issues' was issued in October 2009 and will be implemented by GSK from 1st January 2011. The amendment requires an issue to all existing shareholders of rights to acquire additional shares to be recognised in equity, regardless of the currency of the shares.

IFRIC 17 'Distributions of non-cash assets to owners' was published in November 2008 and will be implemented by GSK from 1st January 2010. The Interpretation specifies how an entity should account for distributions of non-cash assets to its owners.

The following new standards and interpretations have not yet been endorsed by the EU:

The IASB's annual improvements project was published in April 2009 and most of the changes are effective from 1st January 2010. The project makes minor amendments to a number of Standards in areas including operating segments, share-based payments, leases, intangible assets and financial instruments.

An amendment to IFRS 2 'Share-based payment – Group cashsettled share-based payment transactions' was issued in June 2009 and will be implemented by GSK from 1st January 2010. The amendment clarifies the scope of IFRS 2 and the accounting for group cash-settled share-based payment transactions in the financial statements of individual group entities.

IAS 24 (Revised) 'Related party disclosures' was issued in November 2009 and will be implemented by GSK from 1st January 2011. The revised Standard clarifies the definition of a related party and provides some exemptions for government related entities.

IFRS 9 'Financial instruments' was issued in November 2009 and will be implemented by GSK from 1st January 2013. The Standard is the first step in the project to replace IAS 39 and covers the classification and measurement of financial assets. The IASB intends to expand IFRS 9 to add new requirements for the classification and measurement of financial liabilities, derecognition of financial instruments, impairment and hedge accounting to become a complete replacement of IAS 39 by the end of 2010.

IFRIC 19 'Extinguishing financial liabilities with equity instruments' was issued in November 2009 and will be implemented by GSK from 1st January 2011. The Interpretation addresses the accounting by an entity that issues equity instruments in order to settle a financial liability in part or in full.

An amendment to IFRIC 14 'Pre-payments of a minimum funding requirement' was issued in November 2009 and will be implemented by GSK from 1st January 2011. The amendment permits a voluntary prepayment of a minimum funding requirement to be recognised as an asset.

#### 5 Exchange rates

The Group uses the average of exchange rates prevailing during the period to translate the results and cash flows of overseas subsidiaries, joint ventures and associated undertakings into Sterling and period end rates to translate the net assets of those undertakings. The currencies which most influence these translations and the relevant exchange rates were:

	2009	2008	2007
Average rates:			
£/UŠ\$	1.56	1.85	2.00
£/Euro	1.12	1.26	1.46
£/Yen	146	192	235
Period end rates:			
£/US\$	1.61	1.44	1.99
£/Euro	1.13	1.04	1.36
£/Yen	150	131	222

[E/O]

U08350.SUB, DocName: 20-F, Doc: 1, Page: 110

CRC: 56839 EDGAR 2

#### Notes to the financial statements

#### 6 Segment information

GSK has implemented IFRS 8 'Operating segments' with effect from 1st January 2009 and this has resulted in a change to the segmental information reported by GSK. Comparative information has been presented on a consistent basis.

GSK's operating segments are being reported based on the financial information provided to the Chief Executive Officer and the responsibilities of the Corporate Executive Team (CET). Individual members of the CET are responsible for geographic regions of the Pharmaceuticals business and for the Consumer Healthcare business as a whole, respectively, before major restructuring.

R&D investment is essential for the sustainability of the pharmaceutical businesses. However, for segment reporting, the USA, Europe, Emerging Markets and Asia Pacific/Japan regional pharmaceutical operating profits exclude allocations of globally funded R&D as well as central costs, principally corporate functions and unallocated manufacturing costs. GSK's management reporting process allocates all intra-Group profit on a product sale to the market in which that sale is recorded, and the profit analyses below have been presented on that basis.

The Other trading pharmaceuticals segment includes Canada, Puerto Rico, Stiefel, central vaccine tender sales and contract manufacturing sales. The Stiefel business is being integrated into GSK and with effect from 1st January 2010, results will be reported within the relevant geographical pharmaceuticals segments, in line with the way in which the business will be managed.

GSK acquired the HIV business of Pfizer with effect from 30th October 2009 in return for a 15% minority stake in the combined HIV businesses, now called ViiV Healthcare Limited. In line with the way the ViiV Healthcare business is to be managed, it will be reported as a separate segment from 1st January 2010. For 2009, the GSK HIV business is reported within the relevant Pharmaceuticals segments; incremental income and costs since the creation of ViiV Healthcare have been reported within Other trading pharmaceuticals.

The Pharmaceuticals R&D segment is the responsibility of the Chairman, Research & Development and is therefore being reported as a separate segment.

Unallocated pharmaceuticals costs include costs such as vaccines R&D and central manufacturing costs not attributed to other segments.

Corporate and other unallocated costs and disposal profits include corporate functions, costs for legal matters, fair value movements on financial instruments and investments and unallocated profits on asset disposals.

		2008	2007
Turnover by segment	2009	(restated)	(restated)
	£m	£m 8.894	£m
US pharmaceuticals	9,180	- ,	9,273
Europe pharmaceuticals	7,681	6,483	5,560
Emerging Markets pharmaceuticals	2,973	2,290	1,895
Asia Pacific/Japan pharmaceuticals	2,700	1,918	1,701
Other trading pharmaceuticals	1,180	796	734
Pharmaceuticals turnover	23,714	20,381	19,163
Consumer Healthcare turnover	4,654	3,971	3,553
	28,368	24,352	22,716
	2009	2008	2007
Pharmaceutical turnover by therapeutic area	£m	£m	£m
Respiratory	6,977	5,817	5,032
Anti-virals	4,150	3,206	3,027
Central nervous system	1,870	2,897	3,348
Cardiovascular and urogenital	2,298	1,847	1,554
Metabolic	1,181	1,191	1,508
Anti-bacterials	1,592	1,429	1,323
Oncology and emesis	629	496	477
Vaccines	3,706	2,539	1,993
Other	1,311	959	901
	23,714	20,381	19,163
	20,714	20,001	10,100
	2009	2008	2007
Consumer Healthcare turnover by category	£m	£m	£m
OTC medicines	2,319	1,935	1,788
Oral healthcare	1,484	1,240	1,049
Nutritional healthcare	851	796	716
	4,654	3,971	3,553
	4,004	0,071	0,000

GSK Annual Report 2009

U08350.SUB, DocName: 20-F, Doc: 1, Page: 111

CRC: 40881 EDGAR 2 Phone

#### 108

#### Notes to the financial statements

#### 6 Segment information continued

During 2009, the US pharmaceuticals business made sales to three wholesalers of approximately £2,760 million (2008 - £2,460 million; 2007 - £2,060 million), £2,710 million (2008 - £2,710 million; 2007 - £2,880 million) and £1,680 million (2008 - £1,980 million; 2007 - £2,360 million) respectively, after allocating final-customer discounts to the wholesalers.

	2009	2008 (restated)	2007 (restated)
Segment profit	£m	£m	£m
US pharmaceuticals	6,420	5,947	6,364
Europe pharmaceuticals	4,509	3,765	3,110
Emerging Markets pharmaceuticals	1,048	947	686
Asia Pacific/Japan pharmaceuticals	1,424	1,078	896
Other trading pharmaceuticals	490	476	358
Pharmaceuticals R&D	(3,082)	(2,875)	(2,707)
Other unallocated pharmaceuticals costs	(1,334)	(726)	(841)
Pharmaceuticals operating profit	9,475	8,612	7,866
Consumer Healthcare operating profit	952	881	805
Segment profit	10,427	9,493	8,671
Corporate and other unallocated costs and disposal profits	(1,170)	(1,234)	(740)
Operating profit before major restructuring	9,257	8,259	7,931
Major restructuring	(832)	(1,118)	(338)
Total operating profit	8,425	7,141	7,593
Finance income	<b>70</b>	313	262
Finance costs	(783)	(843)	(453)
Profit on disposal of interest in associate	<b>`115</b> ´	· _	,
Share of after tax profits of associates and joint ventures	64	48	50
Profit before taxation	7,891	6,659	7,452
Taxation	(2,222)	(1,947)	(2,142)
Profit after taxation for the year	5,669	4,712	5,310
	2009	2008 (restated)	2007 (restated)
Depreciation and amortisation by segment	2009 £m	(restated) £m	(restated) £m
US pharmaceuticals	112	110	46
Europe pharmaceuticals	37	36	31
Emerging Markets pharmaceuticals	39	22	18
Asia Pacific/Japan pharmaceuticals	21	10	11
Other trading pharmaceuticals	58	4	5
Pharmaceuticals R&D	363	318	334
Other unallocated pharmaceuticals	623	541	479
Pharmaceuticals depreciation and amortisation	1,253	1,041	924
Consumer Healthcare depreciation and amortisation	63	60	44
Segment depreciation and amortisation	1,316	1,101	968
Corporate and other unallocated depreciation and amortisation	78	77	54
Depreciation and amortisation before major restructuring	1,394	1,178	1,022
Major restructuring	168	53	
Total depreciation and amortisation	1,562	1,231	1,022
	-,	-,=	·,-=

[E/O]

U08350.SUB, DocName: 20-F, Doc: 1, Page: 112

CRC: 6045 EDGAR 2 Phone

#### Notes to the financial statements

#### 6 Segment information continued

	2009	2008	2007
PP&E and intangible asset impairment by segment	£m	£m	£m
US pharmaceuticals	1	1	1
Europe pharmaceuticals	7	2	-
Emerging Markets pharmaceuticals	-	-	-
Asia Pacific/Japan pharmaceuticals	1	2	-
Other trading pharmaceuticals	-	-	-
Pharmaceuticals R&D	118	107	49
Other unallocated pharmaceuticals	124	30	60
Pharmaceuticals impairment	251	142	110
Consumer Healthcare impairment	1	-	2
Segment impairment	252	142	112
Corporate and other unallocated impairment	23	52	_
Impairment before major restructuring	275	194	112
Major restructuring	57	197	106
Total impairment	332	391	218
	2009	2008	2007
PP&E and intangible asset impairment reversals by segment	£m	2008 £m	£m
US pharmaceuticals			
US pharmaceuticals Europe pharmaceuticals	£m		£m
US pharmaceuticals Europe pharmaceuticals Emerging Markets pharmaceuticals	£m		£m
US pharmaceuticals Europe pharmaceuticals Emerging Markets pharmaceuticals Asia Pacific/Japan pharmaceuticals	£m		£m
US pharmaceuticals Europe pharmaceuticals Emerging Markets pharmaceuticals Asia Pacific/Japan pharmaceuticals Other trading pharmaceuticals	<u>£m</u> (1) – – –	£m — — — — —	£m
US pharmaceuticals Europe pharmaceuticals Emerging Markets pharmaceuticals Asia Pacific/Japan pharmaceuticals Other trading pharmaceuticals Pharmaceuticals R&D	<u>£m</u> (1) - - - (1)		£m (1) - - - - -
US pharmaceuticals Europe pharmaceuticals Emerging Markets pharmaceuticals Asia Pacific/Japan pharmaceuticals Other trading pharmaceuticals	<u>£m</u> (1) – – –	£m - - - - (10) -	£m
US pharmaceuticals Europe pharmaceuticals Emerging Markets pharmaceuticals Asia Pacific/Japan pharmaceuticals Other trading pharmaceuticals Pharmaceuticals R&D Other unallocated pharmaceuticals Pharmaceuticals impairment reversals	<u>£m</u> (1) - - - (1)	£m — — — — —	£m (1) - - - - -
US pharmaceuticals Europe pharmaceuticals Emerging Markets pharmaceuticals Asia Pacific/Japan pharmaceuticals Other trading pharmaceuticals Pharmaceuticals R&D Other unallocated pharmaceuticals	£m (1) - - - (1) (9)	£m - - - - (10) -	£m (1) - - - - (66)
US pharmaceuticals Europe pharmaceuticals Emerging Markets pharmaceuticals Asia Pacific/Japan pharmaceuticals Other trading pharmaceuticals Pharmaceuticals R&D Other unallocated pharmaceuticals Pharmaceuticals impairment reversals	£m (1) - - (1) (9) (11)	£m - - - - (10) -	£m (1) - - - - (66)
US pharmaceuticals Europe pharmaceuticals Emerging Markets pharmaceuticals Asia Pacific/Japan pharmaceuticals Other trading pharmaceuticals Pharmaceuticals R&D Other unallocated pharmaceuticals Pharmaceuticals impairment reversals Consumer Healthcare impairment reversals	£m (1) - - - (1) (9)	£m    (10)  (10) 	£m (1) - - - (66) (67)
US pharmaceuticals Europe pharmaceuticals Emerging Markets pharmaceuticals Asia Pacific/Japan pharmaceuticals Other trading pharmaceuticals Pharmaceuticals R&D Other unallocated pharmaceuticals Pharmaceuticals impairment reversals Consumer Healthcare impairment reversals Segment impairment reversals	£m (1) - - (1) (9) (11) - (11) -	£m - - - (10) - (10) - (10) (10) (10)	£m (1) - - (66) (67) - (67) -
US pharmaceuticals Europe pharmaceuticals Emerging Markets pharmaceuticals Asia Pacific/Japan pharmaceuticals Other trading pharmaceuticals Pharmaceuticals R&D Other unallocated pharmaceuticals Pharmaceuticals impairment reversals Consumer Healthcare impairment reversals Segment impairment reversals Corporate and other unallocated impairment reversals	£m (1) - - (1) (9) (11)	£m    (10)  (10)  (10)	£m (1) - - - (66) (67)
US pharmaceuticals Europe pharmaceuticals Emerging Markets pharmaceuticals Asia Pacific/Japan pharmaceuticals Other trading pharmaceuticals Pharmaceuticals R&D Other unallocated pharmaceuticals Pharmaceuticals impairment reversals Consumer Healthcare impairment reversals Segment impairment reversals Corporate and other unallocated impairment reversals Impairment reversals before major restructuring	£m (1) - - (1) (9) (11) - (11) -	£m - - - (10) - (10) - (10) (10) (10)	£m (1) - - (66) (67) - (67) -

Geographical information The UK is regarded as being the Group's country of domicile.

		2008	2007
	2009	(restated)	(restated)
Turnover by location of customer	£m	£m	£m
UK	1,852	1,636	1,570
USA	10,201	9,746	10,168
Rest of World	16,315	12,970	10,978
External turnover	28,368	24,352	22,716
Non-current assets by location	2009 £m	2008 £m	
UK	5,266	4,368	
USA	7,956	6,264	
Rest of World	8,758	8,137	
	21,980	18,769	

Non-current assets by location excludes amounts relating to other investments, deferred tax assets, derivative financial instruments, pension assets, amounts recoverable under insurance contracts and certain other non-current receivables.

U08350.SUB, DocName: 20-F, Doc: 1, Page: 113

CRC: 50457 EDGAR 2

#### 110

#### Notes to the financial statements

#### 6 Segment information continued

	2008
Total assets by segment £m	(restated) £m
US pharmaceuticals 2,536	2,957
Europe pharmaceuticals 2,450	2,538
Emerging Markets pharmaceuticals 1,925	1,303
Asia Pacific/Japan pharmaceuticals 1,278	1,095
Other trading pharmaceuticals 3,804	108
Pharmaceuticals R&D 2,842	3,087
Other unallocated pharmaceuticals 12,956	13,399
Pharmaceuticals operating assets 27,791	24,487
Consumer Healthcare operating assets 3,799	3,859
Segment operating assets 31,590	28,346
Corporate and other unallocated assets 921	680
Total operating assets 32,511	29,026
Investments in associates and joint ventures 895	552
Liquid investments 268	391
Derivative financial instruments 197	963
Cash and cash equivalents 6,545	5,623
Current and deferred taxation 2,432	2,836
Assets held for sale 14	2
Total assets 42,862	39,393

The other unallocated pharmaceuticals segment includes assets for the centrally managed pharmaceutical and vaccine manufacturing operations, the depreciation on which, totalling  $\pounds$ 618 million (2008 –  $\pounds$ 536 million; 2007 –  $\pounds$ 475 million) is recovered through the standard cost of product charged to businesses.

#### 7 Major restructuring programme

In October 2007, GSK announced a significant new Operational Excellence programme to improve the effectiveness and productivity of its operations. A significant expansion of the Operational Excellence programme was approved by the Board and announced in February 2009. A further expansion was approved by the Board and announced in February 2010. Total costs for the implementation of the expanded programme are expected to increase from £3.6 billion to approximately £4.5 billion, to be incurred over the period from 2007 to 2012. Approximately 50% of these costs were incurred by 31st December 2009, and approximately 30% are expected to be incurred in 2010 with the balance mostly in 2011. In total, approximately 75% of these costs are expected to be cash expenditures and 25% are expected to be asset write-downs. Uncertainties exist over the exact amount and timing of cash outflows as a result of potential future exchange rate fluctuations and as many elements of the restructuring programme are subject to employee consultation procedures, making it difficult to predict with precision when these procedures will be completed. However, the majority of the remaining cash payments are expected to be made in 2010 and 2011. The programme is now estimated to deliver total annual pre-tax savings of up to £2.2 billion by 2012, with savings realised across the business. Of the total restructuring costs of £832 million incurred in 2009, £761 million was incurred under the Operational Excellence programme in the following areas:

- the closure of a number of manufacturing sites, including Dartford and Crawley in the UK and Cidra in Puerto Rico, giving rise to asset write-downs and staff reductions;
- the adoption of more customised sales approaches, leading to staff reductions in a number of sales forces, principally in France;
- cost saving projects in R&D, focused primarily on the simplification and streamlining of support infrastructure, including some site rationalisations, and
- projects to simplify or eliminate processes, leading to staff reductions in administrative and support functions.

In addition, costs of £71 million were incurred during the year under the restructuring programme related to the integration of the Stiefel Laboratories, Inc. business in the USA, following its acquisition in July 2009.

#### Notes to the financial statements

**7 Major restructuring programme continued** The analysis of the costs incurred under these programmes in 2009, 2008 and 2007 is as follows:

2009	Asset impairment £m	Staff reductions £m	Other costs £m	Total £m
Cost of sales Selling, general and administration Research and development	(41) (1) (15)	(112) (337) (68)	(132) (54) (72)	(285) (392) (155)
Effect on operating profit Net finance expense	(57)	(517)	(258)	(832) (3)
Effect on profit before taxation Effect on taxation				(835) 221
Effect on earnings				(614)
2008	Asset impairment £m	Staff reductions £m	Other costs £m	Total £m
Cost of sales Selling, general and administration Research and development	(181) (2) (14)	(370) (177) (143)	(88) (125) (18)	(639) (304) (175)
Effect on operating profit Net finance expense	(197)	(690)	(231)	(1,118) (5)
Effect on profit before taxation Effect on taxation				(1,123) 284
Effect on earnings				(839)
2007	Asset impairment £m	Staff reductions £m	Other costs £m	Total £m
Cost of sales Selling, general and administration Research and development	(77) (1) (28)	(34) (136) (62)		(111) (137) (90)
Effect on profit before taxation Effect on taxation	(106)	(232)	_	(338) 77
Effect on earnings				(261)

Phone

EDGAR 2

Asset impairments of £57 million (2008 - £197 million, 2007 - £106 million) and other net costs totalling £124 million (2008 -£137 million, 2007 - £nil) are non-cash items. All other charges have been or will be settled in cash.

These restructuring costs are reported in the major restructuring column of the Income statement on page 94. Other costs related to minor restructuring activity initiated prior to October 2007 amounting to £4 million (2008 - £20 million) are reported within 'Results before major restructuring'.

The costs of the major restructuring programmes have arisen as follows:	2009 £m	2008 £m	2007 £m
Increase in provision for major restructuring programmes (see Note 29)	(487)	(740)	(220)
Amount of provision reversed unused (see Note 29)	15	7	_
Impairments to property, plant and equipment (see Note 17)	(57)	(197)	(106)
Foreign exchange gain/(loss) recognised on liquidation of subsidiary	44	(84)	_
Other non-cash charges	(168)	(53)	-
Other cash costs	(179)	(51)	(12)
Net finance expense	(3)	(5)	
Effect on profit before taxation	(835)	(1,123)	(338)

Other non-cash charges are principally accelerated depreciation arising where asset lives have been shortened as a result of the major restructuring programmes. Other cash costs include the termination of leases and site closure costs and consultancy and project management fees.

U08350.SUB, DocName: 20-F, Doc: 1, Page: 115

Phor

#### 112

Notes to the financial statements

#### 8 Other operating income

	2009 £m	2008 £m	2007 £m
Royalty income	296	307	216
Milestone income	90	11	7
Impairment of equity investments	(135)	(63)	(19)
Disposal of equity investments	40	33	32
Disposal of other assets and legal settlements	539	260	181
Gain recognised on creation of ViiV Healthcare	296	-	-
Fair value adjustments on derivative financial instruments	(5)	(10)	41
Other income	14	3	17
	1,135	541	475

Royalty and milestone income is principally a core of recurring income from the out-licensing of intellectual property. Fair value adjustments on derivative financial instruments include movements on the now expired Quest collar and Theravance put and call options.

9 Operating profit

The following items have been included in operating profit:	2009 £m	2008 £m	2007 £m
Employee costs (Note 10)	7,167	6,524	5,733
Advertising	923	805	744
Distribution costs	363	310	270
Depreciation of property, plant and equipment	1,130	920	796
Impairment of property, plant and equipment, net of reversals	149	256	97
Amortisation of intangible assets	432	311	226
Impairment of intangible assets, net of reversals	172	115	54
Net foreign exchange losses/(gains)	163	(145)	(1)
Inventories:			
Cost of inventories included in cost of sales	6,743	5,734	4,784
Write-down of inventories	276	298	265
Reversal of prior year write-down of inventories	(116)	(118)	(103)
Operating lease rentals:			
Minimum lease payments	160	143	121
Contingent rents	13	15	13
Sub-lease payments	6	1	2
Fees payable to the company's auditor and its associates in relation to the Group			
(see below)	24.1	19.2	16.3

The reversals of prior year write-downs of inventories principally arise from the reassessment of usage or demand expectations prior to inventory expiration.

Fees payable to the company's auditor and its associates	2009 £m	2008 £m	2007 £m
Audit of parent company and consolidated financial statements	2.0	1.6	1.8
Audit of accounts of the Group's UK and overseas subsidiaries, pursuant to legislation	10.2	9.3	7.9
Other assurance services, pursuant to legislation, including attestation under s.404 of			
Sarbanes-Oxley Act 2002	3.0	2.9	2.9
Audit and assurance services	15.2	13.8	12.6
Other tax services	7.3	2.5	2.5
All other services, including regulatory, compliance and treasury related services	1.6	2.9	1.2
	24.1	19.2	16.3

At 31st December 2009, the amount due to PricewaterhouseCoopers LLP and its associates for fees yet to be invoiced was £4.9 million, comprising statutory audit £4.4 million, taxation services £0.2 million and other services £0.3 million.

In 2009, fees payable to PricewaterhouseCoopers LLP and its associates for audit and assurance services remained flat in CER terms.

In addition to the above, fees paid in respect of the GSK pension schemes were:	2009 £m	2008 £m	2007 £m
Audit	0.4	0.4	0.2
Other services	-	_	0.1

#### Notes to the financial statements

U08350.SUB, DocName: 20-F, Doc: 1, Page: 116

#### **10 Employee costs**

	2009 £m	2008 £m	2007 £m
Wages and salaries	5,387	4,640	4,444
Social security costs	661	653	527
Pension and other post-employment costs, including augmentations (Note 28)	491	505	313
Cost of share-based incentive plans	179	241	237
Severance and other costs from integration and restructuring activities	449	485	212
	7 167	6 524	5 733

Phor

In 2009, wages and salaries increased by 4% in CER terms.

The Group provides benefits to employees, commensurate with local practice in individual countries, including, in some markets, healthcare insurance, subsidised car schemes and personal life assurance.

The average number of persons employed by the Group (including Directors) during the year:	2009 Number	2008 Number	2007 Number
Manufacturing	31,467	33,372	33,975
Selling, general and administration	53,183	52,115	53,707
Research and development	14,204	15,646	15,719
	98,854	101,133	103,401

The average number of Group employees excludes temporary and contract staff. The numbers of Group employees at the end of each financial year are given in the financial record on page 188. The average number of persons employed by GlaxoSmithKline plc in 2009 was nil (2008 – nil).

The compensation of the Directors and Senior Management (members of the CET) in aggregate, was as follows:

	2009	2008	2007
	£m	£m	£m
Wages and salaries	23	17	16
Social security costs	1	1	1
Pension and other post-employment costs	3	3	3
Cost of share-based incentive plans	4	12	15
	31	33	35

#### **11 Finance income**

	2009 £m	2008 £m	2007 £m
Interest income arising from:			
cash and cash equivalents	46	107	98
available-for-sale investments	15	31	49
derivatives at fair value through profit or loss	(5)	159	79
loans and receivables	11	22	27
Realised gains on liquid investments	_	2	1
Fair value adjustments on derivatives at fair value through profit or loss	(3)	4	_
Net investment hedge ineffectiveness	4	(13)	7
Unwinding of discounts on assets	2	Ì 1	1
	70	313	262

All derivatives at fair value through profit or loss other than designated and effective hedging instruments (see Note 41, 'Financial instruments and related disclosures') are classified as held-for-trading financial instruments under IAS 39. Interest income arising from derivatives at fair value through profit or loss relates to swap interest income.

GSK Annual Report 2009

BOWNE INTEGRATED TYPESETTING SYSTEM Site: BOWNE OF LONDON Name: GLAXOSMITHKLINE [E/O] CRC: 40

CRC: 40088 EDGAR 2



U08350.SUB, DocName: 20-F, Doc: 1, Page: 117

CRC: 4709 EDGAR 2 Phone

114

#### Notes to the financial statements

#### **12 Finance costs**

	2009 £m	2008 £m	2007 £m
Interest expense arising on:			
financial liabilities at amortised cost	(790)	(664)	(313)
derivatives at fair value through profit or loss	20	(165)	(121)
Fair value hedges:			
fair value adjustments on derivatives designated as hedging instruments	(37)	92	10
fair value adjustments on hedged items	38	(90)	(8)
Fair value adjustments on other derivatives at fair value through profit or loss	(2)	· -	6
Reclassification of cash flow hedge from other comprehensive income	(1)	_	_
Unwinding of discounts on provisions	(11)	(16)	(27)
	(783)	(843)	(453)

All derivatives at fair value through profit or loss except designated and effective hedging instruments are classified as held-for-trading financial instruments under IAS 39.

#### **13** Associates and joint ventures

	2009	2008	2007
	£m	£m	£m
Associates:			
Share of after tax profits of Quest Diagnostics Inc.	73	47	48
Share of after tax profits of Aspen Pharmacare Holdings Limited	2	_	_
Share of after tax losses of other associates	(3)	(3)	(3)
	72	44	45
Share of after tax (losses)/profits of joint ventures	(8)	4	5
`````````````````````````````````	64	48	50
Share of turnover of joint ventures	13	13	13
Sales to joint ventures and associates	26	9	9
Total turnover: Quest Diagnostics Inc.	<u>£m</u> 4,779	£m 3,919	£m 3,352
Aspen Pharmacare Holdings Limited	67	-	_
Others	7	3	
	4,853	3,922	3,352
Total profit:			
Quest Diagnostics Inc.	467	314	170
Aspen Pharmacare Holdings Limited	12	_	_
Others	(14)	(7)	(3)
	465	307	167

The results of Aspen Pharmacare Holdings Limited included in the summarised income statement information above represent the estimated earnings of the Aspen group in the period since becoming an associated undertaking and are based on analysts forecasts.

#### Notes to the financial statements

#### **14 Taxation**

	2009	2008	2007
Taxation charge based on profits for the year	£m	£m	£m
UK corporation tax at the UK statutory rate	600	2,213	791
Less double taxation relief	(183)	(1,924)	(339)
	417	289	452
Overseas taxation	1,997	1,589	1,962
Current taxation	2,414	1,878	2,414
Deferred taxation	(192)	69	(272)
	2,222	1,947	2,142

Additional UK corporation tax and double taxation relief in 2008 arose from dividends received from overseas subsidiaries.

Reconciliation of the taxation rate on Group profits	2009 %	2008 %	2007 %
UK statutory rate of taxation	28.0	28.5	30.0
Differences in overseas taxation rates	3.5	1.9	4.3
Benefit of special tax status	(1.8)	(2.4)	(3.6)
R&D credits	(1.9)	(1.3)	(1.5)
Intercompany stock profit	0.5	2.1	(0.8)
Impact of share based payments	0.1	0.7	0.6
Tax on profit of associates	(0.2)	(0.4)	(0.3)
Other differences	(0.3)	1.2	(0.3)
Prior year items	0.1	(1.6)	0.1
Restructuring	0.2	0.5	0.2
Tax rate	28.2	29.2	28.7
Tax on items charged to equity and statement of comprehensive income	2009 £m	2008 £m	2007 £m
Current taxation			
Share based payments	1	4	21
Foreign exchange movements	19	15	21
	20	19	42
Deferred taxation			
Share based payments	13	(5)	(17)
Defined benefit plans	183	441	(195)
Fair value movement on cash flow hedges	2	(3)	<b>2</b>
Fair value movements on available-for-sale investments	(11)	8	19
	187	441	(191)
	207	460	(149)

All of the above items have been charged to the statement of comprehensive income except for tax on share based payments.

The Group operates in countries where the tax rate differs from the UK tax rate. The impact of these overseas taxes on the overall rate of tax is shown above. Profits arising from certain operations in Singapore are accorded special status and are taxed at reduced rates compared with the normal rates of tax in this territory. The effect of this reduction in the taxation charge increased earnings per share by 2.8p in 2009, 2.8p in 2008 and 4.9p in 2007. The Group is required under IFRS to create a deferred tax asset in respect of unrealised intercompany profit arising on inventory held by the Group at the year-end by applying the tax rate of the country in which the inventory is held (rather than the tax rate of the country where the profit was originally made and the tax paid, which is the practice under UK and US GAAP). As a result of this difference in accounting treatment the Group tax rate on current period intercompany profit under IFRS increased by 0.5% in 2009 (2008 – 2.1% increase; 2007 – 0.8% decrease) arising from changes in the location of work-in-progress and finished goods.

The integrated nature of the Group's worldwide operations, involving significant investment in research and strategic manufacture at a limited number of locations, with consequential cross-border supply routes into numerous end-markets, gives rise to complexity and delay in negotiations with revenue authorities as to the profits on which individual Group companies are liable to tax. Resolution of such issues is a continuing fact of life for GSK.

GSK Annual Report 2009

BOWNE INTEGRATED TYPESETTING SYSTEM Site: BOWNE OF LONDON Name: GLAXOSMITHKLINE [E/O]

U08350.SUB, DocName: 20-F, Doc: 1, Page: 118

CRC: 22617 EDGAR 2



[E/O]

U08350.SUB, DocName: 20-F, Doc: 1, Page: 119

#### 116

#### Notes to the financial statements

#### 14 Taxation continued

Following its audit of the period 2001 to 2003, the IRS issued Statutory Notices of Deficiency to GSK asserting income and withholding tax deficiencies, and associated penalties, arising from the IRS's reclassification of an intercompany financing arrangement in those years from debt to equity, and its consequent recharacterisation of the amounts paid as dividends subject to withholding tax under the US – UK treaty. All amounts due under the financing arrangement were paid on a timely basis, with the final payment made in April 2008. GSK disagreed with the IRS's position and, in August 2008, initiated actions in the United States Tax Court to contest the Statutory Notices of Deficiency. On 19th November 2009, GSK and the IRS filed a Stipulation with the Tax Court in which the IRS conceded all asserted tax deficiencies and penalties arising from its reclassification of the above intercompany financing arrangement from debt to equity, resulting in no additional tax cost to GSK. The IRS claim had previously been estimated at \$864m for 2001-2003. GSK and the IRS are now in the process of finalising the tax computations for the 2001 to 2003 tax years. It is anticipated that resolution of the issue in the years 2004 to 2008 will be reflected in a closing agreement. Resolution of the issue had no impact on the Group's results.

In Canada, GSK is continuing to contest a court decision in respect of transfer pricing in the early 1990s. The date of the appeal hearing has been set for March 2010. GSK continues to believe that it has made adequate provision for the liabilities likely to arise from periods which are open and not yet agreed by tax authorities. The ultimate liability for such matters may vary from the amounts provided and is dependent upon the outcome of litigation where appropriate or by agreement with the relevant tax authorities.

No provision has been made for taxation which would arise on the distribution of profits retained by overseas subsidiaries, on the grounds that the Group is able to control the timing of the reversal of these temporary differences and it is probable that they will not reverse in the foreseeable future. The aggregate amount of these unremitted profits at the balance sheet date was approximately  $\pounds 29$  billion (2008 –  $\pounds 28$  billion). The introduction of the UK dividend exemption on 1st July 2009, now enables the reasonable quantification of the incremental liability from repatriation of profits to the UK. The deferred tax on unremitted earnings at 31st December 2009 is estimated to be approximately  $\pounds 500$  million, which relates to taxes payable on repatriation and dividend withholding taxes levied by overseas tax jurisdictions.

Movement on current tax account	Payable £m	Recoverable £m	Net £m
At 1st January 2009	(780)	76	(704)
Exchange adjustments	12	1	13
Charge for the year	(2,056)	(358)	(2,414)
Cash paid	1,393	311	1,704
Other movements	(20)	28	8
At 31st December 2009	(1,451)	58	(1,393)

#### Movement in deferred tax assets and liabilities

Deferred taxation assets/(liabilities)	Accelerated capital allowances £m	Intangibles £m	Intra- group profit £m	Pensions & other post retirement benefits £m	Tax losses £m	Legal & other disputes £m	Manu- facturing restruct- uring £m	Stock valuation adjustments £m	Share option and award schemes £m	Other net temporary differences £m	Offset within countries £m	Total £m
Deferred tax assets at 1st January 2009 Deferred tax liabilities at	23	152	1,234	1,062	196	249	162	15	102	830	(1,265)	2,760
1st January 2009	(726)	(970)			(23)			(247)		(13)	1,265	(714)
At 1st January 2009 Exchange adjustments Credit/(charge) to income	(703) 15	(818) 36	1,234 (45)	1,062 (87)	173 (13)	249 (28)	162 (7)	(232) 22	102 _	817 (59)		2,046 (166)
statement	89	74	(6)	(113)	(52)	82	(11)	52	11	66	_	192
Credit/(charge) to equity Credit/(charge) to statement of	-	-	-	-	_	-	_	-	13	-	-	13
comprehensive income	-	-	-	183	-	-	-	-	-	(9)	-	174
Acquisitions	(5)	<u>    (591</u> )		(2)	75		13	(10)		(10)		(530)
At 31st December 2009	(604)	(1,299)	1,183	1,043	183	303	157	(168)	126	805		1,729
Deferred tax assets at 31st December 2009 Deferred tax liabilities at	24	177	1,183	1,043	211	303	157	30	126	822	(1,702)	2,374
31st December 2009	(628)	(1,476)		_	(28)			(198)		(17)	1,702	(645)
	(604)	(1,299)	1,183	1,043	183	303	157	(168)	126	805		1,729

#### Notes to the financial statements

#### 14 Taxation continued

The deferred tax charge to income relating to changes in tax rates is £9 million. All other deferred tax movements arise from the origination and reversal of temporary differences. Other net temporary differences include accrued expenses and other provisions.

At 31st December 2009, the Group had recognised a deferred tax asset of £183 million (2008 - £173 million) in respect of income tax losses of approximately £617 million (2008 - £566 million). Of these losses, £76 million (2008 - £142 million) are due to expire between 2010-2019, £445 million (2008 - £357 million) are due to expire between 2020 - 2029 and £96 million (2008 - £67 million) are available indefinitely. At 31st December 2009, the Group had not recognised any deferred tax asset in respect of income tax losses of approximately £4,397 million (2008 - £4,526 million), of which £34 million (2008 - £37 million) are due to expire between 2020 - 2029 and £4,204 million) are due to expire between 2010-2019, £159 million (2008 - £66 million) are due to expire between 2020 - 2029 and £4,204 million (2008 - £4,423 million) which are available indefinitely. The Group had capital losses at 31st December 2009 of approximately £4.3 billion in respect of which no deferred tax asset has been recognised. Deferred tax assets are recognised where it is probable that future taxable profit will be available to utilise losses.

#### Factors affecting the tax charge in future years

As a global organisation there are many factors which could affect the future effective tax rate of the Group. The mix of profits across different territories, transfer pricing and other disputes with tax authorities and the location of research and development activity can all have a significant impact on the Group's effective tax rate.

Changes to tax legislation in territories where GSK has business operations could also impact the Group's effective tax rate. The UK tax authorities have proposed some significant changes to the UK taxation system. In December 2009 the UK Government announced that it intends to introduce a Patent Box regime applying a reduced rate of corporation tax to income from patents. The changes are expected to have effect from April 2013, following a period of consultation. The UK Government also continues to consult with business on proposed changes to the Controlled Foreign Company regime. These changes are expected to be enacted in 2011.

#### 15 Earnings per share

	2009	2008	2007
Basic earnings per share	pence 109.1	pence 88.6	pence 94.4
Adjustment for major restructuring	12.1	16.1	4.7
Basic earnings per share before major restructuring	121.2	104.7	99.1
Diluted earnings per share	108.2	88.1	93.7
Adjustment for major restructuring	12.1	16.0	4.6
Diluted earnings per share before major restructuring	120.3	104.1	98.3

Basic and adjusted earnings per share have been calculated by dividing the profit attributable to shareholders by the weighted average number of shares in issue during the period after deducting shares held by the ESOP Trusts and Treasury shares.

Adjusted earnings per share is calculated using results before major restructuring earnings. The calculation of results before major restructuring is described in Note 1 'Presentation of the financial statements'.

Diluted earnings per share have been calculated after adjusting the weighted average number of shares used in the basic calculation to assume the conversion of all potentially dilutive shares. A potentially dilutive share forms part of the employee share schemes where its exercise price is below the average market price of GSK shares during the period and any performance conditions attaching to the scheme have been met at the balance sheet date.

The numbers of shares used in calculating basic and diluted earnings per share are reconciled below.

Weighted average number of shares in issue	2009 millions	2008 millions	2007 millions
Basic	5,069	5,195	5,524
Dilution for share options	39	31	43
Diluted	5,108	5,226	5,567

Shares held by the ESOP Trusts are excluded. The trustees have waived their rights to dividends on the shares held by the ESOP Trusts.

 $\underbrace{ \begin{array}{cccc} 020-7551-5000 & \text{Operator: BOL00010T} & \text{Date: $1$-MAR-2010 11:44:50.90} \\ \textbf{BOT U08350} & \textbf{120.00.00.00} & \textbf{0/6} \\ \end{array} } } \\$ 

[E/O]

U08350.SUB, DocName: 20-F, Doc: 1, Page: 120

CRC: 34973 EDGAR 2

CRC: 21299 EDGAR 2 Phone

118

#### Notes to the financial statements

#### **16 Dividends**

2009	First interim	Second interim	Third interim	Fourth interim	Total
Total dividend (£m)	701	713	763	913	3,090
Dividend per share (pence)	14	14	15	18	61
Paid/payable	9th July 2009	8th October 2009	7th January 2010	8th April 2010	
2008					
Total dividend (£m)	683	679	730	859	2,951
Dividend per share (pence)	13	13	14	17	57
Paid	10th July 2008	9th October 2008	8th January 2009	9th April 2009	
2007					
Total dividend (£m)	670	667	708	859	2,904
Dividend per share (pence)	12	12	13	16	53
Paid	12th July 2007	11th October 2007	10th January 2008	10th April 2008	

Under IFRS interim dividends are only recognised in the financial statements when paid and not when declared. GSK normally pays a dividend two quarters after the quarter to which it relates and one quarter after it is declared. The 2009 financial statements recognise those dividends paid in 2009, namely the third and fourth interim dividends for 2008 and the first and second interim dividends for 2009.

The amounts recognised in each year are as follows:

	2009	2008	2007
	£m	£m	£m
Dividends to shareholders	3,003	2,929	2,793

#### 17 Property, plant and equipment

Cost at 1st January 2008 Exchange adjustments Additions	Land and buildings £m 4,634 1,046 124	Plant, equipment and vehicles £m 8,497 1,471 425	Assets in construction £m 1,956 442 895	Total £m 15,087 2,959 1,444
Additions through business	10	7		00
combinations Disposals and write-offs Reclassifications Transfer to assets held for sale	13 (128) 292 (2)	/ (356) 643 (1)	_ (27) (944) _	20 (511) (9) (3)
Cost at 31st December 2008 Exchange adjustments Additions	5,979 (343) 188	10,686 (493) 432	2,322 (154) 803	18,987 (990) 1,423
Additions through business combinations	67	76	8	1,425
Capitalised borrowing costs Disposals and write-offs Reclassifications Transfer to assets held for sale	(184) 309	_ (614) 430 (2)	1 (5) (735)	1 (803) 4 (16)
Cost at 31st December 2009	(14) 6,002	(2) 10,515	2,240	(16) 18,757

[E/O]

U08350.SUB, DocName: 20-F, Doc: 1, Page: 122

CRC: 45762 EDGAR 2 Phone

#### Notes to the financial statements

#### 17 Property, plant and equipment continued

	Land and buildings £m	Plant, equipment and vehicles £m	Assets in construction £m	Total £m
Depreciation at 1st January 2008	(1,534)	(5,290)	_	(6,824)
Exchange adjustments	(385)	(914)	-	(1,299)
Provision for the year	(228)	(692)	-	(920)
Disposals and write-offs	85	265	-	350
Transfer to assets held for sale	_	1		1
Depreciation at 31st December 2008	(2,062)	(6,630)	_	(8,692)
Exchange adjustments	128	312	_	440
Provision for the year	(283)	(847)	_	(1,130)
Disposals and write-offs	129	478	-	607
Transfer to assets held for sale	1	1	-	2
Depreciation at 31st December 2009	(2,087)	(6,686)		(8,773)
Impairment at 1st January 2008	(122)	(239)	(81)	(442)
Exchange adjustments	(22)	(27)	(14)	(63)
Disposals and write-offs	50	67	27	144
Impairment losses	(70)	(176)	(20)	(266)
Reclassifications	-	(44)	44	-
Reversal of impairments	3	7		10
Impairment at 31st December 2008	(161)	(412)	(44)	(617)
Exchange adjustments	6	10	4	20
Disposals and write-offs	28	104	4	136
Impairment losses	(27)	(108)	(25)	(160)
Reversal of impairments	1	10		11
Impairment at 31st December 2009	(153)	(396)	(61)	(610)
Total depreciation and impairment at 31st December 2008	(2,223)	(7,042)	(44)	(9,309)
Total depreciation and impairment at 31st December 2009	(2,240)	(7,082)	(61)	(9,383)
Net book value at 1st January 2008	2,978	2,968	1,875	7,821
Net book value at 31st December 2008	3,756	3,644	2,278	9,678
Net book value at 31st December 2009	3,762	3,433	2,179	9,374

The net book value at 31st December 2009 of the Group's land and buildings comprises freehold properties £3,462 million (2008 – £3,510 million), properties with leases of 50 years or more £239 million (2008 – £185 million) and properties with leases of less than 50 years £61 million (2008 – £61 million).

Included in land and buildings at 31st December 2009 are leased assets with a cost of  $\pounds$ 561 million (2008 –  $\pounds$ 519 million), accumulated depreciation of  $\pounds$ 261 million (2008 –  $\pounds$ 263 million), impairment of  $\pounds$ nil (2008 –  $\pounds$ 8 million) and a net book value of  $\pounds$ 300 million (2008 –  $\pounds$ 248 million). Included in plant, equipment and vehicles at 31st December 2009 are leased assets with a cost of  $\pounds$ 126 million (2008 –  $\pounds$ 77 million), accumulated depreciation of  $\pounds$ 44 million (2008 –  $\pounds$ 36 million), and a net book value of  $\pounds$ 82 million (2008 –  $\pounds$ 77 million), accumulated depreciation of  $\pounds$ 44 million (2008 –  $\pounds$ 36 million), and a net book value of  $\pounds$ 82 million (2008 –  $\pounds$ 41 million). Some lease agreements include renewal or purchase options or escalation clauses.

The impairment losses principally arise from decisions to rationalise facilities and are calculated based on either fair value less costs to sell or value in use. The value in use calculations determine the net present value of the projected risk-adjusted, post-tax cash flows of the relevant asset or cash generating unit, applying a discount rate of the Group post-tax weighted average cost of capital (WACC) of 8%, adjusted where appropriate for country specific risks. Where an impairment is indicated and a pre-tax cash flow calculation is expected to give a materially different result, the test would be reperformed using pre-tax cash flows and a pre-tax discount rate. The Group WACC is equivalent to a pre-tax discount rate of approximately 11%. The impairment losses have been charged to cost of sales (£95 million), R&D (£47 million) and SG&A (£18 million), and include £57 million (2008 – £197 million) arising from the major restructuring programmes.

Reversals of impairment arise from subsequent reviews of the impaired assets where the conditions which gave rise to the original impairments are deemed no longer to apply. All of the reversals have been credited to cost of sales.

U08350.SUB, DocName: 20-F, Doc: 1, Page: 123

Phone

#### 120

#### Notes to the financial statements

#### 18 Goodwill

	2009 £m	2008 £m
Cost at 1st January	2,101	1,370
Exchange adjustments	(116)	437
Additions through business combinations	1,376	294
Cost at 31st December	3,361	2,101
Net book value at 1st January	2,101	1,370
Net book value at 31st December	3,361	2,101

The additions in the year, translated at acquisition exchange rates, arise on acquisition of the following businesses:

	£m
Stiefel Laboratories Inc.	885
Pfizer HIV business	255
UCB S.A.	87
NovaMin Technology Inc.	53
AZ Tika	50
Laboratoire Pharmaceutique Algérien	35
Others	11
	1,376

See Note 38, 'Acquisitions and disposals' for further details.

The carrying value of goodwill, translated at year-end exchange rates, is made up of balances arising on acquisition of the following businesses:

	Cash generating unit	2009 <u>£m</u>	2008 £m
Stiefel Laboratories, Inc.	Stiefel Laboratories Inc.	901	_
Reliant Pharmaceuticals, Inc.	US pharmaceuticals	434	485
ID Biomedical Corporation	Five pharmaceutical segments	426	404
Sirtris Pharmaceuticals, Inc.	Five pharmaceutical segments	294	329
Pfizer HIV business	ViiV Healthcare group	255	_
GlaxoSmithKline K.K.	Japan pharmaceuticals	208	238
Domantis Limited	Five pharmaceutical segments	181	181
CNS, Inc.	Consumer Healthcare	137	153
Polfa Poznan S.A.	Poland pharmaceuticals	118	128
Certain businesses from UCB S.A.	Emerging Markets and Asia Pacific/Japan pharmaceuticals	87	_
NovaMin Technology Inc.	Consumer Healthcare	50	_
Others		270	183
		3,361	2,101

#### Notes to the financial statements

#### 18 Goodwill continued

Goodwill is allocated to cash generating units which are tested for impairment at least annually. Following the implementation of IFRS 8 'Operating segments' in 2009 the cash generating units to which some of the goodwill balances are allocated have changed. The goodwill arising on the acquisitions of ID Biomedical, Sirtris Pharmaceuticals and Domantis has been split between the five pharmaceutical segments (USA, Europe, Emerging Markets, Asia Pacific/Japan and Other) for impairment testing purposes as either the benefit of the acquired businesses is split among the five pharmaceutical segments or they do not generate independent cash flows.

The valuation of the US pharmaceuticals cash generating unit for Reliant Pharmaceuticals has been prepared on a fair value less costs to sell basis, using turnover and earnings multiples derived from observed market data. The value of goodwill inherent in the US pharmaceuticals cash generating unit is considerably in excess of the book value of the acquired goodwill.

The recoverable amounts of the other cash generating units are assessed using either a value in use or a fair value less costs to sell model. Value in use is calculated as the net present value of the projected risk-adjusted post-tax cash flows plus a terminal value of the cash generating unit to which the goodwill is allocated. Initially a post-tax discount rate is applied to calculate the net present value of the post-tax cash flows. The post-tax discount rate used is based on the Group WACC of 8%, as most cash generating units have integrated operations across large parts of the Group. The Group WACC is equivalent to a pre-tax discount rate of approximately 11%. The discount rate is increased where specific country risks are sufficiently significant to have a material impact on the outcome of the impairment test. Where the impairment test indicates that the recoverable value of the unit is close to or below its carrying value, the test is reperformed using a pre-tax discount rate and pre-tax cash flows in order to determine if an impairment exists and to establish its magnitude.

Fair value is calculated using a similar discounted cash flow approach based on the Group's acquisition valuation model. A post-tax discount rate is applied to the projected risk-adjusted post-tax cash flows and terminal value.

Details relating to the discounted cash flow models used in the impairment tests of the other significant goodwill balances are as follows:

Valuation basisFair value less costs to sellFair value less costs to sellValue in useKey assumptionsSales growth rates Profit margins Achievement of synergy targets Discount rateFair value less costs to sellSales growth rates Profit margins Discount rateSales growt		Stiefel Laboratories CGU	ViiV Healthcare CGU	Five pharmaceutical segments CGUs
Profit margins Achievement of synergy targets Discount rateProfit margins Achievement of synergy targets Discount rateProfit margins Discount rateProfit margins Discount rateDetermination of assumptionsGrowth rates are internal forecasts based on both internal and external market information. Margins reflect past experience, adjusted for expected changes. Post- acquisition synergy targets reflect management expectations of cost savings that can be achieved.Profit margins Discount rateProfit margins Discount ratePeriod of specific projected cash flows10 years20 years5 yearsDiscount rate8%8%8%8%	Valuation basis	Fair value less costs to sell	Fair value less costs to sell	Value in use
forecasts based on both internal and external market information. Margins reflect past experience, adjusted for expected changes. Post- acquisition synergy targets reflect management expectations of cost savings that can be achieved. Discount rate based on Group WACC.forecasts based on both internal and external market information. Margins reflect past experience, adjusted for expected changes. Discount rate based on Group WACC.forecasts based on both internal and external market information. Margins reflect past experience, adjusted for expected changes. Discount rate based on Group WACC.forecasts based on both internal and external market information. Margins reflect past experience, adjusted for expected changes. Discount rate based on Group WACC.forecasts based on both internal and external market information. Margins reflect past experience, adjusted for expected changes. Discount rate based on Group WACC.Period of specific projected cash flows10 years 8%20 years 8%5 years 8%	Key assumptions	Profit margins Achievement of synergy targets	Profit margins	Profit margins
projected cash flows10 years20 years5 yearsDiscount rate8%8%8%	Determination of assumptions	forecasts based on both internal and external market information. Margins reflect past experience, adjusted for expected changes. Post- acquisition synergy targets reflect management expectations of cost savings that can be achieved. Discount rate based on Group	forecasts based on both internal and external market information. Margins reflect past experience, adjusted for expected changes. Discount	forecasts based on both internal and external market information. Margins reflect past experience, adjusted for expected changes. Discount
Discount rate 8% 8%	Period of specific			
	projected cash flows	10 years	20 years	5 years
Terminal growth rate2% p.a.2% p.a.2% p.a.	Discount rate	8%	8%	8%
	Terminal growth rate	2% p.a.	2% p.a.	2% p.a.

GSK Annual Report 2009

[E/O]

U08350.SUB, DocName: 20-F, Doc: 1, Page: 124

CRC: 38864 EDGAR 2

U08350.SUB, DocName: 20-F, Doc: 1, Page: 125

CRC: 32277 EDGAR 2 Phone

#### 122

Notes to the financial statements

#### **18 Goodwill** continued

	Japan Pharmaceuticals CGU for GlaxoSmithKline KK	Consumer Healthcare CGU for CNS	Poland Pharmaceuticals CGU for Polfa Poznan
Valuation basis	Fair value less costs to sell	Fair value less costs to sell	Value in use
Key assumptions	Sales growth rates Profit margins Discount rate	Sales growth rates Advertising and promotion investment Terminal growth rate Discount rate	Sales growth rates Profit margins Discount rate
Determination of assumptions	Growth rates are internal forecasts based on both internal and external market information. Margins reflect past experience, adjusted for expected changes. Discount rate based on Group WACC.	Growth rates are internal forecasts based on both internal and external market information. Advertising and promotion investment based on historical levels adjusted for management's view of support needed for innovation and expansion. Terminal growth rate based on management's estimate of future long-term average growth rates. Discount rate based on Group WACC.	Growth rates are internal forecasts based on both internal and external market information. Margins reflect past experience, adjusted for expected changes. Discount rate based on Group WACC, adjusted for country- specific risks.
Period of specific projected cash flows	5 years	4 years	5 years
Discount rate	8%	8%	9.75%
Terminal growth rate	2% p.a.	3% p.a.	13% p.a. decline.

The terminal growth rates do not exceed the long-term projected growth rates for the relevant markets. The terminal growth rate used in the value in use calculation for the Poland Pharmaceuticals cash generating unit reflects the impact of future generic competition and takes no account of new product launches. The Consumer Healthcare cash generating unit comprises a collection of smaller cash generating units including brands with indefinite lives with a carrying value of  $\pounds1,796$  million (2008 –  $\pounds1,794$  million). The Stiefel Laboratories cash generating unit also comprises a collection of smaller cash generating units including assets with indefinite lives with a carrying value of £660 million. Details of indefinite life brands are given in Note 19 'Other intangible assets'.

In each case the valuations indicate sufficient headroom such that a reasonably possible change to key assumptions is unlikely to result in an impairment of the related goodwill.

[E/O]

#### Notes to the financial statements

## **19** Other intangible assets

	Computer software	Licences, patents, etc.	Amortised brands	Indefinite life brands	Total
	£m	£m	£m	£m	£m
Cost at 1st January 2008	801	3,393	266	1,353	5,813
Exchange adjustments	110	738	65	371	1,284
Capitalised internal development costs	27	_	_	_	27
Additions through business combinations	_	171	_	_	171
Other additions	58	492	_	99	649
Disposals and asset write-offs	(2)	_	_	_	(2)
Transfer to assets held for sale	`9 <sup>´</sup>	_	_	-	9
Cost at 31st December 2008	1,003	4,794	331	1,823	7,951
Exchange adjustments	(36)	(193)	(23)	(99)	(351)
Capitalised internal development costs	13	(100)	(_0)	(00)	13
Additions through business combinations	30	1,883	51	758	2,722
Other additions	41	391	_	_	432
Disposals and asset write-offs	(17)	(26)	_	_	(43)
Reclassifications	(4)	()	_	_	(4)
Cost at 31st December 2009	1,030	6,849	359	2,482	10,720
Amortisation at 1st January 2008	(530)	(622)	(10)	_	(1,162)
Exchange adjustments	(75)	(168)	<b>`</b> (3)	_	(246)
Provision for the year	(96)	(204)	(11)	_	(311)
Disposals and asset write-offs	3	(1)	· _ /	_	2
Amortisation at 31st December 2008	(698)	(995)	(24)		(1,717)
Exchange adjustments	27	58	(24)	_	85
Provision for the year	(113)	(306)	(13)	_	(432)
Disposals and asset write-offs	16	(300)	(10)	_	(432)
Amortisation at 31st December 2009	(768)	(1,242)	(37)		(2,047)
Impairment at 1st January 2008	(24)	(150)	(07)	(21)	
			_		(195)
Exchange adjustments	(1)	(46)	_	(8)	(55)
Impairment losses	(7)	(118)	_	_	(125)
Reversal of impairments	-	10		-	10
Impairment at 31st December 2008	(32)	(304)	—	(29)	(365)
Exchange adjustments	1	19	—	3	23
Impairment losses	(4)	(168)	—	-	(172)
Disposals and asset write-offs	2	22			24
Impairment at 31st December 2009	(33)	(431)		(26)	(490)
Total amortisation and impairment at 31st					
December 2008	(730)	(1,299)	(24)	(29)	(2,082)
Total amortisation and impairment at 31st	(100)	(1,200)	(= !)	(=0)	(2,002)
December 2009	(801)	(1,673)	(37)	(26)	(2,537)
Net book value at 1st January 2008	247	2,621	256	1,332	4,456
Net book value at 31st December 2008	273	3,495	307	1,794	5,869
		·,		<u>_</u>	
Net book value at 31st December 2009	229	5,176	322	2,456	8,183

U08350.SUB, DocName: 20-F, Doc: 1, Page: 127

CRC: 48199 EDGAR 2

#### 124

Notes to the financial statements

#### 19 Other intangible assets continued

Amortisation and impairment losses, net of reversals, have been charged in the income statement as follows:

		Amortisation		Net impairment losses	
	2009 £m	2008 £m	2009 £m	2008 £m	
Cost of sales	29	34	1	_	
Selling, general and administration	270	181	1	25	
Research and development	133	96	170	90	
	432	311	172	115	

The net book value of computer software includes £80 million (2008 – £125 million) of internally generated costs.

Licences, patents, etc. includes a large number of acquired licences, patents, know-how agreements and marketing rights, which are either marketed or in use, or still in development. The net book value includes  $\pounds$ 6 million (2008 –  $\pounds$ 7 million) of internally generated costs. Impairment losses of  $\pounds$ 168 million (2008 –  $\pounds$ 118 million) principally arise on assets in development that are no longer being actively pursued. Note 38, 'Acquisitions and disposals' gives details of additions through business combinations in the year. The book values of the largest individual items are as follows:

	2009 £m	2008 £m
Fluviral	648	654
Lovaza	637	781
Selzentry	337	_
Arzerra	191	156
Duac	165	_
Fraxiparine	158	180
Others	3,040	1,724
	5,176	3,495

Amortised brands include OTC rights relating to alli, with a book value at 31st December 2009 of £260 million (2008 - £294 million).

Indefinite life brands comprise a portfolio of Consumer Healthcare products primarily acquired with the acquisitions of Sterling Winthrop, Inc. in 1994, Block Drug Company, Inc. in 2001 and CNS, Inc. in 2006, together with a number of pharmaceutical brands from the acquisition of Stiefel Laboratories, Inc. in 2009. The book values of the major brands are as follows:

	2009	2008
	£m	£m
Panadol	399	411
Sensodyne	271	289
Stiefel trade name	209	_
Breathe Right	193	216
Physiogel	176	_
Polident	115	123
Corega	102	109
Biotene	108	99
Poligrip	71	75
Solpadeine	59	60
Others	753	412
	2,456	1,794

Each of these brands is considered to have an indefinite life, given the strength and durability of the brand and the level of marketing support. The brands are in relatively similar stable and profitable market sectors, with similar risk profiles, and their size, diversification and market shares mean that the risk of market-related factors causing a reduction in the lives of the brands is considered to be relatively low. The Group is not aware of any material legal, regulatory, contractual, competitive, economic or other factor which could limit their useful lives. Accordingly, they are not amortised.

Each brand is tested annually for impairment applying a fair value less costs to sell methodology, generally using four year post-tax cash flow forecasts with a terminal value calculation and a discount rate equal to the Group post-tax WACC of 8%, adjusted where appropriate for country-specific risks. The main assumptions include future sales price and volume growth, product contribution and the future expenditure required to maintain the product's marketability and registration in the relevant jurisdictions. These assumptions are based on past experience and are reviewed as part of management's budgeting and strategic planning cycle for changes in market conditions and sales erosion through competition. The terminal growth rates applied of between 2% and 3% are management's estimates of future long-term average growth rates of the relevant markets. In each case the valuations indicate sufficient headroom such that a reasonably possible change to key assumptions is unlikely to result in an impairment of these brands.

[E/O]

U08350.SUB, DocName: 20-F, Doc: 1, Page: 128

CRC: 56855 EDGAR 2

# 020-7551-5000 Operator: BOL00010T Date: 1-MAR-2010 11:44:50.90 BOT U08350 128.00.00.00 0/6

Notes to the financial statements

#### 20 Investments in associates and joint ventures

	Joint ventures £m	Associated undertakings £m	2009 Total £m	Joint ventures £m	Associated undertakings £m	2008 Total £m
At 1st January	28	524	552	15	314	329
Exchange adjustments	(3)	(44)	(47)	6	131	137
Additions	36	312	348	6	3	9
Disposals	_	(69)	(69)	_	-	-
Transfer from other investments	_	56	56	_	39	39
Fair value adjustment	_	8	8	_	3	3
Retained (loss)/profit for the year	(15)	62	47	1	34	35
At 31st December	46	849	895	28	524	552

The Group held two significant associated undertakings at 31st December 2009.

Quest Diagnostics Inc., a US clinical laboratory business listed on the New York Stock Exchange. The investment had a book value at 31st December 2009 of £410 million (2008 – £463 million) and a market value of £1,153 million (2008 – £1,316 million). At 31st December 2009, the Group owned 16.8% of Quest (2008 – 18.7%). During the year, the Group sold 5.7 million shares in Quest, realising a profit of £115 million. Although the Group holds less than 20% of the ownership interest and voting control in Quest, the Group has the ability to exercise significant influence through both its significant shareholding and its nominated director's active participation on the Quest Board of Directors and Board sub-committees.

In November 2009, GSK increased its shareholding in Aspen Pharmacare Holdings Limited by acquiring 68.5 million shares in consideration for the transfer of certain assets. GSK's shareholding in Aspen on 31st December 2009 was 81.7 million shares or 19%. Aspen, listed on the Johannesburg Stock Exchange, is Africa's largest pharmaceutical manufacturer and a major supplier of branded and generic pharmaceutical, healthcare and nutritional products to the southern African and selected international markets. After elimination of unrealised gains, the investment had a book value at 31st December 2009 of £372 million, including estimated goodwill of £259 million. The market value of the shares held by GSK at 31st December 2009 was £505 million. Although the Group holds less than 20% of the ownership interest and voting control of Aspen, the Group has the ability to exercise significant influence through both its shareholding and its nominated director's active participation on the Aspen Board of Directors.

The transfer from other investments in 2009 relates to the Group's holding in Aspen, previously classified within Other investments.

In August 2009, GSK invested £20 million to establish a 40% interest in Shenzhen GlaxoSmithKline – Neptunus Biologicals Co., Ltd, a new joint venture primarily operating in the fields of research, development and manufacture of flu vaccines.

During 2009, GSK made additional capital contributions totalling £16 million to Shionogi-GlaxoSmithKline Holdings, L.P.

Summarised balance sheet information in respect of the Group's associates is set out below:

	2009 £m	2008 £m
Total assets:		
Quest Diagnostics Inc.	5,319	5,836
Aspen Pharmacare Holdings Limited	1,318	-
Others	121	115
	6,758	5,951
Total liabilities:		
Quest Diagnostics Inc.	(2,828)	(3,333)
Aspen Pharmacare Holdings Limited	(689)	_
Others	(19)	(20)
	(3,536)	(3,353)
Net assets	3,222	2,598

The summarised balance sheet information in respect of Aspen Pharmacare Holdings Limited is based on analysts forecasts available at 31st December 2009.

Investments in joint ventures comprise £57 million share of gross assets (2008 - £36 million) and £11 million share of gross liabilities (2008 - £8 million). These principally arise from 50% interests in two joint ventures, Shionogi-GlaxoSmithKline Holdings, L.P., which is developing specified chemical compounds, and GlaxoSmithKline Shire Canada, which primarily co-markets *Combivir*, *Trizivir* and *Epivir* in certain territories, both of which are now part of the ViiV Healthcare business. Investments in joint ventures also include a 28% interest in Pharmaceutical Insurance Limited, which is a mutual insurance company covering pharmaceutical business risk, and a 40% interest in GlaxoSmithKline – NeptunusBio, which is a flu vaccine research, development and manufacturing venture.

U08350.SUB, DocName: 20-F, Doc: 1, Page: 129

CRC: 55975 EDGAR 2 Phone

#### 126

#### Notes to the financial statements

#### **21 Other investments**

	2009	2008
	£m	£m
At 1st January	478	517
Exchange adjustments	(48)	129
Additions	175	87
Net fair value movements	57	(94)
Impairment losses	(95)	(65)
Transfer to investments in associates and joint ventures	(56)	(39)
Disposals	(57)	(57)
At 31st December	454	478

Other investments comprise non-current equity investments which are available-for-sale investments recorded at fair value at each balance sheet date. For investments traded in an active market, the fair value is determined by reference to the relevant stock exchange quoted bid price. For other investments, the fair value is estimated by reference to the current market value of similar instruments or by reference to the discounted cash flows of the underlying net assets. The Group holds a number of equity investments in entities where the Group has entered into research collaborations. Other investments include listed investments of £245 million (2008 – £319 million).

On disposal of investments, fair value movements are reclassified from reserves to the income statement based on average cost for shares acquired at different times.

The impairment losses recorded in the tables above have been recognised in the income statement for the year within other operating income, together with amounts reclassified from the fair value reserve on recognition of the impairments. These impairments initially result from prolonged or significant declines in the fair value of the equity investments below acquisition cost, subsequent to which any further declines in fair value are immediately taken to the income statement. At 31st December 2009 impaired assets with a fair value of  $\pounds$ 105 million (2008 –  $\pounds$ 118 million) are included in other investments.

The transfer to associates relates to the Group's holding in Aspen Pharmacare Holdings Limited, which increased during the year to 19%.

#### 22 Other non-current assets

	2009	2008
	£m	£m
Amounts recoverable under insurance contracts	299	293
Pension schemes in surplus	23	39
Other receivables	261	247
	583	579

#### **23 Inventories**

	2009	2008
	£m	£m
Raw materials and consumables	1,153	1,127
Work in progress	1,437	1,295
Finished goods	1,474	1,634
	4,064	4,056

[E/O]

U08350.SUB, DocName: 20-F, Doc: 1, Page: 130

CRC: 7318 EDGAR 2 Phone

# : 020-7551-5000 Operator: BOL00010T Date: 1-MAR-2010 11:44:50.90 BOT U08350 130.00.00.00 0/3

127

## Notes to the financial statements

#### 24 Trade and other receivables

2009	2008
£m	£m
Trade receivables 5,486	5,333
Prepaid pension contributions 1	1
Other prepayments and accrued income 301	294
Interest receivable 20	39
Employee loans and advances 48	63
Other receivables 636	535
6,492	6,265

Trade receivables include £32 million (2008 – £4 million) due from associates and joint ventures.

Bad and doubtful debt provision	2009 £m	2008 £m
At 1st January	129	98
Exchange adjustments	(10)	29
Charge for the year	21	21
Subsequent recoveries of amounts provided for	(18)	(15)
Utilised	(6)	(4)
At 31st December	116	129

## 25 Cash and cash equivalents

	2009 £m	2008 £m
Cash at bank and in hand	856	652
Short-term deposits	5,689	4,971
	6,545	5,623

#### 26 Assets held for sale

	2009 £m	2008 £m
Land and buildings	13	2
Plant, equipment and vehicles	<u> </u>	
	14	2

U08350.SUB, DocName: 20-F, Doc: 1, Page: 131

#### 128

#### Notes to the financial statements

#### 27 Trade and other payables

	2009	2008
	£m	£m
Trade payables	1,855	1,153
Wages and salaries	1,089	946
Social security	125	148
Other payables	280	233
Deferred income	156	103
Customer return and rebate accruals	1,379	1,337
Other accruals	1,888	2,155
	6.772	6 075

Customer return and rebate accruals are provided for by the Group at the point of sale in respect of the estimated rebates, discounts or allowances payable to customers, principally in the USA. Provisions are made at the time of sale but the actual amounts paid are based on claims made some time after the initial recognition of the sale. As the amounts are estimated they may not fully reflect the final outcome and the amounts are subject to change dependent upon, amongst other things, the types of buying group and product sales mix. The level of provision is reviewed and adjusted quarterly in the light of historical experience of actual rebates, discounts or allowances given and returns made and any changes in arrangements. Future events could cause the assumptions on which the provisions are based to change, which could affect the future results of the Group.

#### 28 Pensions and other post-employment benefits

Pension and other post-employment costs	2009 £m	2008 £m	2007 £m
UK pension schemes	206	236	108
US pension schemes	94	60	24
Other overseas pensions schemes	101	87	89
Unfunded post-retirement healthcare schemes	90	118	90
Other post-employment costs	-	4	2
	491	505	313
Analysed as:			
Funded defined benefit/hybrid pension schemes	338	318	171
Unfunded defined benefit pension schemes	25	23	17
Unfunded post-retirement healthcare schemes	90	118	90
Defined benefit schemes	453	459	278
Defined contribution pension schemes	38	42	33
Other post-employment costs	_	4	2
	491	505	313

The costs of the defined benefit pension and post-retirement healthcare schemes are charged in the income statement as follows:

Cost of sales	121	179	72
Selling, general and administration	195	160	129
Research and development	137	120	77
	453	459	278

GSK entities operate pension arrangements which cover the Group's material obligations to provide pensions to retired employees. These arrangements have been developed in accordance with local practices in the countries concerned. Pension benefits can be provided by state schemes; by defined contribution schemes, whereby retirement benefits are determined by the value of funds arising from contributions paid in respect of each employee; or by defined benefit schemes, whereby retirement benefits are based on employee pensionable remuneration and length of service. Some 'hybrid' defined benefit schemes also include defined contribution sections.

#### Notes to the financial statements

#### 28 Pensions and other post-employment benefits continued

Pension costs of defined benefit schemes for accounting purposes have been calculated using the projected unit method. In certain countries pension benefits are provided on an unfunded basis, some administered by trustee companies. Formal, independent, actuarial valuations of the Group's main plans are undertaken regularly, normally at least every three years.

Actuarial movements in the year are recognised through the statement of comprehensive income. Discount rates are derived from AA rated corporate bond yields except in countries where there is no deep market in corporate bonds where government bond yields are used. Discount rates are selected to reflect the term of the expected benefit payments. The expected rate of return on bonds reflects the portfolio mix of index-linked, government and corporate bonds. An equity risk premium of between 3% and 4% is added to longer term government bond yields to give the expected rate of return on equities. Projected inflation rate and pension increases are long-term predictions based on the yield gap between long-term index-linked and fixed interest Gilts. In the UK, mortality rates are determined by adjusting the PCA00 standard mortality tables to reflect recent scheme experience. These rates are then projected to reflect improvements in life expectancy in line with the medium cohort (i.e. improvements at recently observed higher levels which are assumed to continue to 2020) with minimum improvements thereafter of 1% per year for males and 0.5% for females. In the USA, mortality rates are calculated using the RP2000 fully generational table, projected using scale AA, with the white collar adjustment.

The average life expectancy assumed now for an individual at the age of 60 and projected to apply in 2029 for an individual then at the age of 60 is as follows:

		UK		USA
	Male	Female	Male	Female
	Years	Years	Years	Years
Current	27.3	28.2	24.5	26.2
Projected for 2029	29.6	29.5	26.4	27.3

The assets of funded schemes are generally held in separately administered trusts, either as specific assets or as a proportion of a general fund, or are insurance contracts. Assets are invested in different classes in order to maintain a balance between risk and return. Investments are diversified to limit the financial effect of the failure of any individual investment. Following an asset liability study in 2007, the Group decided to adopt a strategy to reduce gradually the allocation of investment in equities. During 2009, it was agreed that the pace of reallocation would be increased primarily through investment of the deficit reduction contributions in bonds. The target allocation of equities and property in the US scheme has been reduced to 50% of the total.

In the UK the defined benefit pension schemes operated for the benefit of former Glaxo Wellcome employees and former SmithKline Beecham employees remain separate. These schemes were closed to new entrants in 2001 and subsequent UK employees are entitled to join a defined contribution scheme. In the USA the former Glaxo Wellcome and SmithKline Beecham defined benefit schemes were merged during 2001. In addition, the Group operates a number of post-retirement healthcare schemes, the principal one of which is in the USA.

The Group has applied the following financial assumptions in assessing the defined benefit liabilities:

			UK			USA		Res	st of World
	2009 % pa	2008 % pa	2007 % pa	2009 % pa	2008 % pa	2007 % pa	2009 % pa	2008 % pa	2007 % pa
Rate of increase of future earnings	4.60	3.90	4.25	4.50	4.50	5.00	3.00	3.10	3.25
Discount rate	5.70	6.20	5.75	5.75	6.00	6.00	4.70	5.00	4.75
Expected pension increases	3.60	2.90	3.25	n/a	n/a	n/a	2.20	2.10	2.00
Cash balance credit/conversion rate	n/a	n/a	n/a	4.75	4.50	4.75	1.60	1.20	1.60
Inflation rate	3.60	2.70	3.25	2.50	2.50	2.50	1.70	1.70	1.75

GSK Annual Report 2009

[E/O]

U08350.SUB, DocName: 20-F, Doc: 1, Page: 133

CRC: 47688 EDGAR 2 Phone

#### 130

#### Notes to the financial statements

#### 28 Pensions and other post-employment benefits continued

The amounts recorded in the income statement and statement of comprehensive income for the three years ended 31st December 2009 in relation to the defined benefit pension and post-retirement healthcare schemes were as follows:

			Pensions	Post-retirement benefits
UK	USA	Rest of World		Group
£m	£m	£m	£m	£m
121	66	64	251	35
_	(6)	_	(6)	(27
(347)		(46)		`_
<b>`</b> 378 <sup>´</sup>	`148 <sup>´</sup>	`62 <sup>´</sup>		74
54	7	(17)	44	8
206	94	63	363	90
(578)	(5)	(77)	(660)	1
				Post-retirement
			Pensions	benefits
				Group
£m	£m	£m	£m	£m
126	-			30
_				4
( <i>)</i>				_
	121		551	62
175	12	(22)	165	22
236	60	45	341	118
(776)	(576)	(82)	(1,434)	64
			<b>D</b> .	Post-retirement
	1194	Post of World		benefits Group
	£m	fiest of world £m		£m
138	60	57	255	30
-	•••	-		-
(389)				_
				54
	-			6
108	24	00	108	90
523	66	43	632	39
	121 (347) 378 54 206 (578) UK £m 126 (442) 377 175 236 (776) UK £m 138 - (389) 335 24 108	$\begin{array}{c ccccccccccccccccccccccccccccccccccc$	$\begin{array}{c ccccccccccccccccccccccccccccccccccc$	$\begin{array}{c ccccccccccccccccccccccccccccccccccc$

The total actuarial losses recorded in the statement of comprehensive income since 1st January 2003 amount to £2,047 million.

The amounts included within settlements and curtailments include  $\pounds$ 72 million (2008 –  $\pounds$ 208 million; 2007 –  $\pounds$ 35 million) of augmentation costs arising from major restructuring programmes (see Note 29 'Other provisions').

[E/O]

CRC: 26189 EDGAR 2

Phone

#### Notes to the financial statements

28 Pensions and other post-employment benefits continued The fair values of the assets and liabilities of the UK and US defined benefit pension schemes, together with aggregated data for other defined benefit pension schemes in the Group are as follows:

		UK		USA		t of World	Group
At 31st December 2009	Expected rate of return %	Fair value £m	Expected rate of return %	Fair value £m	Average expected rate of return %	Fair value £m	Fair value £m
Equities	8.00	4,209	8.25	914	7.50	232	5,355
Property	7.00	291	7.25	159	7.00	20	470
Bonds	4.90	2,632	5.00	907	3.50	562	4,101
Other assets	0.50	367	0.25	92	3.80	309	768
Fair value of assets		7,499		2,072		1,123	10,694
Present value of scheme obligations		(8,446)		(2,628)		(1,364)	(12,438)
<b>~</b>		(947)		(556)		(241)	(1,744)
Unrecognised past service cost				(2)		1	(1)
Recognised on the balance sheet		(947)		(558)		(240)	(1,745)
necognised on the balance sheet		(347)		(330)		(240)	(1,743)
Included in other non-current assets Included in pensions and other post-employment		_		_		23	23
benefits		(947)		(558)		(263)	(1,768)
		(947)		(558)		(240)	(1,745)
Actual return on plan assets		1,076		243		65	1,384
		UK		USA		t of World	Group
At 31st December 2008	Expected rate of return %	Fair value £m	Expected rate of return %	Fair value £m	Average expected rate of return %	Fair value £m	Fair value £m
Equities	7.75	3,334	8.25	838	7.00	211	4,383
Property	6.75	331	7.25	259	6.75	22	612
Bonds	4.75	2,430	5.25	893	3.25	598	3,921
Other assets	2.75	40	1.50	26	4.25	306	372
Fair value of assets		6,135		2,016		1,137	9,288
Present value of scheme obligations		(6,885)		(2,738)		(1,357)	(10,980)
		(750)		(722)		(220)	(1,692)
Unrecognised past service cost		_		_		1	1
Restriction on surplus		_		-		(6)	(6)
Recognised on the balance sheet		(750)		(722)		(225)	(1,697)
Included in other non-current assets Included in pensions and other post-employment		_		-		39	39
benefits		(750)		(722)		(264)	(1,736)
		(750)		(722)		(225)	(1,697)
Actual return on plan assets		(1,249)		(470)		(87)	(1,806)

U08350.SUB, DocName: 20-F, Doc: 1, Page: 135

#### 132

Notes to the financial statements

#### 28 Pensions and other post-employment benefits continued

		UK	USA		Res	Group	
At 31st December 2007	Expected rate of return %	Fair value £m	Expected rate of return %	Fair value £m	Average expected rate of return %	Fair value £m	Fair value £m
Equities	8.00	4,578	8.50	1,446	7.50	223	6,247
Property	7.00	338	7.50	213	7.00	20	571
Bonds	5.00	2,322	5.00	335	4.00	430	3,087
Other assets	6.00	55	4.75	10	4.25	212	277
Fair value of assets		7,293		2,004		885	10,182
Present value of scheme obligations		(7,371)		(1,945)		(1,022)	(10,338)
		(78)		59		(137)	(156)
Included in other non-current assets Included in pensions and other post-employment		10		215		30	255
benefits		(88)		(156)		(167)	(411)
		(78)		59		(137)	(156)
Actual return on plan assets		557		187		19	763

[E/O]

U08350.SUB, DocName: 20-F, Doc: 1, Page: 136

Phone

Notes to the financial statements

#### 28 Pensions and other post-employment benefits continued

				Pensions	Post-retirement benefits
	UK	USA	Rest of World	Group	Group
Movements in defined benefit obligations	£m	£m	£m	£m	£m
Obligations at 1st January 2007	(7,444)	(1,949)	(952)	(10,345)	(1,063)
Exchange adjustments	_	34	(80)	<b>`</b> (46)	<b>)</b> 9
Service cost	(138)	(53)	(58)	(249)	(30)
Interest cost	(335)	(107)	(41)	(483)	(54)
Settlements and curtailments	(24)	(5)	4	(25)	(6)
Actuarial gains	355	20	61	436	39
Scheme participants' contributions	(38)	_	(5)	(43)	-
Benefits paid	253	115	49	417	44
Transfers to other provisions	-	_	-	-	89
Recognised on the balance sheet at 31st December 2007	(7,371)	(1,945)	(1,022)	(10,338)	(972)
Unrecognised past service cost	_	_	_	_	(47)
Obligations at 31st December 2007	(7,371)	(1,945)	(1,022)	(10,338)	(1,019)
Exchange adjustments	_	(753)	(353)	(1,106)	(351)
Service cost	(126)	(71)	(61)	(258)	<b>(28</b> )
Interest cost	(377)	(121)	(53)	(551)	(62)
Settlements and curtailments	(175)	(12)	19	(168)	(16)
Actuarial gains	915	38	58	1,011	64
Scheme participants' contributions	(33)	_	(5)	(38)	(9)
Benefits paid	282	126	60	468	53
Transfers to other provisions	_	_	_	-	14
Obligations at 31st December 2008	(6,885)	(2,738)	(1,357)	(10,980)	(1,354)
Exchange adjustments	_	294	109	<b>403</b>	ົ້133
Service cost	(121)	(58)	(64)	(243)	(5)
Interest cost	(378)	(148)	(62)	(588)	(74)
Settlements and curtailments	(54)	(7)	68	7	(8)
Actuarial (losses)/gains	(1,307)	(127)	(102)	(1,536)	1
Scheme participants' contributions	(17)	_	(8)	(25)	(11)
Benefits paid	345	156	71	572	69
Acquisitions	(29)	_	(19)	(48)	(4)
Obligations at 31st December 2009	(8,446)	(2,628)	(1,364)	(12,438)	(1,253)
Unrecognised past service cost	_	(2)	1	(1)	40
Recognised on the balance sheet at 31st December 2009	(8,446)	(2,630)	(1,363)	(12,439)	(1,213)

The UK defined benefit schemes include defined contribution sections with obligations totalling  $\pounds$ 765 million at 31st December 2009 (2008 –  $\pounds$ 553 million; 2007 –  $\pounds$ 693 million).

The liability for the US post-retirement healthcare scheme has been assessed using the same assumptions as for the US pension scheme, together with the assumption for future medical inflation of 8.5% (2008 - 9.0%), reducing by 0.5% per year to 5% in 2017 and thereafter. During 2007, the US post-retirement healthcare scheme was amended. The main change was an increase in the cap on Group costs. During 2009, both the US pension and post-retirement healthcare plan were amended. The changes resulted in a one-off gain of £37 million in the income statement. At 31st December 2009 the US plan obligation was £1,102 million (2008 - \$1,223 million; 2007 - \$879 million). However, in accordance with IAS 19 the unvested part of a benefit improvement is not recognised immediately on the balance sheet but is recognised gradually through the income statement. At 31st December 2009, the unrecognised amount of £40 million (2008 - \$51 million; 2007 - \$47 million) primarily relates to the effect of this change in the US post-retirement scheme. At 31st December 2008, the past service cost not recognised from this scheme amounted to £53 million.

U08350.SUB, DocName: 20-F, Doc: 1, Page: 137

CRC: 48121 EDGAR 2 Phone

#### 134

Notes to the financial statements

#### 28 Pensions and other post-employment benefits continued

The defined benefit pension obligation is analysed as follows:

	2009 £m	2008 £m	2007 £m
Funded	(12,126)	(10,662)	(10,079)
Unfunded	(312)	(318)	(259)
	(12,438)	(10,980)	(10,338)

Post-retirement benefits are unfunded.

				Pensions	Post-retirement benefits
	UK	USA	Rest of World	Group	Group
Movements in fair values of assets	£m	£m	£m	£m	£m
Assets at 1st January 2007	6,554	1,953	741	9,248	_
Exchange adjustments	_	(29)	68	39	-
Expected return on assets	389	141	37	567	_
Settlements and curtailments	_	_	2	2	-
Actuarial gains/(losses)	168	46	(18)	196	_
Employer contributions	397	8	99	504	41
Scheme participants' contributions	38	_	5	43	3
Benefits paid	(253)	(115)	(49)	(417)	(44)
Assets at 31st December 2007	7,293	2,004	885	10,182	_
Exchange adjustments	_	598	298	896	-
Expected return on assets	442	144	47	633	-
Settlements and curtailments	_	_	3	3	-
Actuarial losses	(1,691)	(614)	(134)	(2,439)	-
Employer contributions	340	10	93	443	44
Scheme participants' contributions	33	_	5	38	9
Benefits paid	(282)	(126)	(60)	(468)	(53)
Assets at 31st December 2008	6,135	2,016	1,137	9,288	_
Exchange adjustments	,	(221)	(93)	(314)	_
Expected return on assets	347	`121 <sup>′</sup>	`46 <sup>´</sup>	<b>`</b> 514´	_
Settlements and curtailments	_	_	(51)	(51)	_
Actuarial gains	729	122	`19 <sup>´</sup>	870	_
Employer contributions	594	190	110	894	58
Scheme participants' contributions	17	_	8	25	11
Benefits paid	(345)	(156)	(71)	(572)	(69)
Acquisitions	22	_	18	40	-
Assets at 31st December 2009	7,499	2,072	1,123	10,694	_

The UK defined benefit schemes include defined contribution sections with account balances totalling £765 million at 31st December 2009 (2008 – £553 million; 2007 – £693 million).

During 2009, the Group made special funding contributions to the UK pension schemes totalling £332 million and £95 million to the US scheme (2008 – £200 million to the UK pension schemes). In 2009, GSK reached an agreement with the trustees of the UK pension schemes to make additional contributions to eliminate the pension deficit identified at the 31st December 2008 actuarial funding valuation. The additional contributions are expected to be £365 million per year for 2010 to 2013. The contributions are based on a discount rate of 5.25% and an inflation assumption of 2.8%. The next review of contribution levels is expected to be at the 31st December 2011 actuarial valuation although the Group has agreed to review mortality assumptions before then which could result in an earlier revision to contributions.

Employer contributions for 2010, including special funding contributions, are estimated to be approximately £800 million in respect of defined benefit pension schemes and £60 million in respect of post-retirement benefits.

[E/O]

U08350.SUB, DocName: 20-F, Doc: 1, Page: 138

CRC: 11239 EDGAR 2

Notes to the financial statements

#### 28 Pensions and other post-employment benefits continued

				Pensions	Post-retirement benefits
	UK	USA	Rest of World	Group	Group
History of experience gains and losses	£m	£m	£m	£m	£m
2009					
Experience gains of scheme assets	729	122	19	870	
Percentage of scheme assets at 31st December 2009	10%	<mark>6</mark> %	<mark>2</mark> %	<mark>8</mark> %	
Experience gains/(losses) of scheme liabilities	162	(27)	(15)	120	6
Percentage of scheme obligations at 31st December 2009	2%	<b>1</b> %	1%	1%	_
Fair value of assets	7,499	2,072	1,123	10,694	
Present value of scheme obligations	(8,446)	(2,628)	(1,364)	(12,438)	_ (1,253)
Deficits in the schemes	(947)	(556)	(241)	(1,744)	(1,253)
	(947)	(550)	(241)	(1,744)	(1,255)
2008					
Experience losses of scheme assets	(1,691)	(614)	(134)	(2,439)	
Percentage of scheme assets at 31st December 2008	28%	30%	12%	<b>26</b> %	
Experience (losses)/gains of scheme liabilities	(148)	2	1	(145)	(14)
Percentage of scheme obligations at 31st December 2008	2%	_	_	<b>1</b> %	<b>`</b> 1%
Fair value of assets	6,135	2,016	1,137	0.000	
Present value of scheme obligations	(6,885)	(2,738)	(1,357)	9,288 (10,980)	
Deficits in the schemes					
	(750)	(722)	(220)	(1,692)	(1,354)
2007					
Experience gains/(losses) of scheme assets	168	46	(18)	196	
Percentage of scheme assets at 31st December 2007	2%	2%	2%	2%	
Experience gains/(losses) of scheme liabilities	33	(30)	6	9	-
Percentage of scheme obligations at 31st December 2007	-	2%	1%	_	_
Fair value of assets	7,293	2,004	885	10,182	
Present value of scheme obligations	(7,371)	(1,945)	(1,022)	(10,338)	(1,019)
(Deficits)/surpluses in the schemes	(78)	59	(137)	(156)	(1,019)
	(10)	00	(107)	(100)	(1,013)
2006	007	400			
Experience gains of scheme assets	227	168	26	421	
Percentage of scheme assets at 31st December 2006	3%	9%	4%	<mark>5</mark> %	
Experience (losses)/gains of scheme liabilities	(37)	(16)	(42)	(95)	17
Percentage of scheme obligations at 31st December 2006	-	1%	4%	1%	2%
Fair value of assets	6,554	1,953	741	9,248	_
Present value of scheme obligations	(7,444)	(1,949)	(952)	(10,345)	(1,063)
(Deficits)/surpluses in the schemes	(890)	4	(211)	(1,097)	(1,063)
2005 Experience gains of scheme assets	647	3	35	695	
Percentage of scheme assets at 31st December 2005	11%	5	5%	685 8%	
Experience losses of scheme liabilities	(94)	(10)	(35)	(139)	(4)
Percentage of scheme obligations at 31st December 2005	1%		4%	<u> </u>	
Fair value of assets	5,744	1,976	657	8,377	-
Present value of scheme obligations	(7,054)	(2,150)	(922)	(10,126)	(1,308)
Deficits in the schemes	(1,310)	(174)	(265)	(1,749)	(1,308)
		/	/		

U08350.SUB, DocName: 20-F, Doc: 1, Page: 139

CRC: 34559 EDGAR 2

#### 136

Notes to the financial statements

#### 28 Pensions and other post-employment benefits continued

Sensitivity analysis

Effect of changes in assumptions used on the annual defined benefit pension and post-retirement costs or the benefit obligations:

	£m
A 0.25% decrease in discount rate would have the following approximate effect:	
Increase in annual pension cost	7
Increase in annual post-retirement benefits cost	_
Increase in pension obligation	440
Increase in post-retirement benefits obligation	36
A one year increase in life expectancy would have the following approximate effect:	
Increase in annual pension cost	24
Increase in annual post-retirement benefits cost	7
Increase in pension obligation	249
Increase in post-retirement benefits obligation	49
A 0.25% decrease in expected rates of returns on assets would have the following approximate effect:	
Increase in annual pension cost	24
A 1% increase in the rate of future healthcare inflation would have the following approximate effect:	
Increase in annual post-retirement benefits cost	2
Increase in post-retirement benefits obligation	45
A 0.25% increase in inflation would have the following approximate effect:	
Increase in annual pension cost	24
	316

#### **29 Other provisions**

				Integration		
	Legal	Major	Employee	and	Oth an	
	and other disputes	restructuring programmes	related provisions	manufacturing re-organisation	Other provisions	Total
	£m	£m	£m	£m	£m	£m
At 1st January 2009	1,903	652	268	90	186	3,099
Exchange adjustments	(211)	(33)	(20)	(5)	(17)	(286)
Charge for the year	667	487	57	1	32	1,244
Reversed unused	(86)	(15)	(4)	(7)	(13)	(125)
Unwinding of discount	1	3	_	_	7	11
Utilised	(254)	(450)	(69)	(21)	(26)	(820)
Acquisition of subsidiary	_	_	_	_	17	17
Transfer to pensions obligations	_	(72)	_	_	-	(72)
Reclassifications and other movements	_	2	9	(3)	165	173
At 31st December 2009	2,020	574	241	55	351	3,241
To be settled within one year	1,717	399	31	7	102	2,256
To be settled after one year	303	175	210	48	249	985
At 31st December 2009	2,020	574	241	55	351	3,241

[E/O]

U08350.SUB, DocName: 20-F, Doc: 1, Page: 140

## Notes to the financial statements

#### 29 Other provisions continued

#### Legal and other disputes

GSK is involved in a number of legal and other disputes, including notification of possible claims, as set out in Note 44 'Legal proceedings'. Provisions for legal and other disputes include amounts relating to US anti-trust, product liability, contract terminations, self-insurance, environmental clean-up and property rental.

The discount on these provisions increased by £5 million in 2009 (2008 - £61 million decrease) and was calculated using riskadjusted projected cash flows and risk-free rates of return. The movement in 2009 includes an increase of £6 million arising from a change in the discount rate in the year. Certain products have a history of claims made and settlements which makes it possible to use an IBNR (incurred but not reported) actuarial technique to determine a reasonable estimate of the Group's exposure for unasserted claims in relation to those products. Apart from the IBNR provision, no provisions have been made for unasserted claims. The ultimate liability for such matters may vary from the amounts provided and is dependent upon the outcome of litigation proceedings, investigations and possible settlement negotiations.

It is in the nature of the Group's business that a number of these matters, including those provided using the IBNR actuarial technique, may be the subject of negotiation and litigation over several years. The largest individual amounts provided are expected to be settled within three years

At 31st December 2009, it is expected that £97 million  $(2008 - \pounds112 \text{ million})$  of the provision made for legal and other disputes will be reimbursed by third party insurers. This amount is included within 'other receivables' in Note 22, 'Other non-current assets' and Note 24, 'Trade and other receivables'. For a discussion of legal issues, see Note 44 'Legal proceedings'.

Major restructuring programmes In October 2007 GSK announced a significant new Operational Excellence programme to improve the effectiveness and productivity of its operations (see Note 7 'Major restructuring programme'). A significant expansion of the Operational Excellence programme was approved by the Board and announced in February 2009. A further expansion was approved by the Board and announced in February 2010.

Provisions for staff severance payments are made when management has made a formal decision to eliminate certain positions and this has been communicated to the groups of employees affected. No provision is made for staff severance payments that are made immediately.

Pension augmentations arising from staff redundancies of £72 million have been charged during the year and then transferred to the pension obligations provision as shown in Note 28 'Pensions and other post-employment benefits'. Asset writedowns have been recognised as impairments of property, plant and equipment in Note 17 'Property, plant and equipment

#### Employee related provisions

Employee related provisions includes the exchange offer incentive programme which operated at the time of the merger to encourage staff to convert Glaxo Wellcome or SmithKline Beecham share options into GlaxoSmithKline share options. The incentive is paid either when employees exercise the relevant options, or when the options lapse, up to 2010. There is no impact of discounting on this provision in 2009 (2008 - £nil), which was calculated using risk-free rates of return. The Group also provides certain medical benefits to disabled employees and their spouses in the USA. At 31st December 2009, the provision for these benefits amounted to £118 million. Other employee benefits reflect a variety of provisions for severance costs, jubilee awards and other long-service benefits.

#### Integration and manufacturing re-organisation

Provisions for integration and manufacturing re-organisations reflect costs related to ongoing restructuring programmes not included within the costs disclosed in Note 7, 'Major restructuring programmes'.

#### Other provisions

The Group has recognised contingent consideration in respect of the acquisitions of Bristol Myers Squibb Pakistan (Private) Limited and Stiefel Laboratories, Inc. as described in Note 38 'Acquisitions and disposals'. The contingent consideration is payable upon certain criteria being met by certain specified dates in the future. The initial recognition of these provisions are included within 'reclassifications and other movements'. The aggregate provision for these items amounts to £161 million at 31st December 2009.

U08350.SUB, DocName: 20-F, Doc: 1, Page: 141

CRC: 64510 EDGAR 2

Phone

#### 138

Notes to the financial statements

#### **30** Other non-current liabilities

	2009	2008
	£m	£m
Accruals and deferred income	124	96
Other payables	481	331
	605	427

#### **31** Contingent liabilities

At 31st December 2009, contingent liabilities, comprising guarantees, discounted bills and other items arising in the normal course of business, amounted to  $\pounds$ 150 million (2008 –  $\pounds$ 134 million). At 31st December 2009,  $\pounds$ 9 million (2008 –  $\pounds$ 12 million) of financial assets were pledged as collateral for contingent liabilities. For discussions of tax and legal issues, refer to Note 14, 'Taxation' and Note 44, 'Legal proceedings'.

#### 32 Net debt

	Listing exchange	2009 £m	2008 £m
Current assets:			
Liquid investments		268	391
Cash and cash equivalents		6,545	5.623
		6,813	6,014
Short-term borrowings:		0,010	0,011
3.25% € European Medium Term Note 2009	London Stock Exchange	_	(481)
US\$ Floating Rate Note 2010	New York Stock Exchange	_ (621)	(401)
Commercial paper	New TOR Stock Excitatinge	(621)	
Bank loans and overdrafts		(182)	(426)
Loan stock		(102)	(420)
Other loans		(r)	(1)
Obligations under finance leases		_ (40)	(1)
		(1,471)	(956)
Long-term borrowings:			(00.4)
US\$ Floating rate Note 2010	New York Stock Exchange	-	(694)
3.00% € European Medium Term Note 2012	London Stock Exchange	(662)	(718)
5.125% € European Medium Term Note 2012	London Stock Exchange	(1,985)	(2,154)
4.85% US\$ US Medium Term Note 2013	New York Stock Exchange	(1,548)	(1,728)
4.375% US\$ US Medium Term Note 2014	London Stock Exchange	(990)	(1,146)
3.875% € European Medium Term Note 2015	London Stock Exchange	(1,404)	-
5.625% € European Medium Term Note 2017	London Stock Exchange	(1,100)	(1,193)
5.65% US\$ US Medium Term Note 2018	New York Stock Exchange	(1,701)	(1,901)
4.00% € European Medium Term Note 2025	London Stock Exchange	(653)	(709)
5.25% £ European Medium Term Note 2033	London Stock Exchange	(979)	(979)
5.375% US\$ US Medium Term Note 2034	London Stock Exchange	(308)	(344)
6.375% US\$ US Medium Term Note 2038	New York Stock Exchange	(1,689)	(1,888)
6.375% £ European Medium Term Note 2039	London Stock Exchange	(693)	(693)
5.25% £ European Medium Term Note 2042	London Stock Exchange	(984)	(984)
Loan stock		-	(8)
Bank loans		-	(1)
Other loans and private financing		_	(3)
Obligations under finance leases		(90)	(88)
		(14,786)	(15,231)
Net debt		(9,444)	(10,173)

#### Notes to the financial statements

#### 32 Net debt continued

#### Current assets

Liquid investments are classified as available-for-sale investments. At 31<sup>st</sup> December 2009, they included US Treasury notes and other government bonds. The effective interest rate on liquid investments at 31<sup>st</sup> December 2009 was approximately 4.6% (2008 – approximately 5.5%). Liquid investment balances at 31<sup>st</sup> December 2009 earning interest at floating and fixed rates amount to £1 million and £267 million, respectively (2008 – £1 million and £390 million).

The effective interest rate on cash and cash equivalents at 31<sup>st</sup> December 2009 was approximately 0.7% (2008 – approximately 1.8%). Cash and cash equivalents balances at 31<sup>st</sup> December 2009 earning interest at floating and fixed rates amount to £6,372 million and £17 million, respectively (2008 – £5,520 million and £4 million).

GSK's policy regarding the credit quality of cash and cash equivalents is referred to in Note 41, 'Financial instruments and related disclosures'.

#### Short-term borrowings

Commercial paper comprises a US \$10 billion programme, of which \$1 billion (£621 million) was in issue at 31<sup>st</sup> December 2009 (2008 – \$nil (£nil)), backed up by committed facilities of 364 days duration of \$3.9 billion (£2.4 billion) (2008 – \$3.9 billion (£2.7 billion)) renewable annually, and liquid investments, cash and cash equivalents as shown in the table above.

The weighted average interest rate on current bank loans and overdrafts at 31st December 2009 was 4.8% (2008 - 1.59%).

#### Long-term borrowings

At the year-end, GSK had long-term borrowings of £14.8 billion (2008 - £15.2 billion) of which £9.5 billion (2008 - £9.8 billion) falls due in more than five years.

Long-term borrowings repayable after five years carry interest at effective rates between 3.88% and 6.38%. The repayment dates range from 2015 to 2042. The average effective interest rate of all notes at 31<sup>st</sup> December 2009 was approximately 4.9% (2008 – approximately 5.0%).

#### Secured liabilities

GSK had no loans secured by charges on non-current and current assets in the year ( $2008 - \pounds$ nil). The Group has pledged investments in US Treasury Notes with a par value of \$103 million (2008 - \$198 million) as security against irrevocable letters of credit issued on the Group's behalf in respect of the Group's self-insurance activity. Provisions in respect of self-insurance are included within the provisions for legal and other disputes discussed in Note 29, 'Other provisions'.

	2009	2008
Finance lease obligations	£m	£m
Rental payments due within one year	44	53
Rental payments due between one and two years	38	39
Rental payments due between two and three years	26	30
Rental payments due between three and four years	16	17
Rental payments due between four and five years	6	6
Rental payments due after five years	16	9
Total future rental payments	146	154
Future finance charges	(16)	(18)
Total finance lease obligations	130	136

Finance lease obligations at 31<sup>st</sup> December 2009 bearing interest at floating and fixed rates amount to £89 million and £41 million, respectively (2008 – £98 million and £38 million).

GSK Annual Report 2009

[E/O]



U08350.SUB, DocName: 20-F, Doc: 1, Page: 143

CRC: 63070 EDGAR 2 Phone

#### 140

Notes to the financial statements

#### 33 Share capital and share premium account

			Share
	Ordinary Shares		premium
	Number	£m	£m
Share capital authorised			
At 31 <sup>st</sup> December 2007	10,000,000,000	2,500	
At 31 <sup>st</sup> December 2008	10,000,000,000	2,500	
At 31 <sup>st</sup> December 2009	10,000,000,000	2,500	
Share capital issued and fully paid			
At 1 <sup>st</sup> January 2007	5,991,601,848	1,498	858
Issued under share option schemes	37,307,678	9	408
Share capital purchased and cancelled	(16,322,500)	(4)	_
At 31 <sup>st</sup> December 2007	6,012,587,026	1,503	1,266
Issued under share option schemes	5,640,119	2	60
Share capital purchased and cancelled	(356,910,908)	(90)	_
At 31 <sup>st</sup> December 2008	5,661,316,237	1,415	1,326
Issued under share option schemes	3,812,482	໌ 1	42
At 31 <sup>st</sup> December 2009	5,665,128,719	1,416	1,368
	31st December 2009	31	st December 2008
Number ('000) of shares issuable under outstanding options (Note 42)	213,110		220,459

Number ('000) of unissued shares not under option 4,118,225 4,121,761

At 31st December 2009, of the issued share capital, 117,735,257 shares were held in the ESOP Trust, 474,194,158 shares were held as Treasury shares and 5,073,199,304 shares were in free issue. All issued shares are fully paid. The nominal, carrying and market values of the shares held in the ESOP Trust are disclosed in Note 42, 'Employee share schemes'.

The company did not make any purchases of its own shares in 2009. There have been no purchases since 31st December 2009. GSK does not expect to make significant share repurchases in 2010.

#### Notes to the financial statements

U08350.SUB, DocName: 20-F, Doc: 1, Page: 144

#### 34 Movements in equity

Retained earnings and other reserves amounted to  $\pounds$ 7,221 million at 31st December 2009 (2008 –  $\pounds$ 5,190 million; 2007 –  $\pounds$ 6,834 million) of which  $\pounds$ 390 million (2008 –  $\pounds$ 391 million; 2007 –  $\pounds$ 218 million) relates to joint ventures and associated undertakings. The cumulative translation exchange in equity is shown below in the following table:

	Net translation exchange included		included in:		
	Fair value reserve £m	Retained earnings £m	Minority interest £m	Total translation exchange £m	
At 1st January 2007	9	(59)	(92)	(142)	
Exchange movements on overseas net assets	-	394	17	411	
At 31st December 2007	9	335	(75)	269	
Exchange movements on overseas net assets	1	952	64	1,017	
Reclassification of exchange on liquidation of overseas subsidiary	-	84		84	
At 31st December 2008	10	1,371	(11)	1,370	
Exchange movements on overseas net assets	1	(161)	(34)	(194)	
Reclassification of exchange on liquidation of overseas subsidiary	-	(44)		(44)	
At 31st December 2009	11	1,166	(45)	1,132	

The analysis of other reserves is as follows:

	ESOP Trust shares £m	Fair value reserve £m	Cash flow hedge reserve £m	Other reserves £m	Total £m
At 1st January 2007	(1,999)	137	(3)	1,930	65
Transferred to income and expense in the year on disposals	_	(34)	_	· –	(34)
Transferred to income and expense in the year on impairment	_	(12)	_	_	(12)
Net fair value movement in the year	_	(42)	(4)	_	(46)
Ordinary Shares purchased and cancelled	_	_	_	4	4
Ordinary Shares acquired by ESOP Trusts	(26)	_	_	_	(26)
Ordinary Shares transferred by ESOP Trusts	116	_	_	_	116
Write-down of shares held by ESOP Trusts	292	_	_	_	292
At 31st December 2007	(1,617)	49	(7)	1,934	359
Transferred to income and expense in the year on disposals	_	(32)	_	· –	(32)
Transferred to income and expense in the year on impairment	_	(2)	_	_	(2)
Net fair value movement in the year	_	(23)	4	_	(19)
Ordinary Shares purchased and cancelled	_	_	-	90	90
Ordinary Shares acquired by ESOP Trusts	(19)	_	-	_	(19)
Ordinary Shares transferred by ESOP Trusts	10	_	-	_	10
Write-down of shares held by ESOP Trusts	181	_	-	_	181
At 31st December 2008	(1,445)	(8)	(3)	2,024	568
Transferred to income and expense in the year on disposals	_	(40)	1	_	(39)
Transferred to income and expense in the year on impairment	_	40	-	_	40
Net fair value movement in the year	-	30	(4)	_	26
Ordinary Shares acquired by ESOP Trusts	(57)	_	_	_	(57)
Ordinary Shares transferred by ESOP Trusts	13	_	-	_	13
Write-down of shares held by ESOP Trusts	351	_	-	_	351
Put option over minority interest	-			(2)	(2)
At 31st December 2009	(1,138)	22	(6)	2,022	900

Other reserves include various non-distributable merger and pre-merger reserves amounting to £1,849 million at 31st December 2009 (2008 – £1,849 million; 2007 – £1,849 million). Other reserves also include the capital redemption reserve created as a result of the share buy-back programme amounting to £175 million at 31st December 2009 (2008 – £175 million; 2007 – £85 million).

GSK Annual Report 2009

[E/O]

CRC: 39571

EDGAR 2

U08350.SUB, DocName: 20-F, Doc: 1, Page: 145

Phone

#### 142

#### Notes to the financial statements

#### 35 Related party transactions

GSK held a 16.8% interest in Quest Diagnostics Inc. at 31st December 2009 (2008 – 18.7%). The Group and Quest Diagnostics are parties to a long-term contractual relationship under which Quest Diagnostics is the primary provider of clinical laboratory testing to support the Group's clinical trials testing requirements worldwide. During 2009, Quest Diagnostics provided services of £47 million (2008 – £42 million) to the Group. At 31st December 2009, the balance payable by GSK to Quest Diagnostics was £10 million (2008 – £nil).

In March 2009, 5,749,157 shares in the Group's associate Quest Diagnostics Inc. were sold for a cash consideration of £178 million, the majority of the shares being sold direct to Quest Diagnostics Inc. with the remainder being sold in the market.

On 30th November 2009, GSK completed the extension of its strategic relationship with Aspen Pharmacare Holdings Limited by the acquisition of a minority shareholding in the South African based pharmaceutical company. The transaction resulted in GSK acquiring 68.5 million shares in Aspen in consideration for the transfer of certain assets and in Aspen becoming an associate. A gain of £183 million on the transaction is included within other operating income. At 31st December 2009, GSK held 81.7 million shares, a 19% interest in Aspen.

During December 2009, GSK distributed £18 million of its products through Aspen's extensive distribution network. At 31st December 2009, the balance due to GSK from Aspen was £18 million (2008 -£nil) and the balance payable by GSK to Aspen was £13 million (2008 -£nil).

In 2009, both the Group and Shionogi & Co. Ltd. entered into transactions with their 50/50 US joint venture company in support of the research and development activities conducted by that joint venture company. During 2009, GSK provided services to the joint venture of  $\pounds$ 15 million (2008 –  $\pounds$ 7 million). At 31st December 2009, the balance due to GSK from the joint venture was  $\pounds$ 14 million (2008 –  $\pounds$ 5 million).

The aggregate compensation of the Directors and CET is given in Note 10, 'Employee Costs'.

#### 36 Adjustments reconciling profit after tax to operating cash flows

	2009 £m	2008 £m	2007 £m
Profit after tax	5,669	4,712	5,310
Tax on profits	2,222	1,947	2,142
Share of after tax profits of associates and joint ventures	(64)	(48)	(50)
Finance income net of finance costs	713	530	191
Depreciation	1,130	920	796
Amortisation of intangible assets	432	311	226
Impairment and assets written off	445	436	206
Profit on sale of intangible assets	(835)	(170)	(5)
Profit on sale of investments in associates	(115)	_	-
Profit on sale of equity investments	(40)	(33)	(32)
Changes in working capital:			
Increase in inventories	(132)	(411)	(457)
(Increase)/decrease in trade receivables	(473)	519	(77)
(Increase)/decrease in other receivables	(134)	22	(2)
Increase/(decrease) in trade payables	499	(39)	9
Increase/(decrease) in other payables	409	(162)	(196)
(Decrease)/increase in pension and other provisions	(320)	548	(123)
Share-based incentive plans	179	241	237
Other	(40)	(268)	(95)
	3,876	4,343	2,770
Cash generated from operations	9,545	9,055	8,080

[E/O]

U08350.SUB, DocName: 20-F, Doc: 1, Page: 146

CRC: 6605 EDGAR 2 Phone

Notes to the financial statements

#### 37 Reconciliation of net cash flow to movement in net debt

					2009	2008	2007
					2009 £m	2008 £m	2007 £m
Net debt at beginning of year					(10,173)	(6,039)	(2,450)
Increase in cash and bank overdrafts					1,054	1,148	1.411
Cash (inflow)/outflow from liquid investments					(87)	(905)	<sup>´</sup> 39
Net increase in long-term loans					(1.358)	(5,523)	(3,276)
Net repayment of/(increase in) short-term loans	5				<b>102</b>	3,059	(1,632)
Net repayment of obligations under finance lease					48	48	39
Debt of subsidiary undertakings acquired					(9)	_	_
Exchange adjustments					1,041	(1,918)	(88)
Other non-cash movements					(62)	(43)	(82)
Movement in net debt					729	(4,134)	(3,589)
Net debt at end of year					(9,444)	(10,173)	(6,039)
	At 31.12.08	Exchange	Other	Reclassifications	Acquisitions	Cash flow	At 31.12.09
Analysis of changes in net debt	£m	£m	£m	£m	£m	£m	£m
Liquid investments	391	(36)				(87)	268
Cash and cash equivalents	5,623	(171)	_	_	94	999	6.545
Overdrafts	(151)	<u></u> 13	-	_	_	(39)	(177)
	5,472	(158)			94	960	6,368
Debt due within one year:							
Commercial paper	_	_	_	-	_	(621)	(621)
Eurobonds and Medium-Term Notes	(481)	69	(38)	(641)	_	470	(621)
Other	(324)	33	(20)	(25)	(9)	293	(52)
	<u>(805</u> )	102	(58)	(666)	(9)	142	(1,294)
Debt due after one year: Eurobonds, Medium-Term Notes and private							
financing	(15,131)	1,128	24	641	_	(1,358)	(14,696)
Other	(100)	5	(28)	25	_	8	(90)
	(15,231)	1,133	(4)	666		(1,350)	(14,786)
Net debt	(10,173)	1,041	(62)		85	(335)	(9,444)

For further information on significant changes in net debt see Note 32 'Net debt'.

#### 38 Acquisitions and disposals

Details of the acquisition and disposal of subsidiary and associated undertakings, joint ventures and other businesses are given below: 2009

# Acquisitions

Genelabs Technologies Inc.

On 7th January 2009, the Group acquired all of the share capital of Genelabs Technologies Inc, a California biotechnology company with a strong and focused portfolio in hepatitis C vaccines. The purchase price of £42 million included £12 million of cash and cash equivalents, with the remainder represented by preliminary net asset valuations of £30 million. This transaction has been accounted for by the purchase method of accounting. Genelabs Technologies Inc. had turnover of £nil and a loss after tax of £8 million for the year, of which turnover of £nil and £8 million of loss after tax related to the period since acquisition and are included in the Group accounts.

U08350.SUB, DocName: 20-F, Doc: 1, Page: 147

CRC: 27672 EDGAR 2

#### 144

Notes to the financial statements

#### 38 Acquisitions and disposals continued

#### 2009

Acquisitions continued

Genelabs Technologies Inc. continued

	Book value £m	Fair value adjustment £m	Fair value £m
Net assets acquired			
Intangible assets	-	1	1
Property, plant and equipment	2	_	2
Other assets including cash and cash equivalents	14	_	14
Deferred tax asset	_	26	26
Other liabilities	(2)	_	(2)
	14	27	41
Goodwill	_	1	1
Total consideration	14	28	42

#### Bristol Myers Squibb Pakistan (Private) Limited

On 30th January 2009, the Group acquired all of the share capital of Bristol Myers Squibb Pakistan (Private) Limited and certain associated trademarks for a consideration of £25 million. As a result, the Group has acquired a portfolio of over 30 well-established pharmaceutical brands, many of which occupy leading market positions in key therapeutic disease areas in Pakistan. The purchase price of £25 million was represented by provisional valuations of intangible assets of £8 million, goodwill of £10 million and other net assets of £7 million. The goodwill arising on the acquisition reflects the potential for product growth throughout the region and the expected synergies for the Group. This transaction has been accounted for by the purchase method of accounting. Bristol Myers Squibb Pakistan (Private) Limited had a turnover of £15 million and a profit after tax of £0.3 million for the year, of which £14 million of turnover and £0.4 million of profit after tax related to the period since acquisition and are included in the Group accounts.

	Book value £m	Fair value adjustment £m	Fair value £m
Net assets acquired			
Intangible assets	7	1	8
Property, plant and equipment	5	3	8
Other assets including cash and cash equivalents	6	_	6
Deferred tax provision	(1)	_	(1)
Other liabilities	(5)	(1)	(6)
	12	3	15
Goodwill	_	10	10
Total consideration	12	13	25

#### Certain businesses from UCB S.A.

On 31st March 2009, the Group acquired from UCB S.A. its marketed product portfolio across certain territories in Africa, the Middle East, Asia Pacific and Latin America which includes several leading pharmaceutical brands in a number of disease areas. Subsequent to this date the Group completed further country acquisitions which formed part of the original transaction. The purchase price of £477 million included £5 million of net cash, £445 million of intangible assets, £87 million of goodwill and £60 million of other net liabilities. These are provisional valuations and may change in the future. The goodwill arising on the acquisition of this business reflects the potential for product growth throughout the regions and the expected synergies for the Group. This transaction has been accounted for by the purchase method of accounting.

The transaction included acquisition of both a number of legal entities and product rights that had been previously marketed outside of those entities. The product portfolio acquired has been integrated into the GSK business in the period since acquisition and it is not therefore practicable to identify the result after tax arising as a result of this transaction for the period after acquisition.

Prior to acquisition it is estimated that the product portfolio recorded turnover of £26 million. Since acquisition GSK has recorded turnover of £77 million from the products acquired.

[E/O]

U08350.SUB, DocName: 20-F, Doc: 1, Page: 148

## Notes to the financial statements

## 38 Acquisitions and disposals continued

#### 2009

Certain businesses from UCB S.A. continued

	Book value £m	Fair value adjustment £m	Fair value £m
Net assets acquired			
Intangible assets	417	28	445
Property, plant and equipment	1	_	1
Cash and cash equivalents	5	_	5
Deferred tax provision	-	(56)	(56)
Other liabilities	(5)	_	(5)
	418	(28)	390
Goodwill	-	87	87
Total consideration	418	59	477

#### AZ Tika

On 21st April 2009, the Group acquired all of the share capital of AZ Tika, a wholly owned subsidiary of Astra Zeneca plc for a cash consideration of £146 million. As a result, the Group has acquired a number of leading over-the-counter products, predominantly sold in Sweden, including *Alvedon*, the country's leading analgesic treatment. The purchase price of £146 million was represented by intangible assets of £109 million, goodwill of £50 million and other net liabilities of £13 million. The goodwill arising on the acquisition reflects the potential for product growth and the expected synergies for the Group. This transaction has been accounted for by the purchase method of accounting. Prior to acquisition the products acquired were marketed outside the entity acquired. The products acquired have been integrated into the GSK business in the period since acquisition and it is not therefore practicable to identify the result after tax arising as a result of the transaction for the period after acquisition.

Prior to acquisition it is estimated that the product portfolio recorded turnover of £7 million. Since acquisition GSK has recorded turnover of £24 million from the products acquired.

	Book value £m	Fair value adjustment £m	Fair value £m
Net assets acquired			
Intangible assets	72	37	109
Other assets including cash and cash equivalents	_	1	1
Deferred tax provision	_	(14)	(14)
	72	24	96
Goodwill	_	50	50
Total consideration	72	74	146

#### Stiefel Laboratories, Inc.

On 22nd July 2009, the Group acquired all of the share capital of Stiefel Laboratories, Inc., the world's largest private dermatological company for a cash consideration of £1,993 million net of cash acquired and including £326 million of debt repaid on acquisition. The purchase price of £2,219 million (including contingent cash consideration of £152 million payable upon certain criteria being met by specified dates in the future) included £74 million of cash and cash equivalents, £1,513 million of intangible assets, £885 million of goodwill, representing the potential for additional growth from the combination of the Stiefel business and GSK's existing dermatology portfolio, and £253 million of other net liabilities. The purchase price includes potential obligations to make additional payments of up to \$300 million (£183 million) depending on the future performance of certain products. These are provisional valuations and may change in the future. Stiefel Laboratories Inc. had a turnover of £547 million and a loss after tax (including restructuring costs) of £103 million for the year ended 31st December 2009, of which £248 million of turnover and £78 million of loss after tax (including restructuring costs) related to the period since acquisition and are included in the Group accounts. Since acquisition, Stiefel made an operating profit of £35 million before restructuring costs and intangible assets amortisation.

The new business will provide significant opportunities for both sales and cost synergies. Stiefel's products will benefit from GSK's global distribution and commercial organisations, particularly in markets such as Brazil, Russia, India, China and Japan. GSK's products will benefit from Stiefel's speciality sales force relationships and experienced management in dermatology.

Cost synergies for the new business are expected primarily from combining manufacturing and administrative functions. As previously reported, GSK expects to deliver annual pre-tax cost savings of up to £155 million by 2012 with restructuring costs of approximately £205 million, of which £71 million was charged in 2009 and the remainder will be incurred over the next two years. Excluding restructuring costs, the Stiefel acquisition resulted in a dilution of GSK's earnings per share of less than 1% in 2009 and is expected to result in an improvement of 1-2% in 2010.

U08350.SUB, DocName: 20-F, Doc: 1, Page: 149

CRC: 14915 EDGAR 2 Phone

#### 146

Notes to the financial statements

#### 38 Acquisitions and disposals continued

#### 2009

Stiefel Laboratories, Inc. continued

	Book value £m	Fair value adjustment £m	Fair value £m
Net assets acquired			
Intangible assets	274	1,239	1,513
Property, plant and equipment	111	_	111
Other assets including cash and cash equivalents	210	47	257
Deferred tax provision	35	(331)	(296)
Other liabilities	(251)	_	(251)
	379	955	1,334
Goodwill	-	885	885
Total consideration	379	1,840	2,219

#### ViiV Healthcare Limited

On 30th October 2009, GSK acquired Pfizer Inc.'s HIV business and combined it with its own HIV business to form ViiV Healthcare Limited, a sub-group owned 85% by GSK and 15% by Pfizer. The consideration given by GSK, representing 15% of the net value of GSK's HIV business, contingent consideration and transaction costs, was valued at £383 million. This was represented by £595 million of intangible assets, £172 million of deferred tax liability, £21 million of other net assets, £316 million increase in minority interests and £255 million of goodwill representing the economies of scale gained from the combination of the two businesses and the potential for growth of both partners' HIV products within ViiV Healthcare. These are provisional valuations and may change in the future. The minority interest represents Pfizer's interest in ViiV Healthcare including the right to preferential dividends based on the sales performance of certain products.

GSK has recognised an accounting gain of £296 million on this transaction arising on the disposal of a 15% interest in GSK's HIV business to Pfizer recorded at book value, in return for 85% of Pfizer's HIV business recorded at fair value.

The acquired Pfizer HIV business had a turnover of £89 million and a loss after tax of £39 million for the year, of which, after taking account of the transition status in various territories, £1 million of turnover and £23 million of loss after tax has been recognised in the Group accounts, including restructuring costs.

	Book value £m	Fair value adjustment £m	Fair value £m
Net assets acquired			
Intangible assets	13	582	595
Other assets including cash and cash equivalents	10	11	21
Deferred tax provision	_	(172)	(172)
	23	421	444
Minority interests	_	(316)	(316)
Goodwill	_	255	255
Total consideration	23	360	383
Consideration			
Fair value of assets contributed by GSK			328
Fair value of contingent equity contributed by GSK			37
Direct costs			18
Total consideration			383

[E/O]

CRC: 21518 EDGAR 2

#### Notes to the financial statements

#### 38 Acquisitions and disposals continued

#### 2009

#### Acquisitions continued

#### Laboratoire Pharmaceutique Algérien

On 10th November 2009, GSK acquired 100% of the share capital of the Algerian pharmaceutical, manufacturing and distribution group, Laboratoire Pharmaceutique Algérien, for a cash consideration of £26 million net of cash acquired. The purchase price of £29 million included £3 million of cash and cash equivalents, £35 million of goodwill, £15 million of other net liabilities, and a £6 million reduction in the value of an existing investment. These are provisional valuations and may change in the future. The goodwill reflects the potential for business synergies and further sales growth through the increase in GSK's market presence following the acquisition of an established market participant. This transaction has been accounted for by the purchase method of accounting. Laboratoire Pharmaceutique Algérien had a turnover of £61 million for the year ended 31st December 2009. The result for the year has not yet been determined but is estimated to be a loss of £25 million. Turnover of £6 million and £1 million of loss related to the period after acquisition are recorded in the Group accounts.

	Book value £m	Fair value adjustment £m	Fair value £m
Net assets acquired			
Property, plant and equipment	29	_	29
Cash and cash equivalents	3	_	3
Other liabilities	(44)	_	(44)
	(12)	_	(12)
Goodwill	_	35	35
Fair value loss arising on increased investment in LPA Distribution	_	6	6
Total consideration	(12)	41	29

#### NovaMin Technology Inc.

On 18th December 2009, GSK acquired 100% of the share capital of NovaMin Technology Inc., a privately held US company for a cash consideration of £87 million. The purchase price included £51 million of intangible assets, £53 million of goodwill and £17 million of net liabilities. These are provisional valuations and may change in the future. The company has a specialty oral care ingredient for the treatment of dentine hypersensitivity and the goodwill arising from the acquisition represents the potential for additional growth from the combination of the company's technology with specific GSK oral care products. This transaction has been accounted for by the purchase method of accounting. NovaMin Technology Inc. had a turnover of £0.1 million and a loss after tax of £0.5 million for the year, of which £nil of turnover and £nil of loss after tax related to the period since acquisition and are included in the Group accounts.

	Book value £m	Fair value adjustment £m	Fair value £m
Net assets acquired			
Intangible assets	1	50	51
Deferred tax provision	-	(17)	(17)
	1	33	34
Goodwill	-	53	53
Total consideration	1	86	87

If the above acquisitions had been made at the beginning of the year, it is estimated that Group turnover would have increased by £477 million for the year. As some of the acquisitions have been fully integrated into the GSK business it is not practicable to separately identify the impact of the acquisitions on the Group profit for the year.

Other acquisitions in the year include £16 million invested in Shionogi-GlaxoSmithKline Holdings, L.P., a joint venture in which the Group has a 50% share and £20 million invested in Shenzhen GlaxoSmithKline – Neptunus Biologicals Co., Ltd, an associate in which the Group has an initial 40% share.

Cash flows	Genelabs £m	BMS (Pakistan) £m	Certain businesses of UCB S.A. £m	AZ Tika £m	Stiefel Laboratories, Inc. £m	Laboratoire Pharmaceutique Algérien £m	NovaMin Technology Inc £m	Other £m	Total £m
Cash consideration	42	23	477	146	2,067	29	87	44	2,915
Cash and cash equivalents acquired	(12)	_	(5)	-	(74)	(3)	-	_	(94)
Net cash consideration	30	23	472	146	1,993	26	87	44	2,821
Contingent consideration	-	2			152				154
Net purchase consideration	30	25	472	146	2,145	26	87	44	2,975

U08350.SUB, DocName: 20-F, Doc: 1, Page: 151

CRC: 12678 EDGAR 2

#### 148

#### Notes to the financial statements

#### 38 Acquisitions and disposals continued

#### 2008

Acquisitions continued

#### Sirtris Pharmaceuticals Inc.

On 5th June 2008, the Group acquired 100% of the issued share capital of Sirtris Pharmaceuticals Inc., a biopharmaceutical company based in Massachusetts, USA for a cash consideration of £376 million. The company is focused on discovering and developing proprietary, orally available, small molecule drugs with the potential to treat diseases associated with ageing, including metabolic diseases such as Type 2 diabetes. Sirtris' drug candidates are designed to mimic certain beneficial health effects of calorie restriction by activation of sirtuins, a recently discovered class of enzymes that Sirtris believes control the ageing process. This transaction has been accounted for by the purchase method of accounting. The goodwill arising on the acquisition reflects the potential for enabling GSK to enhance its metabolic, neurology, and immuno-inflammation research efforts by establishing a world-leading presence in the sirtuin field, aided by the existence in the company of a highly experienced development team that encompasses all aspects of sirtuin biology. Sirtris Pharmaceuticals Inc. had a turnover of £nil and a loss after tax of £25 million for the year, of which £nil of turnover and £14 million of loss after tax related to the period since acquisition and are included in the Group accounts.

	Book value £m	Fair value adjustment £m	Fair value £m
Net assets acquired			
Intangible assets	_	106	106
Property, plant and equipment	2	_	2
Other assets including cash and cash equivalents	86	-	86
Deferred tax provision	-	(21)	(21)
Other liabilities	(39)		(39)
	49	85	134
Goodwill	_	242	242
Total consideration	49	327	376

#### Bristol Myers Squibb (Egypt)

On 14th October 2008, the Group acquired the Egyptian mature products business of Bristol Myers Squibb (BMS) for a cash consideration of £140 million of this amount £10 million is deferred with payment being made when alternative supply arrangements are established. The Group acquired 20 branded products that occupy leading market positions in four therapeutic disease areas in Egypt, including *Duricef* (antibiotic); *Capozide* and *Capoten* (ACE inhibitors); *Theragran-H* (iron supplement) and *Kenacomb* (topical steroid). Total sales of this combined mature products pharmaceuticals business in 2007 were \$48.5 million. The Group will also take ownership of BMS's high quality manufacturing facility in Giza (Greater Cairo) that will continue to supply the acquired products. The Group will have the ability to export generic versions of the acquired products to markets outside of Egypt, thereby creating a further opportunity to drive sales growth in the Middle East and North Africa region and this fact is reflected in the goodwill arising on the acquisition. The business had a turnover of £25 million and a profit after tax of £4 million for the year, of which £4 million of turnover and £0.2 million of profit after tax are related to the period since acquisition and are included in the Group accounts.

	Book value £m	Fair value adjustment £m	Fair value £m
Net assets acquired			
Intangible assets	_	65	65
Property, plant and equipment	9	9	18
Inventory	5	_	5
	14	74	88
Goodwill	-	52	52
Total consideration	14	126	140

# Notes to the financial statements

#### 38 Acquisitions and disposals continued

If Sirtris and BMS (Egypt) had been acquired at the beginning of 2008, combined Group turnover for the year would have been £24,373 million and combined Group profit for the year would have been £4,705 million.

CRC: 7507

EDGAR 2

Cash flows	Sirtris £m	BMS (Egypt) £m	Euclid SR Partners LP £m	Shionogi- GlaxoSmithKline Holdings, L.P. £m	Other £m	Total £m
Cash consideration	376	130	2	6	1	515
Cash and cash equivalents acquired	(52)	-	_			(52)
Net cash payment on acquisitions	324	130	2	6	1	463

Phone

Euclid SR Partners, LP

During 2008, an additional £2 million was invested in Euclid SR Partners, LP, an associate in which the Group has a 38.6% share.

#### Shionogi-GlaxoSmithKline Holdings, L.P.

During 2008, an additional £6 million was invested in Shionogi-GlaxoSmithKline Holdings, L.P., a joint venture in which the Group has a 50% share.

#### 2007

### Acquisitions

#### Reliant Pharmaceuticals Inc.

On 18th December 2007, the Group acquired 100% of the issued share capital of Reliant Pharmaceuticals Inc., a pharmaceutical company based in the USA for a cash consideration of £814 million. The company specialises in the development and marketing of speciality medicines to combat heart disease which includes the US rights to *Lovaza*, a treatment for adult patients with very high levels of triglycerides. This transaction has been accounted for by the purchase method of accounting. The goodwill arising on the acquisition reflects the potential for product growth throughout the USA and Puerto Rico and the expected synergies for the Group. Reliant Pharmaceuticals Inc. had a turnover of £276 million and a profit after tax of £8 million for the year, of which £8 million of turnover and £1 million of profit after tax related to the period since acquisition and are included in the Group accounts.

	Book value £m	Fair value adjustment £m	Fair value £m
Net assets acquired		~~~~	2
Intangible assets	13	600	613
Property, plant and equipment	2	4	6
Other assets including cash and cash equivalents	80	16	96
Deferred tax provision	_	(175)	(175)
Other liabilities	(75)	(1)	(76)
	20	444	464
Goodwill	_	350	350
Total consideration	20	794	814

GSK Annual Report 2009

[E/O]

[E/O]

U08350.SUB, DocName: 20-F, Doc: 1, Page: 153

CRC: 41162 EDGAR 2

#### 150

#### Notes to the financial statements

#### 38 Acquisitions and disposals continued

#### **Domantis Limited**

On 5th January 2007, the Group acquired 100% of the issued share capital of Domantis Limited, a drug discovery company based in the UK for a cash consideration of £234 million. The company is developing the next generation of antibody therapies. This transaction has been accounted for by the purchase method of accounting. The goodwill arising on the acquisition reflects the potential for combining the world-leading technology of Domantis with the development programme already in place within GSK to put the Group at the forefront of biotechnology. Domantis Limited had a turnover of £nil and a loss after tax of £10 million for the year, of which £nil of turnover and £9 million of loss after tax related to the period since acquisition and are included in the Group accounts.

	Book value £m	Fair value adjustment £m	Fair value £m
Net assets acquired			
Intangible assets	_	51	51
Property, plant and equipment	1	_	1
Other assets including cash and cash equivalents	19	_	19
Deferred tax provision	_	(14)	(14)
Other liabilities	(4)		(4)
	16	37	53
Goodwill	_	181	181
Total consideration	16	218	234

#### Praecis Pharmaceuticals Inc.

On 16th February 2007, the Group acquired 100% of the issued share capital of Praecis Pharmaceuticals, Inc., a biopharmaceutical company based in the USA, for a cash consideration of £39 million. The company has developed a more efficient method of identifying drug leads targeting human disease using proprietary technology. This transaction has been accounted for by the purchase method of accounting. Praecis Pharmaceuticals Inc. had a turnover of £nil and a loss after tax of £11 million for the year, of which £nil of turnover and £9 million of loss after tax related to the period since acquisition and are included in the Group accounts.

			Book value £m	Fair value adjustment £m	Fair value £m
Net assets acquired					
Intangible assets			_	7	7
Property, plant and equipment			1	_	1
Other assets including cash and cash equivalents			25	_	25
Deferred tax asset			_	10	10
Other liabilities			(6)	_	(6)
			20	17	37
Goodwill			_	2	2
Total consideration			20	19	39
Cash flows	Reliant £m	Domantis £m	Praecis £m	Other £m	Total £m
Cash consideration	814	234	39	1	1,088
Cash and cash equivalents acquired	(20)	(16)	(24)	-	(60)
Net cash payment on acquisitions	794	218	15	1	1,028

If Reliant, Domantis and Praecis had been acquired at the beginning of the year, combined Group turnover for the year would have been £22,984 million and combined Group profit for the year would have been £5,314 million.

[E/O]

U08350.SUB, DocName: 20-F, Doc: 1, Page: 154

CRC: 15050 EDGAR 2

#### Notes to the financial statements

#### **39 Commitments**

Contractual obligations and commitments	2009 £m	2008 £m
Contracted for but not provided in the financial statements:		
Intangible assets	12,280	13,048
Property, plant and equipment	416	489
Investments	86	56
Purchase commitments	82	145
Business combinations	-	227
Pensions	1,460	597
Other commitments	52	46
Interest on loans	10,733	11,868
Finance lease charges	16	18
	25,125	26,494

The commitments related to intangible assets include milestone payments, which are dependent on successful clinical development or on meeting specified sales targets, and which represent the maximum that would be paid if all milestones, however unlikely, are achieved. The amounts are not risk-adjusted or discounted. As the majority of the intangible commitments are denominated in US dollars, the weakening of foreign currencies during the year has led to an decrease in the commitments reported above. A number of commitments were made in 2009 under licensing and other agreements, including arrangements with Chroma Therapeutics Limited, Concert Pharmaceuticals, Inc., Idenix Pharmaceuticals, Inc., Prosensa B.V. and Seattle Genetics, Inc.

In 2009, GSK reached an agreement with the trustees of the UK pension schemes to make additional contributions to eliminate the pension deficit identified at the 31st December 2008 actuarial funding valuation. The table above shows this commitment, but excludes the normal ongoing annual funding requirement of approximately £150 million.

The Group also has other commitments which principally relate to revenue payments to be made under licences and other alliances.

Commitments in respect of future interest payable on loans are disclosed before taking into account the effect of interest rate swaps.

Commitments under non-cancellable operating leases	09 m	2008 £m
Rental payments due within one year 11	1	140
Rental payments due between one and two years 7	2	109
Rental payments due between two and three years 5	50	76
Rental payments due between three and four years 2	:1	54
Rental payments due between four and five years 1	4	22
Rental payments due after five years 6	9	47
Total commitments under non-cancellable operating leases 33	7	448

#### 40 Post balance sheet events

On 17th February 2010, GSK received a Complete Response letter from the FDA regarding the new drug application for *Horizant* Extended Release tablets for restless legs syndrome. The letter indicated that questions remained that precluded the approval of *Horizant* for restless legs syndrome at that time. GSK is evaluating the letter and considering the appropriate next steps. The Group's intangible assets include £85 million in relation to this compound. It is not yet possible to determine the amount, if any, of any impairment that may be recorded in future periods, pending completion of a full analysis of the situation.

[E/O]

U08350.SUB, DocName: 20-F, Doc: 1, Page: 155



#### 152

#### Notes to the financial statements

**41 Financial instruments and related disclosures** GlaxoSmithKline plc reports in Sterling and pays dividends out of Sterling profits. The role of Corporate Treasury is to manage and monitor our external and internal funding requirements and financial risks in support of our strategic objectives. Treasury activities are governed by policies and procedures approved by the Board of Directors, most recently on 1st October 2009.

A Treasury Management Group (TMG) chaired by our Chief Financial Officer, meets on a monthly basis to review treasury activities. Its members receive management information relating to treasury activities. Our internal auditors review the Treasury internal control environment regularly.

GSK uses a variety of financial instruments to finance its operations and derivative financial instruments to manage risks from these operations. These derivatives, principally comprising forward foreign currency contracts, interest rate and currency swaps, are used to swap borrowings and liquid assets into currencies required for Group purposes and to manage exposure to funding risks from changes in foreign exchange rates and interest rates.

GSK does not hold or issue derivatives for speculative purposes and our Treasury policies specifically prohibit such activity. All transactions in financial instruments are undertaken to manage the risks arising from underlying business activities, not for speculation.

#### Capital management

We manage our capital to ensure that entities in the Group are able to operate as going concerns and to optimise return to shareholders through an appropriate balance of debt and equity. The Board reviews the Group's dividend policy and funding requirements annually.

The capital structure of the Group consists of net debt (see Note 32, 'Net debt') and shareholders' equity (see 'Consolidated statement of changes in equity' on page 97).

We continue to expect investment opportunities to arise that will allow the Group to invest in support of its strategic priorities. To ensure we have sufficient flexibility to take advantage of these opportunities we do not currently expect to make significant share repurchases in 2010. Investment opportunities will continue to be assessed against strict financial criteria.

GSK operates on a global basis, primarily through subsidiary companies established in the markets in which we trade. With significant levels of patent or trademark protection, our pharmaceutical products compete largely on product efficacy or differentiation rather than on price.

Selling margins are sufficient to cover normal operating costs and our operations are cash generative.

Operating cash flow is used to fund investment in research and development of new products. It is also used to make the routine outflows of capital expenditure, tax, dividends, repayment of maturing debt and, to the extent determined by the Board, share repurchases.

Our policy is to borrow centrally, using a variety of capital market issues and borrowing facilities, to meet anticipated funding requirements.

GSK Annual Report 2009

These borrowings, together with cash generated from operations, are on-lent, contributed as equity to certain subsidiaries or used to pay dividends and make acquisitions. GSK did not make any share repurchases in 2009.

Total capital (equity and net debt) of the Group has increased from £18,491 million in 2008 to £20,186 million in 2009. The increase of £1,695 million principally represents the retained profit for the year offset by actuarial losses on defined benefit pension plans and a reduction in net debt. Net debt reduced compared with 2008 primarily as a consequence of GSK's decision to suspend share repurchases in 2009. The Group's positive cash generation along with the issuance of a €1.6 billion bond under our EMTN programme and \$1 billion of commercial paper was sufficient to repay maturing short-term debt and finance the Group's overall cash position at 31st December 2009.

#### Liquidity risk

We manage our net borrowing requirements through a portfolio of long-term borrowings, including bonds, together with short-term finance under the US\$10 billion commercial paper programme. The commercial paper programme is backed by \$3.9 billion of committed facilities. The facilities were last renewed in October 2009. We consider this level of committed facilities to be adequate given our current cash holdings. For further information on these facilities, please refer to Note 32 to the financial statements, 'Net debt'. We also benefit from strong positive cash flow from operating units.

We have a European Medium Term Note programme of £15 billion. At 31st December 2009, we had £8.5 billion of notes in issue under this programme. We also have a US shelf registration statement. At 31st December 2009, we had \$11 billion (£6.9 billion) of notes in issue under this programme. The TMG monitors the cash flow forecast on a monthly basis.

The long-term borrowings mature at dates between 2012 and 2042. Our long-term debt ratings have remained stable since February 2008. Currently we are rated A+ stable outlook by Standard and Poor's and A1 stable outlook by Moody's. Our short-term debt ratings are A-1 and P-1 with Standard and Poor's and Moody's respectively.

As well as our committed facilities we also had substantial cash and liquid investments, which amounted to £6.8 billion at 31st December 2009. We also benefit from strong positive cash flow from operating units.

[E/O]

U08350.SUB, DocName: 20-F, Doc: 1, Page: 156

CRC: 32646 EDGAR 2

#### Notes to the financial statements

#### 41 Financial instruments and related disclosures continued

#### Market risk

#### Interest rate risk management

The policy on interest rate risk management limits the amount of floating interest payments to a prescribed percentage of trading profit.

We use an interest rate swap to redenominate one of our external borrowings into the interest rate coupon required by GSK. The duration of this swap matches the duration of the principal instrument. Interest rate derivative instruments are accounted for as fair value or cash flow hedges of the relevant assets or liabilities.

#### Foreign exchange risk management

Foreign currency transaction exposures arising on internal and external trade flows are not hedged. The exposure of overseas operating subsidiaries to transaction risk is minimised by matching local currency income with local currency costs. For this purpose, our internal trading transactions are matched centrally and we manage intercompany payment terms to reduce foreign currency risk. Exceptional foreign currency cash flows are hedged selectively under the management of Corporate Treasury. We manage the cash surpluses or borrowing requirements of subsidiary companies centrally using forward contracts to hedge future repayments back into the originating currency.

We seek to denominate borrowings in the currencies of our principal assets and cash flows. These are primarily denominated in US dollars, Euros and Sterling. Certain borrowings are swapped into other currencies as required. Borrowings denominated in, or swapped into, foreign currencies that match investments in overseas Group assets may be treated as a hedge against the relevant assets. Forward contracts are also used in major currencies to reduce our exposure to our investment in overseas Group assets (see 'Net investment hedges' section of this note for further details). The TMG reviews the ratio of borrowings to assets for major currencies monthly.

#### Credit risk

The Group considers its maximum credit risk to be £13,434 million (2008 – £13,265 million) which is the total of the Group's financial assets with the exception of 'Other investments' which do not bear credit risk. See page 155 for details on the Group's total financial assets.

GSK's greatest concentration of credit risk is £1.3 billion (2008 – £1.9 billion) invested in US Treasury and Treasury repo only money market funds which bear credit exposure to the US Government.

#### Treasury-related credit risk

In 2009, credit risk remained high during the global credit crisis. GSK has continued to maintain its conservative approach to counterparty risk throughout this period. A report on relationship banks and their credit ratings is presented annually to the TMG for approval.

The aggregate credit risk in respect of financial instruments the Group may have with one counterparty is limited by reference to the long-term credit ratings assigned for that counterparty by Moody's and Standard and Poor's. The table below sets out the credit ratings of counterparties for liquid investments, cash and cash equivalents and derivatives. The gross asset position on each derivative contract is considered for the purpose of this table, though, under the ISDA contracts, the amount at risk is the net asset position with each counterparty.

					Cre	dit rating of	counterparty	
2009	Aaa/AAA £m	Aa2/AA £m	Aa3/AA- £m	A1/A+ £m	A2/A £m	Baa2/BBB £m	Baa3/BBB- £m	Total £m
Bank balances and deposits	793	1,385	1,359	1,467	102	27	73	5,206
US Treasury and Treasury repo only money market funds	1,305	_	-	_	_	_	_	1,305
Corporate debt instruments		-	10	_	_	-	_	10
Government securities	237	-	_	43	-	-	12	292
3rd party financial derivatives	_	48	32	106	-	-	_	186
Total	2,335	1,433	1,401	1,616	102	27	85	6,999
					0.10	dit rating of	o o unto mo utu	

					Cre	dit rating of o	counterparty	
2008	Aaa/AAA £m	Aa2/AA £m	Aa3/AA- £m	A1/A+ £m	A2/A £m	Baa2/BBB £m	Baa3/BBB- £m	Total £m
Bank balances and deposits	64	1,025	646	1,981	32	-	27	3,775
US Treasury and Treasury repo only money market funds	1,852	-	-	-	_	-	-	1,852
Corporate debt instruments	_	-	75	_	_	-	_	75
Government securities	231	-	_	49	_	-	32	312
3rd party financial derivatives	-	160	210	540	-	-	-	910
Total	2,147	1,185	931	2,570	32	-	59	6,924

The credit ratings in the above tables are as assigned by Moody's Investor Services and Standard and Poor's respectively. Where the opinion of the two rating agencies differ, GSK assigns the lower rating of the two to the counterparty. Where local rating agency data is the only source available, the ratings are converted to global ratings equivalent to those of Moody's Investor Services or Standard and Poor's using published conversion tables. 2008 figures have been restated to reflect equivalent global or sovereign ratings where appropriate rather than those of local ratings providers.

GSK Annual Report 2009

[E/O]

U08350.SUB, DocName: 20-F, Doc: 1, Page: 157

#### 154

#### Notes to the financial statements

# 41 Financial instruments and related disclosures continued

Our centrally managed cash reserves amounted to £4.9 billion at 31st December 2009, all available within 3 months. The Group invests centrally managed liquid assets in bank deposits, AAA/Aaa rated US Treasuries and US Treasury repo only money market funds, short term corporate debt instruments with a minimum short-term credit rating of A-1/P1 and bank deposits.

Global counterparty limits are assigned to each of GSK's banking and investment counterparties based on long-term credit ratings from Moody's and Standard and Poor's. Corporate Treasury's usage of these limits is monitored daily by a Corporate Compliance Officer (CCO) who operates independently of Corporate Treasury. Any breach of these limits would be reported to the CFO immediately. The CCO also monitors the credit rating of these counterparties and, when changes in ratings occur, notifies Corporate Treasury so that changes can be made to investment levels or authority limits as appropriate.

#### Wholesale and retail credit risk

In the USA, in line with other pharmaceutical companies, the Group sells its products through a small number of wholesalers in addition to hospitals, pharmacies, physicians and other groups. Sales to the three largest wholesalers amount to approximately 85% of the Group's US pharmaceutical sales. At 31st December 2009, the Group had trade receivables due from these three wholesalers totalling £867 million ( $2008 - \pounds1,067$  million). The Group is exposed to a concentration of credit risk in respect of these wholesalers such that, if one or more of them encounters financial difficulty, it could materially and adversely affect the Group's financial results.

The Group's credit risk monitoring activities relating to these wholesalers includes review of their quarterly financial information and Standard & Poor's credit ratings, development of GSK internal risk ratings, and establishment and periodic review of credit limits. However, the Group believes there is no further credit risk provision required in excess of the normal provision for bad and doubtful debts (see Note 24, 'Trade and other receivables'). Outside the USA no customer accounts for more than 5% of the trade receivables balance.

#### Fair value of financial assets and liabilities

The table on page 155 presents the carrying amounts and the fair values of the Group's financial assets and liabilities at 31st December 2009 and 31st December 2008.

The fair values of the financial assets and liabilities are included at the amount at which the instrument could be exchanged in a current transaction between willing parties, other than in a forced or liquidation sale.

GSK Annual Report 2009

The following methods and assumptions were used to estimate the fair values:

- Cash and cash equivalents approximates to the carrying amount
- Liquid investments based on quoted market prices in the case of marketable securities; based on principal amounts in the case of non-marketable securities because of their short repricing periods
- Other investments investments traded in an active market determined by reference to the relevant stock exchange quoted bid price; other investments determined by reference to the current market value of similar instruments or by reference to the discounted cash flows of the underlying net assets
- Short-term loans and overdrafts approximates to the carrying amount because of the short maturity of these instruments
- Long-term loans based on quoted market prices in the case of the Eurobonds and other fixed rate borrowings; approximates to the carrying amount in the case of floating rate bank loans and other loans
- Forward exchange contracts based on market data and exchange rates at the balance sheet date
- Currency swaps based on market data at the balance sheet date
- Interest rate swaps based on the net present value of discounted cash flows
- Receivables and payables approximates to the carrying amount
- Lease obligations approximates to the carrying amount.

#### Fair value of investments in GSK shares

At 31st December 2009, the Employee Share Ownership Plan (ESOP) Trusts held GSK shares with a carrying value of £1,138 million ( $2008 - \pounds1,445$  million) with a fair value of £1,554 million ( $2008 - \pounds1,657$  million) based on quoted market price. The shares represent purchases by the ESOP Trusts to satisfy future exercises of options and awards under employee incentive schemes. The carrying value, which is the lower of cost or expected proceeds, of these shares has been recognised as a deduction from other reserves. At 31st December 2009, GSK held Treasury shares at a cost of  $\pounds6,286$  million ( $2008 - \pounds6,286$  million) which has been deducted from retained earnings.

#### Committed facilities

The Group has committed facilities to back up the commercial paper programme of \$3.9 billion ( $\pounds$ 2.4 billion) (2008 – \$3.9 billion ( $\pounds$ 2.7 billion)) of 364 days duration, renewable annually. At 31st December 2009, undrawn committed facilities totalled \$3.9 billion ( $\pounds$ 2.4 billion) (2008 – \$3.9 billion ( $\pounds$ 2.7 billion)).

[E/O]

U08350.SUB, DocName: 20-F, Doc: 1, Page: 158

CRC: 61307 EDGAR 2

Notes to the financial statements

#### 41 Financial instruments and related disclosures continued

		2009		2008
_	Carrying	Fair	Carrying	Fair
	value £m	value £m	value £m	value £m
Cash and cash equivalents	6,545	6,545	5,623	5,623
Available-for-sale investments:				
Liquid investments:				
– Government bonds	254	254	299	299
– other	14	14	92	92
Total liquid investments	268	268	391	391
Other investments	454	454	478	478
Loans and receivables:				
Trade and other receivables and Other non-current				
assets in scope of IAS 39	6,424	6,424	6,288	6,288
Held-for-trading financial assets:				
Derivatives designated as accounting hedges	104	104	111	111
Other derivatives	93	93	852	852
Total financial assets	13,888	13,888	13,743	13,743
Financial liabilities measured at amortised cost:				
Borrowings:				
<ul> <li>bonds in a designated hedging relationship</li> </ul>	(6,139)	(6,499)	(5,693)	(5,813)
– other bonds	(9,178)	(9,864)	(9,919)	(10,214)
- commercial paper	(621)	(621)	_	-
<ul> <li>bank loans and overdrafts</li> </ul>	(182)	(182)	(427)	(427)
<ul> <li>other loans and private financing</li> </ul>	(7)	(7)	(12)	(12)
<ul> <li>obligations under finance leases</li> </ul>	(130)	(130)	(136)	(136)
Total borrowings	(16,257)	(17,303)	(16,187)	(16,602)
Trade and other payables and Other non-current				
liabilities in scope of IAS 39	(6,051)	(6,051)	(5,452)	(5,452)
Held-for-trading financial liabilities:				
Derivatives designated as accounting hedges	(55)	(55)	(638)	(638)
Other derivatives	(113)	(113)	(116)	(116)
Total financial liabilities	(22,476)	(23,522)	(22,393)	(22,808)
Net financial assets and financial liabilities	(8,588)	(9,634)	(8,650)	(9,065)

GSK Annual Report 2009

[E/O]

U08350.SUB, DocName: 20-F, Doc: 1, Page: 159

CRC: 4354 EDGAR 2 Phone

#### 156

Notes to the financial statements

#### 41 Financial instruments and related disclosures continued

The following tables categorise the Group's financial assets and liabilities held at fair value by the valuation methodology applied in determining their fair value. Where possible, quoted prices in active markets are used (Level 1). Where such prices are not available, the asset or liability is classified as Level 2, provided all significant inputs to the valuation model used are based on observable market data. If one or more of the significant inputs to the valuation model is not based on observable market data, the instrument is classified as Level 3.

Financial assets at fair value

At 31st December 2009	Level 1 £m	Level 2 £m	Level 3 £m	Total £m
Held-for-trading financial assets				
Derivatives designated as accounting hedges	_	104	_	104
Other derivatives	-	93	_	93
Available-for-sale financial assets				
Liquid investments	249	19	_	268
Other investments	245	_	209	454
	494	216	209	919
Financial liabilities at fair value				
At 31st December 2009	Level 1 £m	Level 2 £m	Level 3 £m	Total £m
Held-for-trading financial liabilities	2.11	2,111	2	2.11
Derivatives designated as accounting hedges	_	(55)	_	(55)
Other derivatives	_	(113)	_	(113)
		(168)	_	(168)

Movements in the year for financial instruments measured using Level 3 valuation methods are presented below:

	Other
	investments £m
At 1st January 2009	159
Losses recognised in profit or loss	(11)
Gains recognised in other comprehensive income	1
Additions	81
Disposals	(4)
Transfers to/from Level 3	-
Exchange	(17)
At 31st December 2009	209
	2009 £m
Losses relating to Level 3 financial assets included in Other operating	
income which are attributable to assets held at the end of the year	(11)

 $\underbrace{ \begin{array}{cccc} 020-7551-5000 & \text{Operator: BOL00010T} & \text{Date: $1$-MAR-2010 11:44:50.90} \\ \textbf{BOT U08350} & \textbf{160.00.00.00} & \textbf{0/2} \\ \end{array} } } \\ \end{array} } \\$ [E/O] CRC: 8291 U08350.SUB, DocName: 20-F, Doc: 1, Page: 160 EDGAR 2 Notes to the financial statements 41 Financial instruments and related disclosures continued Trade and other receivables and other non-current assets in scope of IAS 39 The following table reconciles financial assets within Trade and other receivables and Other non-current assets which fall within the scope of IAS 39 to the relevant balance sheet amounts. The financial assets are predominantly non-interest earning. Other assets include tax receivables, pension surplus balances and prepayments, which are outside the scope of IAS 39. 2009 2008 £m £m 6,265 Trade and other receivables (Note 24) 6.492 Other non-current assets (Note 22) 583 579 7,075 6,844 Analysed as: Financial assets in scope of IAS 39 6,424 6,288 Other assets 651 556 7,075 6,844 The following table shows the age of such financial assets which are past due and for which no provision for bad or doubtful debts has been made: 2009 2008

	2009	2000
	£m	£m
Past due by 1–30 days	262	310
Past due by 31–90 days	105	154
Past due by 91–180 days	60	115
Past due by 181–365 days	54	89
Past due by more than 365 days	78	117
	559	785

Amounts past due by greater than 90 days total £192 million (2008 - £321 million). Of this balance £132 million (2008 - £227 million) relates to receivables due from state hospital authorities in certain European countries. Given the profile of our customers, including large wholesalers and government backed agencies, no further credit risk has been identified with the trade receivables not past due other than those balances for which an allowance has been made.

#### Trade and other payables and other non-current liabilities in scope of IAS 39

The following table reconciles financial liabilities within Trade and other payables and Other non-current liabilities which fall within the scope of IAS 39 to the relevant balance sheet amounts. The financial liabilities are predominantly non-interest bearing. Accrued wages and salaries are included within financial liabilities. Other liabilities include payments on account and tax and social security payables, which are outside the scope of IAS 39.

	2009 £m	2008 £m
Trade and other payables (Note 27) Other non-current liabilities (Note 30)	(6,772) (605)	(6,075) (427)
	(7,377)	(6,502)

Analysed as:		
Financial liabilities in scope of IAS 39	(6,051)	(5,452)
Other liabilities	(1,326)	(1,050)
	(7,377)	(6,502)

GSK Annual Report 2009

[E/O]

U08350.SUB, DocName: 20-F, Doc: 1, Page: 161

#### 158

Notes to the financial statements

#### 41 Financial instruments and related disclosures continued

#### Debt interest rate repricing table

The following table sets out the exposure of the Group to interest rates on debt before and after the effect of interest rate swaps. The maturity analysis of fixed rate debt is stated by contractual maturity and of floating rate debt by interest rate repricing dates. For the purpose of this table, debt is defined as all classes of borrowings other than obligations under finance leases.

			2009			2008
		Effect of interest			Effect of interest	
	Debt £m	rate swaps £m	Total £m	Debt £m	rate swaps £m	Total £m
Floating and fixed rate debt less than one year	(1,431)	(990)	(2,421)	(901)	(1,146)	(2,047)
Between one and two years	-	-	_	(703)	_	(703)
Between two and three years	(2,647)	-	(2,647)	-	_	_
Between three and four years	(1,548)	-	(1,548)	(2,872)	_	(2,872)
Between four and five years	(990)	990	_	(1,728)	_	(1,728)
Between five and ten years	(4,205)	-	(4,205)	(4,240)	1,146	(3,094)
Greater than ten years	(5,306)	-	(5,306)	(5,597)	-	(5,597)
Total	(16,127)	-	(16,127)	(16,041)	-	(16,041)
Original issuance profile:						
Fixed rate interest	(14,696)	990	(13,706)	(14,922)	1,146	(13,776)
Floating rate interest	(1,430)	(990)	(2,420)	(1,119)	(1,146)	(2,265)
Total interest bearing	(16,126)	_	(16,126)	(16,041)	-	(16,041)
Non-interest bearing	(1)		(1)	(10)	_	(10)
	(16,127)	_	(16,127)	(16,051)	_	(16,051)

#### Sensitivity analysis

The sensitivity analysis has been prepared on the assumption that the amount of net debt, the ratio of fixed to floating interest rates of the debt and derivatives portfolio and the proportion of financial instruments in foreign currencies are all constant and on the basis of the hedge designations in place at 31st December.

Financial instruments affected by market risk include borrowings, deposits and derivative financial instruments. The following analyses are intended to illustrate the sensitivity of such financial instruments to changes in relevant foreign exchange and interest rates.

#### Foreign exchange sensitivity

The table below shows the Group's sensitivity to foreign exchange rates on its US dollar, Euro and Yen financial instruments excluding obligations under finance leases and certain non-derivative financial instruments not in net debt and which do not present a material exposure. These three currencies are the major foreign currencies in which GSK's financial instruments are denominated. GSK has considered movements in these currencies over the last three years and has concluded that a 20% movement in rates is a reasonable benchmark. In this table, financial instruments are only considered sensitive to foreign exchange rates where they are not in the functional currency of the entity that holds them. Intercompany loans which are fully hedged to maturity with a currency swap have been excluded from this analysis.

		2009		2008
	Increase/(decrease)	Reduction	Increase/(decrease)	Reduction
	in income	in equity	in income	in equity
	£m	£m	£m	£m
20% appreciation of the US dollar	251	755	210	991
20% appreciation of the Euro	8	1,779	(20)	1,760
20% appreciation of the Yen	-	45	1	52

A 20% depreciation of the stated currencies would have an equal and opposite effect. The movements in the income statement relate primarily to hedging instruments for US dollar legal provisions, and to trade payables and trade receivables. Whilst the hedging instruments provide economic hedges, the related provisions are not financial instruments and therefore are not included in the table above. The combined sensitivity of these hedging instruments and the provisions would be insignificant if the provisions were included. The movements in equity relate to foreign exchange positions used to hedge Group assets denominated in US dollar, Euro and Yen. Therefore, a depreciation on the currency swap would give rise to a corresponding appreciation on the Group asset. Foreign exchange sensitivity on Group assets other than financial instruments is not included above.

Notes to the financial statements

U08350.SUB, DocName: 20-F, Doc: 1, Page: 162

### 41 Financial instruments and related disclosures continued

BOWNE INTEGRATED TYPESETTING SYSTEM Site: BOWNE OF LONDON Name: GLAXOSMITHKLINE

[E/O]

CRC: 18011

EDGAR 2

#### Interest rate sensitivity

The table below shows the Group's sensitivity to interest rates on its floating rate Sterling, US dollar and Euro financial instruments, being the currencies in which GSK has historically issued debt and held investments. GSK has considered movements in these interest rates over the last three years and has concluded that a 2% increase is a reasonable benchmark. Debt with a maturity of less than one year is floating rate for this calculation. A 2% movement in interest rates is not deemed to have a material effect on equity.

Phone

	2009 Increase/(decrease) in income	2008 Increase/(decrease) in income £m
2% increase in Sterling interest rates	<u>£m</u> (2)	16
2% increase in US dollar interest rates 2% increase in Euro interest rates	38 18	13 4

These interest rates could not be decreased by 2% as they are currently less than 1.0%. The maximum increase/(decrease) in income would therefore be limited to £1 million, (£4 million) and (£2 million) for Sterling, US Dollar and Euro interest rates respectively (2008 – (£16 million), (£1 million) and (£4 million)). Interest rate movements on obligations under finance leases, foreign currency derivatives, trade payables, trade receivables and other financial instruments not in net debt do not present a material exposure to the Group's balance sheet based on a 2% increase or decrease in these interest rates.

### Contractual cash flows for non-derivative financial liabilities and derivative instruments

The following is an analysis of the anticipated contractual cash flows including interest payable for the Group's non-derivative financial liabilities on an undiscounted basis. For the purpose of this table, debt is defined as all classes of borrowings except for obligations under finance leases. Interest is calculated based on debt held at 31st December without taking account of future issuance. Floating rate interest is estimated using the prevailing interest rate at the balance sheet date. Cash flows in foreign currencies are translated using spot rates at 31st December.

		Interest on	Obligations under finance	Finance charge on obligations under finance	Trade and other payables not	
At 31st December 2009	Debt £m	debt £m	leases £m	leases £m	in net debt £m	Total £m
Due in less than one year	(1,431)	(757)	(40)	(4)	(5,828)	(8,060)
Between one and two years	-	(753)	(32)	(6)	(161)	(952)
Between two and three years	(2,655)	(754)	(24)	(2)	(28)	(3,463)
Between three and four years	(1,553)	(594)	(14)	(2)	(14)	(2,177)
Between four and five years	(932)	(536)	(5)	(1)	(5)	(1,479)
Between five and ten years	(4,230)	(2,088)	(15)	(1)	(15)	(6,349)
Greater than ten years	(5,382)	(5,251)	_			(10,633)
Gross contractual cash flows	(16,183)	(10,733)	(130)	(16)	(6,051)	(33,113)

At 31st December 2008	Debt £m	Interest on debt £m	Obligations under finance leases £m	Finance charge on obligations under finance leases £m	Trade and other payables not in net debt £m	Total £m
Due in less than one year	(907)	(790)	(48)	(5)	(5,246)	(6,996)
Between one and two years	(704)	(767)	(35)	(4)	(68)	(1,578)
Between two and three years	_	(757)	(27)	(3)	(25)	(812)
Between three and four years	(2,885)	(757)	(14)	(2)	(32)	(3,690)
Between four and five years	(1,736)	(582)	(4)	(2)	(5)	(2,329)
Between five and ten years	(4,156)	(2,373)	(8)	(2)	(76)	(6,615)
Greater than ten years	(5,678)	(5,850)	_	_	_	(11,528)
Gross contractual cash flows	(16,066)	(11,876)	(136)	(18)	(5,452)	(33,548)

GSK Annual Report 2009

 $\underbrace{ \begin{array}{cccc} 020-7551-5000 & \text{Operator: BOL00010T} & \text{Date: $1$-MAR-2010 11:44:50.90} \\ \textbf{BOT U08350} & \textbf{162.00.00.00} & \textbf{0/3} \\ \end{array} } } \\ \end{array} } \\$ 

[E/O]

U08350.SUB, DocName: 20-F, Doc: 1, Page: 163

Phone

#### 160

#### Notes to the financial statements

#### 41 Financial instruments and related disclosures continued

The following table provides an analysis of the anticipated contractual cash flows for the Group's derivative instruments, excluding embedded derivatives and equity options which are not material, using undiscounted cash flows. Cash flows in foreign currencies are translated using spot rates at 31st December.

		2009		2008
	Receivables	Payables	Receivables	Payables
Less than one year	£m	£m (20, 00)	£m	£m
Less than one year	33,779	(33,606)	36,105	(37,738)
Between one and two years	124	(136)	184	(204)
Between two and three years	581	(593)	110	(120)
Between three and four years	42	(54)	521	(532)
Between four and five years	-	(6)	35	(46)
Greater than five years		_		(6)
Gross contractual cash flows	34,526	(34,395)	36,955	(38,646)

#### Derivative financial instruments and hedging programmes

The following table sets out the fair values of derivatives held by GSK.

_	Assets £m	2009 Fair value Liabilities £m	Assets £m	2008 Fair value Liabilities £m
Cash flow hedges – Cross currency swaps (principal amount – £nil (2008 - £481 million))	_	_		(37)
Fair value hedges – Interest rate swaps (principal amount – £932 million (2008 - £1,042 million))	68	_	107	_
Net investment hedges – Foreign exchange contracts (principal amount – £(7,756) million (2008 - £(12,848) million))	36	(55)	4	(601)
Derivatives designated as accounting hedges	104	(55)	111	(638)
Foreign exchange contracts (principal amount – £8,568 million (2008 - £12,093 million)) Embedded and other derivatives	89 4	(108) (5)	837 15	(108) (8)
Derivatives not designated as accounting hedges	93	(113)	852	(116)
Total derivative instruments	197	(168)	963	(754)
Analysed as: Current Non-current Total	129 68 197	(168)  (168)	856 107 963	(752) (2) (754)

[E/O]

U08350.SUB, DocName: 20-F, Doc: 1, Page: 164

CRC: 59385 EDGAR 2

#### Notes to the financial statements

# 41 Financial instruments and related disclosures continued

# Derivative financial instruments

The principal amount on foreign exchange contracts is calculated based on outstanding positions at the balance sheet date, calculated net by currency and buy/sell side position. The majority of contracts are for periods of 12 months or less.

At 31st December 2009, the Group held outstanding foreign exchange contracts consisting primarily of currency swaps with a total credit fair value of £19 million (2008 - £729 million debit) which represent hedges of inter-company loans and deposits, but are not designated as accounting hedges. Changes in fair value are taken to profit and loss in the period to offset the exchange gains and losses on the related inter-company lending and borrowing.

### Cash flow hedges

The Group had entered into two cross currency swaps and designated them as a cash flow hedge converting fixed Euro interest on Euro debt within the Group's Japanese subsidiary, payable annually, to fixed Yen payments. The bond and swaps matured on 3rd June 2009. The risk being hedged was the variability of cash flows arising from currency fluctuations. No ineffectiveness was recorded on the hedge. The amounts recognised in comprehensive income were reclassified to the income statement to offset the exchange gains or losses in the same period on the underlying bond as a result of revaluation at the relevant reporting date.

#### Fair value hedges

The Group has designated an interest rate swap as a fair value hedge. The risk being hedged is the variability of the fair value of the bond arising from interest rate fluctuations. Gains and losses on fair value hedges are disclosed in Note 12, 'Finance costs'.

#### Net investment hedges

Foreign exchange contracts have been designated as net investment hedges in respect of the foreign currency translation risk principally arising on consolidation of the Group's net investment in its US dollar, Euro and Yen foreign operations. In addition, Euro loan capital issued during 2009 of €1.6 billion, and €4.25 billion from previous years, has been designated as a monetary net investment hedge in respect of the foreign currency translation risk principally arising on consolidation of the Group's net investment in its Euro operations. Net investment hedge ineffectiveness is disclosed in Note 11, 'Finance income'.

#### 42 Employee share schemes

The Group operates share option schemes, whereby options are granted to employees to acquire shares or ADS in GlaxoSmithKline plc at the grant price, savings-related share option schemes and share award schemes. In addition, GSK operates the Performance Share Plan, whereby awards are granted to employees to acquire shares or ADS in GlaxoSmithKline plc at no cost, subject to the achievement by the Group of specified performance targets and the Share Value Plan, whereby awards are granted to employees to acquire shares or ADS in GlaxoSmithKline plc at no cost after a three year vesting period. The granting of restricted share awards has replaced the granting of options to certain employees as the cost of the scheme more readily equates to the potential gain to be made by the employee.

Grants under share option schemes are normally exercisable between three and ten years from the date of grant. Grants of restricted shares and share awards are normally exercisable at the end of the three year vesting/performance period. Grants under savings-related share option schemes are normally exercisable after three years' saving. Options under the share option schemes are granted at the market price ruling at the date of grant. In accordance with UK practice, the majority of options under the savings-related share option schemes are granted at a price 20% below the market price ruling at the date of grant. Share options awarded to the Directors and, with effect from the 2004 grant, the CET are subject to performance criteria.

[E/O]

U08350.SUB, DocName: 20-F, Doc: 1, Page: 165

CRC: 36353 EDGAR 2 Phone

#### 162

#### Notes to the financial statements

#### 42 Employee share schemes continued

#### Option pricing

For the purposes of valuing options and awards to arrive at the share based payment charge, the Black-Scholes option pricing model has been used. The assumptions used in the model for 2007, 2008 and 2009 are as follows:

	2009	2008	2007
Risk-free interest rate	1.4% – 2.9%	1.3% – 4.8%	4.7% – 5.3%
Dividend yield	5.2%	4.8%	4.0%
Volatility	23% – 29%	19% – 24%	17% – 25%
Expected lives of options granted under:			
Share option schemes	5 years	5 years	5 years
Savings-related share option and share award schemes	3-4 years	3 years	3 years
Weighted average share price for grants in the year:			
Ordinary Shares	£11.72	£11.59	£14.41
ADS	\$33.73	\$45.02	\$57.59

Volatility is determined based on the three and five year share price history where appropriate. The fair value of performance share plan grants take into account market conditions. Expected lives of options were determined based on weighted average historic exercises of options.

Options outstanding			nare option es – shares			nare option nes – ADS				ngs-related n schemes
	Number	Weighted	Weighted	Number	Weighted exercise	Weighted fair	Number		Weighted exercise	Weighted fair
	000	exercise price	fair value	000	price	value	000		price	value
At 1st January 2007	156,703	£15.22		88,431	\$48.02		8,173		£11.11	
Options granted	10,587	£14.82	£3.07	8,624	\$57.58	\$10.93	3,212		£10.50	£2.87
Options exercised	(9,863)	£12.10		(18,149)	\$44.27		(1,140)		£9.74	
Options lapsed	(8,386)	£15.64		(1,632)	\$50.90		(1,707)		£11.33	
At 31st December 2007	149,041	£15.38		77,274	\$49.91		8,538		£11.02	
Options granted	11,314	£11.50	£1.32	7,690	\$44.89	\$3.84	5,570		£9.51	£2.56
Options exercised	(2,198)	£11.84		(1,989)	\$42.18		(453)		£10.26	
Options lapsed	(21,602)	£16.52		(7,497)	\$53.13		(2,401)		£10.67	
At 31st December 2008	136,555	£14.93		75,478	\$49.29		11,254		£10.38	
Options granted	11,393	£11.76	£1.16	7,741	\$33.68	\$3.41	1,648		£9.72	£2.22
Options exercised	(2,660)	£11.80		(353)	\$37.03		(1,460)		£11.34	
Options lapsed	(21,269)	£17.18		(9,447)	\$55.64		(3,377)		£11.09	
At 31st December 2009	124,019	£14.32		73,419	\$46.88		8,065		£9.77	
Range of exercise prices	£10.76 -	– £19.40		\$33.42 -	\$58.88		£9.51	-	£11.45	
Weighted average market										
price on exercise		£12.33			\$40.48				£12.04	
Weighted average remaining contractual life		4.12 years		2	1.77 years			2.3	years	

Notes to the financial statements

#### 42 Employee share schemes continued

In order to encourage employees to convert options, excluding savings-related share options, held over Glaxo Wellcome or SmithKline Beecham shares or ADS, into those over GlaxoSmithKline shares or ADS, a programme was established to give an additional cash benefit of 10% of the exercise price of the original option provided that the employee did not voluntarily leave the Group for two years from the date of the merger and did not exercise the option before the earlier of six months from the expiry date of the original option and two years from the date of the merger. The cash benefit will also be paid if the options expire unexercised if the market price is below the exercise price on the date of expiry.

Phone

Options outstanding		sch	Share option emes – shares		S	Share option chemes – ADS			avings-related ption schemes
at 31st December 2009		Weighted	Latest	-	Weighted	Latest		Weighted	Latest
	Number	exercise	exercise	Number	exercise	exercise	Number	Exercise	exercise
Year of grant	000	price	date	000	price	date	000	price	date
2000	12,367	£14.89	10.09.10	279	\$58.88	09.08.10	-	-	_
2001	32,944	£18.13	25.11.11	20,828	\$51.85	28.11.11	_	_	_
2002	13,469	£11.97	03.12.12	5,605	\$37.66	03.12.12	_	_	_
2003	18,595	£12.67	13.12.13	10,333	\$43.54	16.12.13	_	_	_
2004	6,080	£11.23	02.12.14	6,128	\$43.16	02.12.14	_	_	_
2005	171	£13.05	30.10.15	412	\$47.32	30.10.15	_	_	_
2006	8,498	£14.69	25.11.16	6,848	\$51.28	28.07.16	254	£11.40	25.04.10
2007	9,850	£14.81	25.07.17	8,069	\$57.59	25.07.17	1,289	£10.50	24.04.11
2008	10,828	£11.50	23.07.18	7,336	\$44.91	05.11.18	4,881	£9.51	22.04.12
2009	11,217	£11.76	19.07.19	7,581	\$33.68	22.07.19	1,641	£9.72	21.04.13
Total	124,019	£14.32		73,419	\$46.88		8,065	£9.77	

Options normally become exercisable from three years from the date of grant but may, under certain circumstances, vest earlier as set out within the various scheme rules.

There has been no change in the effective exercise price of any outstanding options during the year.

Options exercisable		Share option nes – shares	sc	Share option hemes – ADS		Savings-related
	Number 000	Weighted exercise price	Number 000	Weighted exercise price	Number 000	Weighted exercise price
At 31st December 2007	129,209	£15.47	60,927	\$48.70	307	£9.52
At 31st December 2008	109,207	£15.29	55,384	\$48.57	3,248	£11.45
At 31st December 2009	94,967	£14.86	53,493	\$47.63	254	£11.40

GSK Annual Report 2009

[E/O]

CRC: 38288

EDGAR 2

U08350.SUB, DocName: 20-F, Doc: 1, Page: 166



U08350.SUB, DocName: 20-F, Doc: 1, Page: 167

CRC: 6310 EDGAR 2

#### 164

#### Notes to the financial statements

#### 42 Employee share schemes continued

#### GlaxoSmithKline share award schemes

#### Performance Share Plan

The Group operates a Performance Share Plan whereby awards are granted to Directors and senior executives at no cost. The percentage of each award that vests is based upon the performance of the Group over a three year measurement period. Awards granted to Directors and members of the CET prior to 2009 are subject to a single performance condition which compares GSK's TSR over the period with the TSR of companies in the comparator group over the same period. For awards granted from 2009 onwards to Directors and members of the CET, 40% of the award will be based on the achievement of adjusted free cash flow targets over a three year measurement period. The remaining 60% of the award will be based on relative TSR performance against a comparator group as described on page 78. Half of the TSR element of each award will be measured over three years and half over four years.

For those awards made to all other eligible employees prior to 2009 the performance conditions consist of two parts, each of which applies to 50% of the award. The first part of the performance condition compares GSK's EPS growth to the increase in the UK Retail Prices Index over the three year measurement period. The second part of the performance condition compares GSK's TSR over the period with the TSR of companies in the comparator group over the same period. For awards granted from 2009 onwards, the first part of the performance condition continues to be based on EPS. The second part of the performance condition is based on strategic or operational business measures, over a three year measurement period, specific to the employee's business area.

Number of shares and ADS issuable	Shares Number (000)	Weighted fair value	ADS Number (000)	Weighted fair value
At 1st January 2007	4,756		4,034	
Awards granted	2,071	£10.26	1,501	\$34.87
Awards exercised	(147)		(77)	
Awards cancelled	(949)		(1,131)	
At 31st December 2007	5,731		4,327	
Awards granted	2,834	£7.77	1,467	\$27.99
Awards exercised	(1,519)		(1,516)	
Awards cancelled	(511)		(420)	
At 31st December 2008	6,535		3,858	
Awards granted	3,365	£8.80	1,392	\$29.45
Awards exercised	(1,270)		(21)	
Awards cancelled	(1,024)		(1,497)	
At 31st December 2009	7,606		3,732	

#### Share Value Plan

The Group operates a Share Value Plan whereby awards are granted, in the form of shares, to certain employees at no cost. The awards vest after three years. There are no performance criteria attached.

	Shares Number (000)	Weighted fair value	ADS Number (000)	Weighted fair value
At 1st January 2007	8,794		7,629	
Awards granted	5,155	£13.22	4,231	\$52.08
Awards exercised	(3,643)		(3,038)	
Awards cancelled	(672)		(539)	
At 31st December 2007	9,634		8,283	
Awards granted	5,572	£9.85	4,640	\$36.46
Awards exercised	(926)		(931)	
Awards cancelled	(592)		(630)	
At 31st December 2008	13,688		11,362	
Awards granted	5,572	£9.86	4,291	\$30.53
Awards exercised	(4,345)		(3,783)	
Awards cancelled	(680)		(561)	
At 31st December 2009	14,235		11,309	

#### Notes to the financial statements

### 42 Employee share schemes continued

#### **Deferred Investment Award Plan**

The Group operates a Deferred Investment Award Plan whereby awards are granted, in the form of notional shares, to certain senior executives at no cost. Awards typically vest over a three-year period commencing on the fourth anniversary from date of grant with 50% of the award initially vesting and then 25% in each of the subsequent two years. There are no performance criteria attached.

Phone

Number of shares and ADS issuable	Shares Number (000)	Weighted fair value	ADS Number (000)	Weighted fair value
At 1st January 2007	133		65	
Awards granted	95	£13.20	40	\$53.40
Awards exercised	-		(9)	
Awards cancelled	(4)		_	
At 31st December 2007	224		96	
Awards granted	334	£11.70	70	\$43.80
Awards exercised	(20)		(20)	
Awards cancelled	_		(27)	
At 31st December 2008	538		119	
Awards granted	46	£12.04	132	\$31.94
Awards exercised	(15)		(32)	
Awards cancelled	(20)		(10)	
At 31st December 2009	549		209	

#### Employee Share Ownership Plan Trusts

The Group sponsors Employee Share Ownership Plan (ESOP) Trusts to acquire and hold shares in GlaxoSmithKline plc to satisfy awards made under employee incentive plans and options granted under employee share option schemes. The trustees of the ESOP Trusts purchase shares on the open market with finance provided by the Group by way of loans or contributions. Costs of running the ESOP Trusts are charged to the income statement. Shares held by the ESOP Trusts are deducted from other reserves and held at the value of proceeds receivable from employees on exercise. If there is deemed to be a permanent diminution in value this is reflected by a transfer to retained earnings. The Trusts also acquire and hold shares to meet notional dividends re-invested on deferred awards under the SmithKline Beecham Mid-Term Incentive Plan. The trustees have waived their rights to dividends on the shares held by the ESOP Trusts.

Shares held for share award schemes	2009	2008
Number of shares ('000)	57,197	53,147
		_
	£m	£m
Nominal value	14	13
Carrying value	217	234
Market value	755	683
Shares held for share option schemes	2009	2008
Number of shares ('000)	60,538	75,822
	£m	£m
Nominal value	15	19
Carrying value	921	1,211
Market value	799	974

GSK Annual Report 2009

[E/O]

CRC: 7063

EDGAR 2

U08350.SUB, DocName: 20-F, Doc: 1, Page: 169

CRC: 49805 **EDGAR 2**  Phone

#### 166

#### Notes to the financial statements

**43 Principal Group companies** The following represent the principal subsidiary and associated undertakings of the GlaxoSmithKline Group at 31st December 2009. Details are given of the principal country of operation, the location of the headquarters, the business sector and the business activities. The equity share capital of these undertakings is wholly owned by the Group except where its percentage interest is shown otherwise. All companies are incorporated in their principal country of operation except where stated.

Europe	Location	Subsidiary	Sector	Activity	%
England	Brentford	+GlaxoSmithKline Holdings Limited	Ph,CH	h	
	Brentford	+GlaxoSmithKline Holdings (One) Limited	Ph,CH	h	
	Brentford	+GlaxoSmithKline Services Unlimited	Ph,CH	S	
	Brentford	+GlaxoSmithKline Mercury Limited	Ph	h	
	Brentford	GlaxoSmithKline Finance plc	Ph,CH	f	
	Brentford	GlaxoSmithKline Capital plc	Ph,CH	f	
	Brentford	SmithKline Beecham Limited	Ph,CH	dehmpr	
	Brentford	Wellcome Limited	Ph,CH	h	
	Brentford	Glaxo Group Limited	Ph	h	
	Brentford	Glaxo Operations UK Limited	Ph	р	
	Brentford	GlaxoSmithKline Export Limited	Ph	е	
	Brentford	GlaxoSmithKline Research & Development Limited	Ph	d r	
	Brentford	GlaxoSmithKline UK Limited	Ph	m p	
	Brentford	Setfirst Limited	Ph,CH	ĥ	
	Brentford	The Wellcome Foundation Limited	Ph	р	
	Cambridge	Domantis Limited	Ph	dr	
	Brentford	SmithKline Beecham Overseas Limited	Ph	h	
	Brentford	SmithKline Beecham Holdings (UK) Limited	Ph	h	
	Brentford	ViiV Healthcare Limited	Ph	h	85
	Brentford	ViiV Healthcare UK Limited	Ph	m s	85
	Brentford	ViiV Healthcare Trading Services Limited	Ph	e f	85
Austria	Vienna	GlaxoSmithKline Pharma GmbH	Ph	m	
Belgium	Genval	GlaxoSmithKline S.A.	Ph	m	
-	Rixensart	GlaxoSmithKline Biologicals S.A.	Ph	dempr	
Czech Republic	Prague	GlaxoSmithKline s.r.o.	Ph,CH	m	
Denmark	Orestadt	GlaxoSmithKline Consumer Healthcare A/S	CH	m	
	Brøndby	GlaxoSmithKline Pharma A/S	Ph	m	
Finland	Espoo	GlaxoSmithKline Oy	Ph	m	
France	Marly le Roi	Groupe GlaxoSmithKline S.A.S.	Ph	h	
	Marly le Roi	Laboratoire GlaxoSmithKline S.A.S.	Ph	m r d	
	Marly le Roi	Glaxo Wellcome Production S.A.S.	Ph	р	
	Marly le Roi	GlaxoSmithKline Sante Grand Public S.A.S.	CH	m	
	St. Amand Les Eaux	GlaxoSmithKline Biologicals S.A.S	Ph	р	
Germany	Buehl	GlaxoSmithKline Consumer Healthcare GmbH & Co. KG	СН	dhmprs	
,	Munich	GlaxoSmithKline GmbH & Co. KG	Ph	dhmprs	
Greece	Athens	GlaxoSmithKline A.E.B.E	Ph,CH	m	
Hungary	Budapest	GlaxoSmithKline Medicine and Healthcare Products Limited	Ph,CH	e m	
Italy	Verona	GlaxoSmithKline S.p.A.	Ph	dhmr	
	Milan	GlaxoSmithKline Consumer Healthcare S.p.A.	CH	m	
	Verona	GlaxoSmithKline Manufacturing S.p.A.	Ph	р	

[E/O]

U08350.SUB, DocName: 20-F, Doc: 1, Page: 170

CRC: 63630 EDGAR 2

### Notes to the financial statements

#### 43 Principal Group companies continued

Europe	Location	Subsidiary	Sector	Activity	%
Luxembourg	Mamer	GlaxoSmithKline International (Luxembourg) S.A.R.L	Ph,CH	fh	
Netherlands	Zeist	GlaxoSmithKline B.V.	Ph	m	
	Utrecht	GlaxoSmithKline Consumer Healthcare B.V.	CH	m	
Norway	Oslo	GlaxoSmithKline AS	Ph	m	
Poland	Poznan	GlaxoSmithKline Pharmaceuticals S.A.	Ph	р	97
	Poznan	GSK Services Sp.z o.o.	Ph	m	
	Warsaw	GlaxoSmithKline Consumer Healthcare Sp.z o.o.	CH	m e	
Portugal	Alges	GlaxoSmithKline-Produtos Farmaceuticos, Limitada	Ph	m	
Republic of	Carrigaline	SmithKline Beecham (Cork) Limited (i)	Ph	dpr	
Ireland	Cork	GlaxoSmithKline Trading Services Limited (i)	Ph	e	
	Dublin	GlaxoSmithKline Consumer Healthcare (Ireland) Limited (i)	CH	m	
	Dublin	GlaxoSmithKline (Ireland) Limited	Ph	m	
	Dungarvan	Stafford Miller (Ireland) Limited (i)	СН	р	
	Dungarvan	GlaxoSmithKline Dungarvan Limited (i)	CH	p	
Romania	Brasovi	Europharm Holding S.A.	Ph,CH	S	
	Bucharest	GlaxoSmithKline (GSK) S.R.L.	Ph	mrs	
Russian	Moscow	GlaxoSmithKline Trading ZAO	Ph	m	
Federation	Moscow	GlaxoSmithKline Healthcare ZAO	CH	m	
Spain	Madrid	GlaxoSmithKline S.A.	Ph	m	
opun	Madrid	GlaxoSmithKline Consumer Healthcare S.A.	ĊH	m	
	Aranda de Duero	Glaxo Wellcome, S.A.	Ph	p	
Sweden	Solna	GlaxoSmithKline AB	Ph	m	
Switzerland	Muenchenbuchsee	GlaxoSmithKline AG	Ph	m	
USA					
USA	Coral Gables	Stiefel Laboratories, Inc.	Ph	hmp	
	Hamilton	Corixa Corporation	Ph	m p	
	Philadelphia	GlaxoSmithKline LLC	Ph,CH	dehmprs	
	Pittsburgh	GlaxoSmithKline Consumer Healthcare, L.P.	СН	m p	88
	Pittsburgh	Block Drug Company, Inc.	CH	h m	
	Wilmington	GlaxoSmithKline Holdings (Americas) Inc.	Ph,CH	h	
	Wilmington	GlaxoSmithKline Capital Inc.	Ph	f	
	Cambridge	Sirtris Pharmaceuticals Inc.	Ph	r	
	Research Triangle Park	ViiV Healthcare Company	Ph	m	85
Americas					
Bermuda	Hamilton	GlaxoSmithKline Insurance Ltd	Ph,CH	i	
Canada	Mississauga	GlaxoSmithKline Inc.	Ph	mpr	
	Oakville	GlaxoSmithKline Consumer Healthcare Inc.	CH	'n	
	Laval	ID Biomedical Corporation	Ph	h	
	Quebec City	ID Biomedical Corporation of Quebec	Ph	dmpr	
Mexico	Delegacion Tlalpan	GlaxoSmithKline Mexico S.A. de C.V.	Ph,CH	emps	
Puerto Rico	Guaynabo	GlaxoSmithKline Puerto Rico Inc.	Ph	m	
Asia Pacific					
Australia	Boronia	GlaxoSmithKline Australia Pty Ltd	Ph,CH	dempr	
China	Beijing	GlaxoSmithKline (China) Investment Co. Ltd	Ph,CH	dhm	
	Hong Kong	GlaxoSmithKline Limited	Ph,CH	m	
	Shanghai	GlaxoSmithKline Biologicals (Shanghai) Ltd	Ph	m p	
	Tianjin	Sino-American Tianjin Smith Kline & French Laboratories Ltd	CH	dmpr	55

U08350.SUB, DocName: 20-F, Doc: 1, Page: 171

Phone

#### 168

Notes to the financial statements

### 43 Principal Group companies continued

Asia Pacific	Location	Subsidiary	Sector	Activity	%
India	Mumbai	GlaxoSmithKline Pharmaceuticals Limited	Ph	m p	51
	Nabha	GlaxoSmithKline Consumer Healthcare Limited (ii)	CH	mp	43
Malaysia	Petaling Jaya	GlaxoSmithKline Pharmaceutical Sdn Bhd	Ph	m	
	Selangor	GlaxoSmithKline Consumer Healthcare Sdn Bhd	CH	m	
New Zealand	Auckland	GlaxoSmithKline NZ Limited	Ph,CH	m	
Pakistan	Karachi	GlaxoSmithKline Pakistan Limited	Ph,CH	mpe	79
Philippines	Makati	GlaxoSmithKline Philippines Inc	Ph,CH	m	
Singapore	Singapore	Glaxochem Pte Ltd	Ph	h	
	Singapore	Glaxo Wellcome Manufacturing Pte Ltd	Ph	dhpr	
	Singapore	GlaxoSmithKline Pte Ltd	Ph,CH	m	
South Korea	Seoul	GlaxoSmithKline Korea Limited	Ph ,CH	m	
Thailand	Bangkok	GlaxoSmithKline (Thailand) Limited	Ph,CH	m	
Japan					
Japan	Tokyo	GlaxoSmithKline K.K.	Ph,CH	d m p	
Latin America					
Argentina	Buenos Aires	GlaxoSmithKline Argentina S.A.	Ph,CH	dempr	
Brazil	Rio de Janeiro	GlaxoSmithKline Brasil Limitada	Ph,CH	e m p	
Colombia	Bogota	GlaxoSmithKline Colombia S.A.	Ph,CH	m	
Venezuela	Caracas	GlaxoSmithKline Venezuela, C.A.	Ph,CH	m	
Middle East & A	frica				
Egypt	Cairo	GlaxoSmithKline S.A.E	Ph	mp	91
South Africa	Bryanston	GlaxoSmithKline South Africa (Pty) Limited	Ph,CH	mp	
Turkey	Istanbul	GlaxoSmithKline Ilaclari Sanayi ve Ticaret A.S.	Ph,CH	m	
USA	Location	Associate	Sector	Activity	%
USA	Madison	Quest Diagnostics Incorporated (iii)	Clinical testing		17
Middle East & A	frica				
South Africa	Johannesburg	Aspen Pharmacare Holdings Limited (iii)	Ph,CH	mpr	19

(i) Exempt from the provisions of Section 7 of the Companies (Amendment) Act 1986 (Ireland).

(ii) Consolidated as a subsidiary undertaking in accordance with Section 1162 (4)(a) of the Companies Act 2006 on the grounds of dominant influence.

(iii) Equity accounted on the grounds of significant influence.

+ Directly held wholly owned subsidiary of GlaxoSmithKline plc.

#### Key

Business sector: Ph Pharmaceuticals, CH Consumer Healthcare Business activity: d development, e exporting, f finance, h holding company, i insurance, m marketing, p production, r research, s service

Full details of all Group subsidiary and associated undertakings will be attached to the company's Annual Return to be filed with the Registrar of Companies. Each of GlaxoSmithKline Capital Inc. and GlaxoSmithKline Capital plc is a wholly-owned finance subsidiary of the company, and the company has fully and unconditionally guaranteed the securities issued by each of GlaxoSmithKline Capital Inc. and GlaxoSmithKline Capital plc.

[E/O]

U08350.SUB, DocName: 20-F, Doc: 1, Page: 172



#### Notes to the financial statements

#### 44 Legal proceedings

The Group is involved in significant legal and administrative proceedings, principally product liability, intellectual property, tax, anti-trust and governmental investigations, as well as related private litigation. The Group makes provision for these proceedings on a regular basis as summarised in Note 2, 'Accounting principles and policies' and Note 29, 'Other provisions'. In respect of a number of legal proceedings in which the Group is involved, it is not possible to make a reasonable estimate of the expected financial effect, if any that will result from ultimate resolution of the proceedings. In these cases, the Group may disclose information with respect to the nature and facts of the cases but no provision is typically made. Intellectual property claims include challenges to the validity and enforceability of the Group's patents on various products or processes as well as assertions of non-infringement of those patents. A loss in any of these cases could result in loss of patent protection for the product at issue. The consequences of any such loss could be a significant decrease in sales of that product and could materially affect future results of operations for the Group.

Legal expenses incurred and provisions related to legal claims are charged to selling, general and administration costs. Provisions are made, after taking appropriate legal and other specialist advice, when a reasonable estimate can be made of the likely outcome of the dispute. The Group has established an actuarially determined provision for product liability claims incurred, but not yet reported as described in Note 29, 'Other provisions'. At 31st December 2009, the Group's aggregate provision for legal and other disputes (not including tax matters described in Note 14, 'Taxation') was £2.0 billion. The ultimate liability for legal claims may vary from the amounts provided and is dependent upon the outcome of litigation proceedings investigations and possible settlement negotiations. The Group's position could change over time, and there can, therefore, be no assurance that any losses that result from the outcome of any legal proceedings will not exceed the amount of the provisions reported in the Group's financial accounts by a material amount. If this were to happen, it could have a material adverse impact on the results of operation of the Group in the reporting period in which the judgements are incurred or the settlements entered into. The most significant of those matters are described below.

#### Intellectual property

#### Advair/Seretide

In October 2007, the Group filed a complaint with the Patent Dispute Chamber of the Regional Court in Düsseldorf, Germany against Neolab (UK) for infringement of its German patent claiming compositions containing the combination of salmeterol and fluticasone propionate used in *Seretide* (known as *Viani* in Germany). The complaint was based on Neolab's stated intention by letter to market a salmeterol/fluticasone combination product in Germany in 2008 (which event did not occur). A trial took place in the Patent Dispute Chamber of the Regional Court in Düsseldorf in January 2009 which resulted in a permanent injunction against Neolab. Neolab has appealed and the appeal hearing has been scheduled for 8th July 2010. In January 2009, Neolab filed an action to invalidate the combination patent in the Federal Court of Germany. Revocation actions against the combination patent in Germany have also been filed by Mylan Dura GmbH (March 2008), Hexal AG (December 2008) and Ivax (October 2009). The four revocation actions were heard together on 23rd February 2010. The court advised the parties that a decision will be issued within a few weeks following the hearing. The basic patent covering the combination product in *Seretide* expires in September 2010 but is subject to a Supplementary Protection Certificate, which extends protection until September 2013.

In July 2009, Sandoz and Hexal initiated a revocation action in the District Court of The Hague against the Group's Dutch combination patent relating to *Seretide*. The hearing, originally scheduled for 19th February 2010, has been rescheduled for 26th November 2010. The basic patent covering the combination product in *Seretide* expires in September 2010 but is subject to a Supplementary Protection Certificate, which extends protection until September 2013.

A revocation action against the basic patent covering the *Seretide* combination in Ireland was filed in the High Court in Dublin on behalf of Ivax in July 2008. The trial took place from 24th March to 12th May 2009. The High Court handed down a decision on 26th June 2009 finding the patent invalid for obviousness. The decision related solely to the Irish combination patent for *Seretide* and is not binding in any other decision. The Group filed an appeal of this decision in October 2009. No trial date has been set for the appeal.

An action for revocation of the French *Seretide* combination patent was filed by Sandoz with the Tribunal de Grande Instance of Paris on 5th October 2009. No trial date has yet been set. The basic patent covering the combination product in *Seretide* expires in September 2010 but is subject to a Supplementary Protection Certificate, which extends protection until September 2013.

#### Argatroban

In December 2007, Encysive Pharmaceuticals Inc., Mitsubishi Kasei Corporation and the Group filed an action in the US District Court for the Southern District of New York against Barr Laboratories, Inc. for infringement of Mitsubishi's pharmaceutical composition patent covering Argatroban. Pursuant to a license from Mitsubishi, Encysive has developed Argatroban for the treatment of heparin-induced thrombocytopenia and holds the New Drug Application approved by the US FDA. Encysive has licensed the US marketing rights to Argatroban to the Group. The Mitsubishi patent expires in June 2014. Barr had filed an Abbreviated New Drug Application (ANDA) with the FDA with a certification of invalidity, unenforceability and non-infringement of the Mitsubishi patent. A two-week trial in the case was held in January 2010, and the parties are awaiting a decision. FDA approval of that ANDA is stayed until the earlier of May 2010 or resolution of the patent infringement action.

GSK Annual Report 2009

[E/O]

U08350.SUB, DocName: 20-F, Doc: 1, Page: 173



#### 170

#### Notes to the financial statements

#### 44 Legal proceedings continued

#### Arzerra

In October 2009, the Group filed an action in the US District Court for the Southern District of Florida for a declaration that U.S. Patent 6,331,415 (the so-called 'Cabilly II' patent), which is owned jointly by Genentech, Inc. and City of Hope, is invalid, unenforceable, or not infringed by GSK's product *Arzerra* (ofatumumab). *Arzerra* was approved by the FDA for chronic lymphocytic leukaemia (an orphan indication) in October 2009. In February 2010, the Group voluntarily dismissed the case and filed a new case in the US District Court for the Northern District of California, where the suit is currently pending.

#### Avodart

In January 2008, the Group received notice that Barr Laboratories filed an ANDA with the FDA with an allegation of invalidity of the three patents listed in the Orange Book which cover the active ingredient in *Avodart*, and its use to treat benign prostatic hyperplasia (BPH). In February 2008, the Group filed an action in the US District Court for the District of Delaware against Barr for infringement of these patents. The basic compound patent expires in 2015. The other two patents expire in 2013. FDA approval of Barr's ANDA is stayed until the earlier of July 2010, or resolution of the patent infringement action. The parties have agreed to settle this matter. The terms of the settlement are subject to review by the Federal Trade Commission and must receive final court approval.

#### Benlysta

In February 2010 the UK Court of Appeal upheld an earlier High Court decision revoking the HGS UK patent EP0939804. The claim for revocation was brought by Eli Lilly in 2006 on the patent which claims the cytokine BLyS and any antibody that binds to BLyS, such as *Benlysta* (belimumab). GSK has a licence to this patent but was not a party to these litigation proceedings. The equivalent European patent was upheld in October 2009 on a final appeal from the European Patent Office following an opposition proceeding filed by Eli Lilly. This UK decision does not affect the other European patents arising from this same European Patent. HGS and GSK are considering an appeal of this UK decision to the UK Supreme Court. This decision does not affect GSK or HGS's freedom to market and sell *Benlysta*.

#### Boniva

The Group participated in the marketing of Boniva pursuant to a co-promotion agreement with Roche, which expired in January 2010. In September 2007, Roche Laboratories commenced actions in the US District Court for the District of New Jersey against eight generic drug manufacturers. In each case, Roche alleged infringement of Roche patents relating to Boniva tablets. Each of the defendants had filed an ANDA with the FDA with a certification of invalidity, unenforceability or noninfringement of at least one of the Roche patents. Two manufacturers have challenged the basic compound patent, which expires in 2012. Final FDA approval of those ANDAs is stayed until the earlier of November 2010 or resolution of the relevant patent infringement action. In August 2008, Roche obtained a new patent on the monthly dosing regimen for Boniva and brought suit against all ANDA filers that were challenging its patents. The new patent expires in 2023. The cases are ongoing.

#### Combivir

Patents listed in the Orange Book for *Combivir* include composition of matter (3TC/lamivudine), combination (lamivudine and AZT) and lamivudine crystal form patents that expire in 2010, 2012 and 2016, respectively. In September 2007, the Group received notice that Teva filed an ANDA with the FDA alleging that the combination patent is invalid.

In November 2007, the Group filed an action in the District Court for the District of Delaware against Teva Pharmaceuticals USA Inc. for infringement of the combination patent. FDA approval of Teva's ANDA is stayed until the earlier of March 2010 or resolution of the patent infringement action favourable to Teva. The case is in the discovery phase. In October 2008, Teva filed a certification that the Group's patent covering the crystal form of lamivudine is invalid or not infringed. The Group did not file suit under this patent.

In July 2008, the Group received notice that Lupin Ltd. filed a certification with the FDA alleging that the combination patent is invalid or not infringed by its product. Lupin also filed a certification that the Group's patent covering the crystal form of lamivudine is invalid or not infringed.

In August 2008, the Group filed suit against Lupin in the District Court for the District of Delaware for infringement of its combination patent. The Group did not file suit against Lupin under the crystal form patent. In March, 2009, the action against Lupin was stayed by mutual consent pending resolution of the case against Teva. Neither Teva nor Lupin has challenged the basic compound patent that covers lamivudine, one of the active ingredients in *Combivir*. That patent expires in May 2010.

#### Coreg CR

The Group filed suit in April 2008 in the US District Court for the Eastern District of Pennsylvania under the crystal form patent and a patent covering the use of *Coreg CR* treating congestive heart failure. In October 2008, the Group filed a motion to dismiss the action and gave Mutual a covenant not to sue under the patents. Mutual cannot obtain final approval to market its generic product until 20th April 2010 based upon data exclusivity granted by the FDA for the product. This matter has now concluded.

#### Hiberix, Infanrix Hexa and Menitorix

On 3rd August 2009, Novartis sued the Group in Belgium for patent infringement in relation to *Hiberix, Infanrix Hexa*, and *Menitorix* vaccine products and in relation to phase 3 development vaccine projects HibMenCY and MenACWY. Parallel infringement proceedings were also filed by Novartis in the UK for *Infanrix Hexa, Menitorix* and *Hiberix*. The European Patent Office granted the Group's request for an accelerated review to reconsider the validity of the patent and in December 2009, all Novartis claims relevant to the Group's products were held invalid. The UK and Belgian infringement trials will be dismissed.

#### Levitra

The Group participates in the marketing of *Levitra* pursuant to a co-promotion agreement with Bayer Healthcare. In July 2009, Bayer brought suit against Teva in the US District Court for the District of Delaware against Teva Pharmacetuicals, Inc. for infringement of its patent relating to *Levitra*. Teva had filed an ANDA with the FDA with a certification that the patent covering the active ingredient in *Levitra*, which expires in 2018, is invalid, unenforceable or not infringed. A stay against FDA approval will be in effect until the earlier of a decision in the case adverse to Bayer or November 2011.

[E/O]

U08350.SUB, DocName: 20-F, Doc: 1, Page: 174



#### Notes to the financial statements

#### 44 Legal proceedings continued

#### Lovaza

In March 2009, the Group received notice that Teva Pharmaceuticals USA, Inc., Par Pharmaceutical, Inc., and Apotex Inc., had filed ANDAs with a certification that two patents covering *Lovaza* are invalid, unenforceable, or not infringed. The patents expire in 2013 and 2017. The Group is the licensee under these patents. Pronova Biopharma Norge AS, the owner of the patents, sued Teva, Par and Apotex in the US District Court for the District of Delaware. FDA approval of the ANDAs will be stayed until the earlier of May 2012 or a decision favourable to one of the generics.

#### Malarone

In August 2009 the Group filed suit in the US District Court for the District of Delaware against Glenmark Generics Inc. USA for infringement of its patents related to *Malarone*. The Group had received notification that Glenmark had filed an ANDA for *Malarone*, with certification alleging that the Group's patents were invalid, unenforceable, or not infringed. These patents, which expire in 2014, cover the combination of atovaquone and proguanil hydrochloride and its use for preventing malaria. FDA approval of Glenmark's ANDA is stayed until the earlier of January 2012 or a judgment adverse to GSK.

#### Paxil/Seroxat

In the USA a number of manufacturers or distributors of generic *Paxil* filed applications with the FDA to market their generic versions prior to the expiration in 2007 of the Group's patent on paroxetine hyrdrochloride hemihydrate. Of these actions, only one remains pending, namely an action against Apotex in the US District Court for the Eastern District of Pennsylvania on patents with composition of matter and process of manufacture claims. An anti-trust counterclaim has been asserted by Apotex, as discussed under 'Anti-trust' on page 175. The case has now been set for trial in April 2010.

In Europe, generic products containing paroxetine hydrochloride are now on the market in most European countries. The Group's Netherlands patent infringement action against Farmaceutisch Analytisch Laboratorium Duiven B.V. (FAL), and FAL's counterclaims for unfair competition, was settled in July 2009.

Following the litigation in Canada with Apotex over several patents related to paroxetine, Apotex launched its generic product in Canada in October 2003. Apotex has now alleged that as a result of that litigation it had been enjoined from launching that product after receipt of regulatory approval. An action by Apotex to recover damages related to the delay occasioned by those injunctions is ongoing.

#### Requip XL

In January 2009, the Group received letters from Impax Laboratories, Inc. and Actavis South Atlantic LLC indicating that their ANDAs for *Requip XL* had been accepted by the FDA. The letters included an allegation that the patent licensed by the Group from SkyePharma covering the extended release formulation was not infringed by their products. Additional ANDAs were filed in 2009 by Torrent Pharmaceuticals and Lupin Ltd. with certifications that the formulation patent was not infringed. The Group did not bring suits against these companies.

#### Treximet

In October 2008, the Group received a letter from Par Pharmaceuticals that the FDA had accepted its ANDA for Treximet, which included a certification that patents owned by Pozen, Inc. relating to Treximet were invalid, unenforceable and/or not infringed. Pozen's patents are licensed to the Group. In November 2008, Pozen filed suit against Par under three of its patents in the District Court for the Eastern District of Texas. In November 2008, the Group received a letter from Alphapharm and its designated agent, Mylan Pharmaceuticals, that the FDA had accepted its ANDA for Treximet, which included a certification that Pozen's patents relating to Treximet were invalid, unenforceable and/or not infringed. Pozen filed suit against Alphapharm and Mylan in January 2009 for infringement of its patents in the District Court for the Eastern District of Texas and Delaware. The Delaware case has since been dismissed. In 2009, Pozen also sued Teva Pharmaceuticals USA, Inc. and Dr. Reddy's under the same patents in the same court. Treximet has data exclusivity that precludes approval of a generic product until April 2011. The Group is not a party to any of the lawsuits brought by Pozen.

#### Valtrex

In July 2009, Apotex Inc. filed a complaint for a declaratory judgment in the District Court for the Middle District of North Carolina that Apotex's valacyclovir product did not infringe a formulation patent owned by the Group for *Valtrex*. Apotex filed a para iv certification in 2008 challenging this patent and GSK did not file suit challenging the certificate. GSK filed a response to this declaratory judgment complaint in August 2009 and did not contest the non-infringement allegation. In October 2009, Apotex filed a motion for judgment. The matter is pending a decision on the motion. In November 2009, Ranbaxy launched the first generic product for valacyclovir.

#### Vesicare

The Group markets *Vesicare* under license from Astellas Pharma Inc. In September 2009, Astellas filed suit against Teva Pharmaceuticals USA, Inc. in the Federal District Court for the Southern District of New York for infringement of its patent covering the active ingredient in *Vesicare*. Astellas had received notice that Teva Pharmaceuticals had filed an ANDA with a certification that the basic patent, which expires in 2018, was invalid or unenforceable. FDA approval of Teva's ANDA is stayed until the earlier of February 2012 or a decision in the case favourable to Teva.

#### **Product liability**

Pre-clinical and clinical trials are conducted during the development of potential products to determine the safety and efficacy of products for use by humans following approval by regulatory bodies. Notwithstanding these efforts, when drugs and vaccines are introduced into the marketplace, unanticipated safety issues may become evident. The Group is currently a defendant in a number of product liability lawsuits related to the Group's pharmaceutical and consumer healthcare products. The most significant of those matters are described on pages 172 and 173.

U08350.SUB, DocName: 20-F, Doc: 1, Page: 175

#### 172

#### Notes to the financial statements

#### 44 Legal proceedings continued

#### Avandia

The Group has been named in product liability lawsuits on behalf of individuals and purported class action cases asserting consumer fraud and/or personal injury claims on behalf of purchasers and users of *Avandia*. The federal cases are part of a multi-district litigation proceeding pending in the US District Court for the Eastern District of Pennsylvania. Cases have also been filed in state courts. Cases filed in Philadelphia have been coordinated in the Mass Tort Program. These matters are in the discovery phase, with the first trial scheduled for June 2010. Additionally, a purported nationwide class action suit was filed in February 2009 in the US District Court for the Eastern District of Pennsylvania on behalf of all third party payers seeking economic damages under various state unfair trade practices and consumer protection laws. Plaintiffs have indicated that they will be filing an amended complaint in the future.

Finally, one purported class action has been filed in Israel, and briefing of whether to certify the class action is underway. Ten class actions are pending in Canada, and are at an early stage.

#### Baycol

The Group and Bayer Corporation, the principal US subsidiary of Bayer AG, have signed an allocation agreement under which Bayer Corporation has agreed to pay 95% of all settlements and compensatory damages judgments, with each party retaining responsibility for its own attorneys' fees and any punitive damages. The federal cases have been consolidated in a multidistrict litigation proceeding in the US District Court for the District of Minnesota. The multi-district litigation is in the process of winding down, with less than 10 plaintiffs remaining. To date two statewide class actions have been certified - a medical monitoring case in Pennsylvania and a Consumer Fraud and Deceptive Business Practices Act case in Illinois. The medical monitoring action was dismissed by the court on summary judgment, and the Supreme Court of Illinois likewise dismissed the consumer fraud claim on summary judgment in December 2009. A nationwide class of third-party payers was certified by a Pennsylvania state court. That case settled before trial. Another class action, in which the Group was not named as a defendant, had been certified in Oklahoma. That case has been decertified, and the deadline for appealing the decertification order has passed. More than 3,100 claims for death or serious injury have been settled and thousands of others alleging muscle aches and pains have been voluntarily or involuntarily dismissed.

#### Paxil and Paxil CR

The Group has received numerous lawsuits and claims alleging that use of *Paxil* (paroxetine) has caused a variety of injuries. Many of these lawsuits and claims allege that the use of *Paxil* during pregnancy resulted in the birth of a child with birth defects or health issues. Other lawsuits and claims allege that patients who took *Paxil* committed or attempted to commit suicide and/ or acts of violence. Finally, a third group of lawsuits and claims allege that the use of *Paxil* caused patients to suffer symptoms on discontinuing treatment with *Paxil*.

The cases filed in Philadelphia alleging injury during pregnancy have been coordinated in the Philadelphia Mass Tort Program. In October 2009, the first trial resulted in an adverse jury verdict in the amount of \$2.5 million (Kilker v. GlaxoSmithKline). No punitive damages were awarded. Post-trial motions are pending. The Group also has purported class action litigation in Canada concerning use of *Paxil* during pregnancy.

GSK Annual Report 2009

In the claims and lawsuits alleging that treatment with *Paxil* has caused homicidal or suicidal behaviour exhibited by users of the product, class certification was denied in January 2007 in a purported personal injury class action lawsuit. Cases remain pending in federal and state courts. The cases filed in Philadelphia have been coordinated in the Mass Tort Program.

With respect to the lawsuits filed in state and federal courts in the USA and Canada alleging that *Paxil* is addictive and causes dependency and withdrawal reactions, virtually all the US actions have now been resolved. A California court granted plaintiffs' motion to certify a class in a consumer fraud lawsuit seeking only economic damages, focused on discontinuation symptoms. In Canada, the Quebec court denied plaintiffs motion to certify a class of patients who allegedly experienced discontinuation symptoms. That decision is on appeal. In the UK, public funding has been granted for hundreds of patients to pursue common issues in litigation alleging that paroxetine has caused them to suffer from withdrawal reactions and dependency. The trial is scheduled to commence in January 2011.

#### Poligrip

A number of product liability lawsuits and claims have been filed against the Group in both state and federal courts in the USA, including purported class actions, alleging that the zinc in Poligrip causes copper depletion and permanent neurologic injury. The first lawsuit alleging neurologic injuries from zinc in Poligrip was filed in August 2005. The federal cases are part of the Denture Cream Adhesive multi-district litigation in the US District Court for the Southern District of Florida which was established in June 2009. Both the Group and Procter & Gamble are defendants in this litigation. Included in the MDL are purported class actions asserting economic loss claims under state consumer protection laws and claims for medical monitoring. With one exception (a state court case in Arkansas), all of the state court cases have been consolidated in the Mass Tort Program in Philadelphia. A purported class action asserting consumer fraud claims was recently filed in Canada. On 18th February 2010, the Group announced that it was voluntarily withdrawing all zinc-containing formulations of Poligrip.

#### Thimerosal

The Group, along with a number of other pharmaceutical companies, has been named as a defendant in numerous individual personal injury lawsuits in state and federal district courts in the USA alleging that thimerosal, a preservative used in the manufacture of vaccines, causes neurodevelopmental disorders and other injuries, including autism.

Two of the cases are purported class actions, although there has been no determination whether any of those cases will be permitted to proceed as a class action. A number of purported class actions in other jurisdictions have been withdrawn or dismissed. Plaintiffs seek remedies including compensatory, punitive and statutory damages as well as the cost of a fund for medical monitoring and research.

As of the date of this report, in the limited number of cases that have approached trial dates, vaccine manufacturers and manufacturers of other thimerosal containing medicinal products have been successful in excluding testimony of plaintiffs' expert witnesses on causation, specifically on grounds that plaintiffs have failed to establish that the hypothesised link between thimerosal and neurodevelopmental disorders is generally accepted as reliable within the relevant scientific community.

[E/O]

U08350.SUB, DocName: 20-F, Doc: 1, Page: 176

#### Notes to the financial statements

#### 44 Legal proceedings continued

Additionally, in February 2009, the Office of Special Masters of the United States Court of Federal Claims rejected the first three of approximately 4,900 autism claims filed under the National Vaccine Injury Compensation Program (NVICP) on the grounds that claimants failed to produce reliable scientific evidence linking their vaccinations to their medical conditions, including autism.

The Group was not a party to these proceedings. The findings from them cannot be used as evidence in the pending lawsuits against the Group. All three decisions were upheld on appeal by the United States Court of Federal Claims. Two of the three NVICP claimants now have appealed the rulings to the US Court of Appeals for the Federal Circuit. The third claimant has elected not to appeal further and has rejected the decision from the NVICP. This claimant now has the option of filing an action either against the Group and/or the physician who administered the vaccine in question. As of this date, no such action has been commenced.

The remaining approximately 4,900 NVICP claimants also will ultimately have the option of pursuing personal injury lawsuits against the vaccine manufacturers, including the Group. It is too early to determine whether the announcement of the NVCIP decisions is likely to lead to an increase in the number of civil cases filed against the Group. As of the date of this report, there are no cases scheduled for trial in 2010 in which the Group is a defendant.

# Sales and marketing and regulation

#### Marketing and promotion

In February 2004, the Group received a subpoena from the US Attorney's office in Colorado regarding the Group's sales and promotional practices relating to nine of its largest selling products, for the period from January 1997 to 2004. In particular, the government has inquired about alleged promotion of these drugs for off-label uses, as well as Group-sponsored continuing medical education programmes, other speaker events, special issue boards, advisory boards, speaker training programmes, clinical studies and related grants, fees, travel and entertainment. Although the original subpoena was issued from the US Attorney's office in Colorado, the scope of the inquiry is nationwide.

The government is also inquiring about the Group's response to an October 2002 letter from the FDA's Division of Drug Marketing, Advertising and Communication requesting information on the Group's alleged promotion of Wellbutrin SR for off-label use. The Group is co-operating with the investigation and providing the requested information.

Following a United Nations report alleging that bribes had been paid to Iraqi government officials in connection with the UN Oil for Food Programme, the Group received a subpoena from the SEC in February 2006 in respect of the Group's participation in that programme. The US Department of Justice also initiated an investigation. In December 2007, the UK Serious Fraud Office issued a formal notice to the Group requiring production of documents related to the Group's participation in the programme. The Group is co-operating with the investigations and has provided documents responsive to the subpoena and the notice, and continues to respond to follow up questions and requests.

#### Average wholesale price

The United States Department of Justice, a number of states and putative classes of private payers have for several years now been investigating and/or bringing civil litigation regarding allegations that numerous pharmaceutical companies, including GSK, have violated federal or state fraud and abuse laws as a result of the way 'average wholesale price' (AWP) and 'wholesale acquisition cost' (WAC) have been determined and reported for various drugs reimbursed under the Medicare, Medicaid and other insurance programmes. In 2005 the Group reached a \$149 million civil settlement with the federal government to resolve allegations relating to the pricing and marketing of Zofran and Kytril. The Group also amended its existing corporate integrity agreement as a requirement of the settlement. In 2007, the Group received final approval of a \$70 million nationwide private payer class action settlement relating to the Group's price reporting in an MDL proceeding in the US District Court for the District of Massachusetts.

A number of states, through their respective attorneys general, and most of the counties in New York State have filed civil lawsuits in state and federal courts against GSK and many other drug companies claiming damages and restitution due to AWP and/or WAC price reporting for pharmaceutical products covered by the states' Medicaid programmes. The states seek recovery on behalf of the states as payers and, in some cases, on behalf of in-state patients as consumers.

The Group has separately resolved AWP claims by state Medicaid programmes in more than two-thirds of the states through the DOJ Settlement or separate negotiations. Litigation concerning AWP issues is continuing with eight states, as well as with New York counties. In July 2008, an Alabama state court jury returned an \$81 million verdict against the Group in one such case filed by the State of Alabama. In October 2009 the Alabama Supreme Court reversed the jury verdict and rendered judgment in GSK's favour. The court expressly found that GSK had not defrauded the Alabama Medicaid programme. In January 2010 the Alabama Supreme Court declined Alabama's petition for reconsideration of the reversal.

In November 2009 a Kentucky state court jury returned a \$661,860 compensatory damages only verdict against the Group in another such case filed by the State of Kentucky. The jury found the Group liable for violating the state's consumer protection laws, but not liable under the state's Medicaid fraud and false advertising statutes. In January 2010 the judge in the case awarded the State of Kentucky an additional \$5,828,000 in statutory penalties. The Group is considering whether to appeal.

#### Nominal pricing

The Group responded to two letter requests from the US Senate Committee on Finance, dated April 2004 and February 2005, for documents and information relating to the nominal price exception to the best price reporting requirements under the Medicaid Drug Rebate Programme. In January 2007, the committee released its findings that some pharmaceutical manufacturers inappropriately used the nominal price exception contrary to the committee's interpretation of Congressional intent. In May 2004, the Group was advised by the US Department of Justice that it is investigating certain of the Group's nominal pricing and bundled sales arrangements to determine whether those arrangements qualify under the exception to the best price reporting requirements or violate civil statutes or laws. GSK Annual Report 2009

[E/O]

U08350.SUB, DocName: 20-F, Doc: 1, Page: 177



#### 174

Notes to the financial statements

#### 44 Legal proceedings continued

In March 2008, the Group received a broad letter request from the US Department of Justice seeking a range of documents relating to all of the Group's nominal pricing arrangements since 1994 and any possible bundled sales. The Group is continuing to co-operate in the investigation and produce documents. The Group has also received subpoenas and requests for documents and information from Delaware and Michigan related to the Group's nominal price arrangements. The Group is cooperating in those investigations and producing responsive documents. In addition to these governmental investigations, allegations concerning the nominal pricing have been made by certain government payers as part of the AWP litigation. The Group has not entered into any nominal price arrangements since December 2003.

#### 340B Programme

The Group is defending an action filed in federal court in the US District Court for the Northern District of California by the County of Santa Clara and one other county, which seeks to represent a putative class of hospitals, clinics and other entities in California that are eligible to receive discounted 'ceiling prices' on pharmaceuticals under a federal programme known as the '340B Programme'. Plaintiffs allege that the Group and numerous other pharmaceutical manufacturers have been setting 'ceiling prices' higher than allowed by law and, under the contract that governs the programme, and have therefore overcharged the entities in California that are eligible to participate in the 340B Programme. The lawsuit was dismissed in 2006. It was reinstated in August 2008 following an appeal. It is now being actively litigated at the trial court level. Part of plaintiffs' claim is that the defendants miscalculated 'Average Manufacturer Prices' (AMPs) and 'Best Prices' (BPs) under the Medicaid rebate program which, because they form part of the 'ceiling price' formula, resulted in inflated 'ceiling prices.' Defendants have asserted, and continue to assert, that these plaintiffs are not entitled to challenge the calculation of AMPs and BPs as part of this lawsuit.

#### Paxil/Seroxat

Following the Group's 2004 settlement of a lawsuit filed by the New York State Attorney General's office alleging failure to disclose data on the use of Paxil in children and adolescents, similar cases, some of which purported to be class actions, were filed by private plaintiffs seeking to recover amounts paid for Paxil purchased for use by patients under the age of 18. Following a class settlement with consumers in 2007, the US District Court for the District of Minnesota in 2008 approved a \$40 million class settlement of ensuing lawsuits seeking recovery on behalf of insurance companies and other third-party payers for payments for prescriptions of Paxil to children and adolescents. The Group denied liability in both settlements. In 2009, a similar purported class action was filed in US District Court for the District of Minnesota on behalf of all federal, state and local government entities that paid for prescriptions of Paxil to minors. There also remains a similar purported class action in Canada seeking economic damages on behalf of individuals, third party payers and governmental entities that purchased Paxil for use by patients under the age of 18.

GSK Annual Report 2009

#### Cidra, Puerto Rico manufacturing site

In October 2007 the Group announced plans to cease operations at its manufacturing facilities located in Cidra, Puerto Rico. On 30th July 2009; the Cidra site ceased operations and commenced decommissioning activities. The remaining operational staffs were released on 30th September 2009. On 6th October 2009, the US District Court for the Eastern District of North Carolina entered an order vacating the Consent Decree to which the Group and the FDA agreed regarding the Group's manufacturing operations at the site. The Group has completed decommissioning activities and is currently pursuing opportunities to sell the site to a third party.

In October 2003, the US federal government executed a search warrant at the Cidra facility and seized records relating to the manufacturing operations at the site.

In April 2005, the Group received a subpoena from the US Attorney's Office in Boston requesting production of records regarding manufacturing at the Cidra site, covering information that is similar to that seized by the US government in Puerto Rico in 2003. Subsequently, the Group received additional subpoenas from the government related to the Cidra facility. The Group is co-operating with the US Attorney's Office and producing the records responsive to the subpoenas. In addition, in July 2007, the Group learned that the US District Court for the District of Massachusetts had unsealed a complaint brought by a former employee under the federal False Claims Act claiming monetary damages as a result of the alleged failure of the Cidra facility to comply with FDA Good Manufacturing Processes (GMPs) in the manufacture of various products.

The Group is also named in two purported consumer fraud class action lawsuits - one filed in California state court and the other in the US District Court for the District of Puerto Rico - alleging that Paxil products were not manufactured according to GMP. Plaintiffs sought economic, statutory and punitive damages along with a request for injunctive relief. In the summer of 2008, the Group reached a tentative agreement to settle these matters. The settlement covers nationwide classes of consumer purchasers and third party payers. It provides a claims procedure for class members to receive payment only for split/defective Paxil CR tablets. The settlement received final trial court approval in September 2009. Objectors to the settlement filed appeals, but the appeals were dismissed in February 2010. Accordingly, the settlement has become final and effective in accordance with its terms. Under the settlement agreement, the consumer fraud class action lawsuits will be dismissed with prejudice. The related third party payer suit filed in the Philadelphia Court of Common Pleas was marked as settled, discontinued and ended as of 5th October 2009.

[E/O]

U08350.SUB, DocName: 20-F, Doc: 1, Page: 178



#### Notes to the financial statements

#### 44 Legal proceedings continued

#### Anti-trust

#### Paxil/Seroxat

The trial date for the remaining patent infringement action brought by the Group against Apotex and Apotex's counterclaim remains set for 15th April 2010 in the US District Court for the Eastern District of Pennsylvania. In this matter, the Group seeks substantial damages for Apotex's alleged infringement of one of the Group's patents on paroxetine hydrochloride, and Apotex in turn seeks damages from the Group in an amount substantially larger than the damages sought by the Group, for alleged violations of federal anti-trust laws, as well as those involving advertising and state anti-trust and consumer protection laws. Under the federal anti-trust laws, the damages sought by Apotex would be trebled in the event of an adverse jury verdict against the Group. On 2nd December 2009, the Court ordered that the Group and Apotex engage in mediation to attempt to reach settlement on the patent infringement claim and the counterclaim.

#### EU sector inquiry

In January 2008, the European Commission announced an inquiry into certain aspects of competition in the pharmaceutical sector and initiated inspections at the premises of a number of innovator and generic pharmaceutical companies, including the Group. The Commission published a preliminary report in November 2008 based on information provided to it by innovator and generic pharmaceutical companies. The report suggests that defensive patenting strategies may lead to obstacles to innovation and that innovator companies employ measures to hinder generics coming onto the market. The final report was issued in July 2009. While not contradicting the preliminary report the final report conceded that delays in generic entry was as much the fault of the regulatory environment as innovator companies' defensive strategies. In this report, the Commission stated that it did not attack legitimate patenting practices and identified areas for follow up scrutiny by the Commission and recommended regulatory reform and improvement.

#### Wellbutrin SR

In December 2004, January 2005 and February 2005, lawsuits, several of which purported to be class actions, were filed in the US District Court for the Eastern District of Pennsylvania against the Group on behalf of direct and indirect purchasers of *Wellbutrin SR*. The complaints allege violations of US anti-trust laws through sham litigation and fraud on the patent office by the Group in obtaining and enforcing patents covering *Wellbutrin SR*. The complaints followed the introduction of generic competition to *Wellbutrin SR* in April 2004, after district and appellate court rulings that a generic manufacturer did not infringe the Group's patents. While a class of direct purchasers has been certified, no decision has yet been made by the Court with regard to certification of an indirect purchaser class. Discovery has been substantially completed and the Group's motion for summary judgment remains pending.

#### Secondary wholesaler

Phone

In July 2006, RXUSA Wholesale, Inc., a 'secondary wholesaler', filed suit against the Group and many other pharmaceutical manufacturers and wholesalers in the US District Court for the Eastern District of New York. The complaint alleges that the defendants engaged in a conspiracy to refuse to supply pharmaceutical products to RXUSA in violation of federal and state anti-trust laws. The Group's motion to dismiss the complaint was granted. The plaintiff has filed an appeal.

#### Wellbutrin XL

Actions have been filed against Biovail and GSK by purported classes of direct and indirect purchasers who allege unlawful monopolization and other anti-trust violations related to the enforcement of Biovail's Wellbutrin XL patents and the filing, by Biovail, of citizen petitions. The Group's motion to dismiss the amended complaint of the indirect purchasers was granted in respect of some, but not all, of the claims of the class representatives and many of the claims asserted by the indirect purchasers. The case has proceeded to discovery with respect to the remaining claims as well as the ones brought by the purported class of direct purchasers.

#### Flonase

Purported direct and indirect purchaser class actions have been filed in the US District Court for the Eastern District of Pennsylvania alleging the Group illegally maintained monopoly power in the 'market' for *Flonase* and charged plaintiffs supracompetitive prices. Additionally, a suit has been filed by Roxane Laboratories, Inc., a generic competitor, seeking lost profits from the Group's alleged actions unlawfully delaying Roxane's entry into the market. The predicate for all of these allegations was the filing by the Group of allegedly sham citizen petitions and subsequent litigation. The Group has successfully narrowed the claims of the purported class of indirect purchasers through motions to dismiss their complaint and amended complaints. The Group's motion to dismiss Roxane's complaint was recently denied. Discovery with regard to all parties is scheduled to conclude in Q1 2010.

#### **Commercial and corporate**

#### Securities class actions

In November 2007, attorneys purporting to represent a class of purchasers of GlaxoSmithKline shares and ADS filed an amended consolidated complaint against the Group and senior officers in the US District Court for the Southern District of New York. It alleged that the Group and the individual defendants violated US securities laws and artificially inflated the price of GlaxoSmithKline's stock by misleading investors about the safety of Avandia. The amended consolidated complaint also alleges that several current and former senior officers and members of the Group engaged in insider trading. A motion to dismiss the complaint has been filed on behalf of the Group and the individual defendants. In May 2008, the District Court entered an order dismissing the case as to all defendants. Plaintiffs filed an appeal with the US Court of Appeals for the Second Circuit. In August 2009, the Court of Appeals affirmed the District Court's dismissal. This matter has now concluded.

GSK Annual Report 2009

[E/O]

U08350.SUB, DocName: 20-F, Doc: 1, Page: 179



#### 176

#### Notes to the financial statements

#### 44 Legal proceedings continued

On 6th July 2009, a class action suit brought on behalf of current and former employees of Stiefel Laboratories, Inc., was filed in US District Court for the Southern District of Florida. The complaint alleges that Stiefel and its officers and directors violated US Employee Retirement Income Security Act (ERISA) and federal and state securities laws by inducing Stiefel employees to sell their shares in the employee stock plan back to Stiefel company at a greatly undervalued price and without disclosing to employees that Stiefel was about to be sold. In January, defendants' motion to dismiss was granted in part and denied in part. Specifically, while the Court determined that the ERISA claims against the individual Stiefel defendants as well as the federal securities claims against the individual defendants and Stiefel could go forward, the Court dismissed the Florida Securities Act and common law breach of fiduciary duty claims holding that ERISA pre-empts state and common law, as well as a malpractice claim against Stiefel's former accountants.

#### Wage and hour claims

In December 2006, two purported class actions were filed against the Group on behalf of the entire Group's US pharmaceutical sales representatives. These actions, which were filed in or transferred to the US District Court for the Central District of California, initially alleged that those representatives are not 'exempt' employees under California law and/or the US Fair Labor Standards Act and are consequently entitled to overtime pay, among other things.

Plaintiffs subsequently amended their complaints to assert a class action, limited solely to pharmaceutical sales representatives working in California, and only asserting claims under California's wage and hour laws.

The suits seek a variety of compensatory, punitive and statutory damages. The Group moved for summary judgement dismissing the claims of the putative class representatives on the ground that they were exempt employees. The Court held that there are appeals pending in the United States Court of Appeals for the Ninth Circuit in cases involving other manufacturers 'with virtually the same factual and legal arguments'. It therefore deferred ruling on the summary judgement motion and stayed any further activity in the case until the appellate court rules in at least one of the other companies' pending cases.

GSK Annual Report 2009

A third case, filed in the US District Court for the District of Arizona in November 2008, sought to establish a nationwide collective action on behalf of the entire Group's US pharmaceutical sales representatives on the ground that those representatives were not exempt employees under the US Fair Labor Standards Act. Plaintiffs sought double damages for all overtime allegedly worked by the Group's pharmaceutical sales representatives over a three year period. In November 2009, the Court granted the Group's motion for summary judgment and dismissed the lawsuit on the ground that the sales representatives were 'exempt' employees under the outside sales exemption to the US Fair Labor Standards Act. Plaintiffs asked the Court to reconsider and amend its judgment based on the rationale advanced by the US Department of Labor in a brief the Department had filed in a case involving another company. On 1st February 2010, the Court reaffirmed its dismissal the action. Plaintiffs subsequently filed a notice that they are appealing the decision to the US Court of Appeals for the Ninth Circuit.

#### Environmental matters

GSK has been notified of its potential responsibility relating to past operations and its past waste disposal practices at certain sites, primarily in the USA. Some of these matters are the subject of litigation, including proceedings initiated by the US federal or state governments for waste disposal, site remediation costs and tort actions brought by private parties.

GSK has been advised that it may be a responsible party at approximately 29 sites, of which 14 appear on the National Priority List created by the Comprehensive Environmental Response Compensation and Liability Act (Superfund). These proceedings seek to require the operators of hazardous waste facilities, transporters of waste to the sites and generators of hazardous waste disposed of at the sites to clean up the sites or to reimburse the government for cleanup costs. In most instances, GSK is involved as an alleged generator of hazardous waste. Although Superfund provides that the defendants are jointly and severally liable for cleanup costs, these proceedings are frequently resolved on the basis of the nature and quantity of waste disposed of by the generator at the site. GSK's proportionate liability for cleanup costs has been substantially determined for about 20 of the sites referred to above.

GSK's potential liability varies greatly from site to site. While the cost of investigation, study and remediation at such sites could, over time, be substantial, GSK routinely accrues amounts related to its share of the liability for such matters.

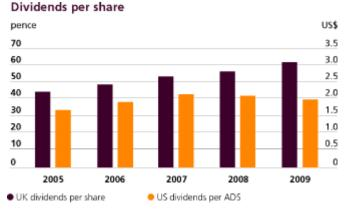
### Shareholder information

The shareholder information section includes the financial record presenting historical information prepared in accordance with IFRS as adopted by the European Union, and also with IFRS as issued by the IASB, and the full product development pipeline. The section also discusses shareholder return in the form of dividends and share price movements and provides other information for shareholders.

The share price movements and dividends are shown by the graphs below. Details of the price movements and dividends are on pages 193 to 194.







#### Analysis of shareholdings at 31st December 2009

	Number of accounts	% of total accounts	% of total shares	Number of shares
Holding of shares				
Up to 1,000	118,849	72	1	42,629,294
1,001 to 5,000	36,802	22	1	78,738,160
5,001 to 100,000	8,503	5	2	124,902,813
100,001 to 1,000,000	875	1	6	312,712,630
Over 1,000,000	423	_	90	5,106,145,822
	165,452	100	100	5,665,128,719
Held by				
Nominee companies	27,603	17	74	4,176,525,968
Investment and trust companies	44	-	_	2,385,639
Insurance companies	9	-	_	5,144
Individuals and other corporate bodies	137,794	83	5	276,192,537
BNY (Nominees) Limited	1	-	13	735,825,273
Held as Treasury shares by GlaxoSmithKline	1	-	8	474,194,158
	165,452	100	100	5,665,128,719

The Bank of New York Mellon's holding held through BNY (Nominees) Limited represents the company's ADR programme, whereby each ADS represents two Ordinary Shares of 25p nominal value. At 19th February 2010, BNY (Nominees) Limited held 735,816,825 Ordinary Shares representing 14.17% of the issued share capital excluding Treasury shares at that date.

At 19th February 2010, the number of holders of shares in the USA was 1,088 with holdings of 1,310,916 shares, and the number of registered holders of the ADR was 33,963 with holdings of 367,903,742 ADR. Certain of these shares and ADR were held by brokers or other nominees. As a result the number of holders of record or registered holders in the USA is not representative of the number of beneficial holders or of the residence of beneficial holders.

GSK Annual Report 2009

Phone

177

BOWNE INTEGRATED TYPESETTING SYSTEM Site: BOWNE OF LONDON Name: GLAXOSMITHKLINE [E/O]

U08350.SUB, DocName: 20-F, Doc: 1, Page: 180

CRC: 41595 EDGAR 2

[E/O]

U08350.SUB, DocName: 20-F, Doc: 1, Page: 181

CRC: 57598 EDGAR 2

#### 178

#### Shareholder information

#### Quarterly trend

An unaudited analysis of the Group results and pharmaceutical sales by therapeutic area is provided by quarter in Sterling for the financial year 2009.

Income statement – total		12 month	s 2009		Q	4 2009
	£m	CER%	£%	£m	CER%	£%
Turnover – Pharmaceuticals	23,714	2	16	6,916	15	19
– Consumer Healthcare	4,654	7	17	1,178	5	6
Total turnover	28,368	3	16	8,094	13	17
Cost of sales	(7,380)	6	15	(2,119)	4	8
Selling, general and administrative	(9,592)	6	25	(2,954)	13	29
Research and development	(4,106)	1	12	(1,127)	(9)	(7)
Other operating income	1,135			553		
Operating profit	8,425	4	18	2,447	68	55
Finance income	70			5		
Finance costs	(783)			(213)		
Profit on disposal of interest in associate	115					
Share of after tax profits of associates and joint ventures	64			11		
Profit before taxation	7,891	4	19	2,250	77	61
Taxation	(2,222)			(582)		
Tax rate %	28.2 %			25.9 %		
Profit after taxation for the period	5,669	6	20	1,668	79	64
Profit attributable to minority interests	138			38		
Profit attributable to shareholders	5,531			1,630		
Basic earnings per share (pence)	109.1p	8	23	32.1p	82	66
Diluted earnings per share (pence)	108.2p			31.8p		

### Income statement – results before major restructuring

Total turnover	28,368	3	16	8,094	13	17
Cost of sales	(7,095)	13	23	(2,098)	22	28
Selling, general and administrative	(9,200)	6	25	(2,780)	11	26
Research and development	(3,951)	2	13	(1,092)	(2)	-
Other operating income	1,135			553		
Operating profit	9,257	(1)	12	2,677	37	27
Finance income	70			5		
Finance costs	(780)			(213)		
Profit on disposal of interest in associate	115					
Share of after tax profits of associates and joint ventures	64			11		
Profit before taxation	8,726	(1)	12	2,480	40	29
Taxation	(2,443)			(646)		
Tax rate %	28.0 %			26.0 %		
Profit after taxation for the period	6,283	_	13	1,834	42	32
Profit attributable to minority interests	138			38		
Profit attributable to shareholders	6,145			1,796		
Adjusted earnings per share (pence)	121.2p	2	16	35.4p	43	33
Diluted earnings per share (pence)	120.3p			35.1p		

The calculation of results before major restructuring is described in Note 1 to the financial statements, 'Presentation of the financial statements'.

BOWNE INTEGRATED TYPESETTING SYSTEM Site: BOWNE OF LONDON Name: GLAXOSMITHKLINE CRC: 16000 EDGAR 2 [E/O]

U08350.SUB, DocName: 20-F, Doc: 1, Page: 182

#### Shareholder information

		Q3 2009			Q2 2009			Q1 2009
£m	CER%	£%	£m	CER%	£%	£m	CER%	£%
5,593	2	14	5,582	(4)	13	5,623	(6)	18
1,165	8	17	1,165	<b>`</b> 9	23	1,146	4	25
6,758	3	15	6,747	(2)	15	6,769	(5)	19
(1,782)	5	12	(1,692)	`1´	12	(1,787)	(17)	31
(2,146)	4	18	(2,292)	4	28	(2,200)	<b>`</b> 1´	26
(882)	(5)	1	(973)	4	19	(1,124)	20	44
123			405			54		
2,071	7	25	2,195	(5)	13	1,712	(40)	(13)
19			18			28		
(199)			(168)			(203)		
						115		
22			17			14		
1,913	5	23	2,062	(6)	12	1,666	(40)	(11)
(542)			(601)			(497)		
<u>28.3</u> %			<u>    29.1 %</u>			<u>    29.8 </u> %		
1,371	11	30	1,461	(7)	12	1,169	(41)	(12)
36			26			38		
1,335			1,435			1,131		
26.3p	11	31	28.3p	(4)	15	22.3p	(39)	(9)
26.1p			28.1p			22.2p		
						·		
6,758	3	15	6,747	(2)	15	6,769	(5)	19
(1,732)	11	19	(1,621)	6	18	(1,644)	13	27
(2,064)	9	24	(2,227)	3	26	(2,129)	(1)	24
(862)	(4)	3	(923)	-	15	(1,074)	14	38
123	(0)		405	(0)		54	(01)	(4)
2,223	(3)	12	2,381	(6)	12	1,976	(31)	(4)
19			18			28		
(199)			(166)			(202)		
22			17			115 14		
	(5)	10		(6)	11		(01)	(0)
2,065 (585)	(5)	10	2,250 (652)	(6)	11	1,931 (560)	(31)	(2)
28.3 %			29.0 %			29.0 %		
1,480	(3)	12	1,598	(7)	11	1,371	(31)	(2)
36	(3)	14	26	(7)		38	(01)	(4)
36 1,444			26 1,572			38 1,333		
		10					(00)	0
28.5p	(3)	13	31.0p	(4)	14	26.3p	(28)	3
28.3p			<u>30.8</u> p			26.2p		

GSK Annual Report 2009

Phone: 020-7551-5000 Operator: BOL00010T Date: 1-MAR-2010 11:44:50.90 BOT U08350 182.00.00.00 0/5

[E/O]

U08350.SUB, DocName: 20-F, Doc: 1, Page: 183

CRC: 38579 EDGAR 2

## Phone: 020-7551-5000 Operator: BOL00010T Date: 1-MAR-2010 11:44:50.90 BOT U08350 183.00.00.00 0/5

#### 180

#### Shareholder information

#### Quarterly trend

#### Pharmaceutical turnover - total Group

			Q4 2009			Q3 2009			Q2 2009			Q1 2009
	£m	CER%	£%	£m	CER%	£%	£m	CER%	£%	£m	CER%	£%
Respiratory	1,914	7	11	1,594	6	18	1,734	6	25	1,735	1	28
Avamys/Veramyst	33	36	32	31	59	82	47	>100	>100	31	85	>100
Flixonase/Flonase	35	(14)	(17)	28	(21)	(15)	39	(46)	(40)	69	11	50
Flixotide/Flovent Seretide/Advair	222 1,366	3 7	7 10	169 1,152	_ 5	13 17	189 1,245	1 9	20 29	195 1,214	(6)	20 27
Serevent	61	(14)	(13)	54	(18)	(10)	1,245 59	(21)	(11)	62	(24)	(7)
Ventolin	139	28	34	110	28	41	112	23	40	116	23	51
Zyrtec	22	67	83	18	>100	>100	17	63	>100	18	9	64
Anti-virals	1,033	9	12	1,049	15	32	952	5	27	1,116	18	51
HIV	412	(3)	(1)	392	(7)	4	382	(10)	6	419	(8)	17
Agenerase, Lexiva	44	(9)	(6)	43	(3)	8	43	(8)	13	48	6	37
Combivir	109	(5)	(4)	102	(15)	-	102	(17)	(2)	112	(16)	7
Epivir	30	(17)	(17)	34	(14)	(3)	31	(24)	(9)	34	(21)	_
Epzicom/Kivexa Trizivir	149 49	11	16	131	6	19	129 48	6	24	137 56	10 (20)	38 4
Ziagen	49 27	(19) (7)	(17) (4)	48 26	(12) (11)	(2) (4)	40 25	(18) (19)	(4) (4)	27	(20)	8
					. ,		379	9	37	344	2	
Valtrex	222	(34)	(39)	349	(1)	15						38
Relenza	256	>100	>100	182	>100	>100	60	>100	>100	222	>100	>100
Zeffix	55		4	54	14	29	55	(4)	17	53	(13)	15
Central nervous system	504	(27)	(24)	418	(37)	(29)	449	(53)	(45)	499	(53)	(40)
Imigran/Imitrex	81	(50)	(50)	53	(74)	(72)	68	(65)	(61)	64	(68)	(61)
Lamictal Requip	132 65	(27) 3	(25) 12	121 43	(21) (30)	(11) (23)	103 51	(73) (22)	(68) (12)	144 50	(61) (56)	(50) (47)
Requip XL	40	85	100	31	87	>100	30	>100	>100	22	>100	>100
Seroxat/Paxil	139	(16)	(10)	120	(12)	7	138	(13)	9	126	(21)	4
Treximet	14	Ì15	8	15	>100	>100	12	25	50	14	_	-
Wellbutrin, Wellbutrin XL	22	(64)	(67)	16	(70)	(70)	30	(72)	(69)	64	(63)	(49)
Cardiovascular and urogenital	615	10	12	552	5	18	580	10	33	551	6	38
Arixtra	74	31	35	60	20	36	61	39	69	59	29	69
Avodart	143	16	19	131	14	28	134	21	46	122	12	44
Coreg Fraxiparine	31 60	(46) 2	(49) 3	39 56	(30) (12)	(22) (5)	51 58	(9) (9)	16	51 55	(23) (8)	6 8
Levitra	17	6	5	20	6	25	18	(9)	38	20	(8)	43
Lovaza	129	29	32	111	27	48	104	22	55	106	54	>100
Vesicare	29	26	26	25	17	39	26	31	63	24	21	71
Volibris	7	>100	>100	6	>100	>100	4			2		
Metabolic	300	(15)	(13)	284	(13)	(2)	303	(12)	6	294	(16)	8
Avandia products	191	(17)	(17)	185	(14)	(3)	198	(14)	2	197	(19)	3
Avandia	112	(24)	(24)	108	(19)	(8)	121	(19)	(3)	121	(23)	(1)
Avandamet Bonviva/Boniva	69 67	(3) (13)	(1) (12)	66 60	(6)	5 7	67 66	(7) (2)	10 18	66 62	(16) (4)	6 27
Anti-bacterials Augmentin	<b>409</b> 173	<b>2</b> 7	<b>3</b> 9	<b>376</b> 162	<b>3</b> 8	<b>11</b> 14	<b>381</b> 146	<b>3</b> 2	<b>16</b> 12	<b>426</b> 186	(1)	<b>17</b> 19
Oncology and emesis	170	17	23	149	4	16	166	19	42	144	1	27
Hycamtin Promacta	45 5	7	10	41 3	9	21	43 3	3	23	43 2	10	43
Tyverb/Tykerb	48	29	37	46	54	77	41	64	86	34	42	79
Zofran	24	35	41	23	(33)	(30)	30	(16)	(3)	32	(7)	10
Vaccines	1,523	78	91	802	(2)	10	756	14	31	625	18	43
Boostrix	35	100	>100	39	55	77	39	78	>100	26	62	100
Cervarix	38	(33)	(31)	28	(40)	(35)	73	>100	>100	48	>100	>100
Fluarix, FluLaval	42	(33)	(36)	147	(14)	2	14	>100	>100	6	-	-
Flu pandemic	836	>100	>100	11	-	10	30	(26)	(12)	6	20	20
Hepatitis Infanrix, Pediarix	151 153	(19) (24)	(18) (21)	170 167	(12) (10)	(2)	195 154	(2) (20)	17 (8)	149 175	(12)	7 14
Rotarix	70	(24)	(21)	84	(10) 92	(1) >100	71	(20) 69	(8) >100	57	(5) 74	>100
Synflorix	48			13			12		-			
Other	311	17	20	258	15	24	261	(1)	13	233	(25)	(11)
	6,779	13	17	5,482		12	5,582	(4)	13	5,623	((6)	18
Stiefel products	137	-	-	111	_	-	0,001			0,010	(	
	6,916	15	19	5,593	2	14						
	- ,			.,								

Pharmaceutical turnover includes co-promotion income.

U08350.SUB, DocName: 20-F, Doc: 1, Page: 184

CRC: 32659 EDGAR 2

Phone

## : 020-7551-5000 Operator: BOL00010T Date: 1-MAR-2010 11:44:50.90 BOT U08350 184.00.00.00 0/2

#### Shareholder information

Quarterly trend

#### Pharmaceutical turnover – USA

			Q4 2009			Q3 2009			Q2 2009			Q1 2009
	£m	CER%	£%	£m	CER%	£%	£m	CER%	£%	£m	CER%	£%
Respiratory Avamys/Veramyst Flixonase/Flonase Flixotide/Flovent Seretide/Advair Serevent Ventolin Zyrtec	<b>910</b> 15 6 115 704 20 48 -	5 (17) (25) 9 3 (9) 100 –	7 (17) (25) 12 4 (9) >100 -	<b>744</b> 15 3 85 587 16 35 	2 8 (57) 4 (1) (18) >100 -	17 25 (57) 20 14 (6) >100 	<b>825</b> 18 8 97 648 18 32 	5 7 (82) 12 7 (13) >100 	34 29 (76) 43 37 13 >100 -	844 20 10 99 653 19 38 	(1) 17 100 (4) (5) (18) >100 	<b>37</b> 67 >100 32 31 12 >100 -
Anti-virals HIV Agenerase, Lexiva Combivir Epivir Epzicom/Kivexa Trizivir Ziagen Valtrex Relenza Zeffix	<b>413</b> 189 25 47 12 63 26 13 129 62 4	(14) (3) (4) (9) (7) 13 (19) (7) (45) >100 	(17) (2) (4) (11) (14) 15 (19) (7) (54) >100 	<b>500</b> 168 24 43 12 52 23 13 265 45 45 4	8 (5) (10) (9) 2 (13) 10 3 >100 	26 10 14 5 9 18 (4) 30 19 >100 	<b>496</b> 164 23 44 11 50 25 11 291 19 5	10 (8) 6 (15) (18) - (13) (18) 16 >100 (25)	<b>40</b> 15 28 7 - 28 9 - 49 >100 25	<b>488</b> 195 27 53 13 58 30 14 257 11 4	2 (8) 6 (16) (18) 5 (22) - 8 - 8 -	<b>41</b> 28 50 18 18 45 11 40 49 38 33
Central nervous system Imigran/Imitrex Lamictal Requip Requip XL Seroxat/Paxil Treximet Wellbutrin, Wellbutrin XL	<b>178</b> 43 72 16 12 10 14 10	(50) (64) (40) 27 >100 (47) 8 (79)	(50) (65) (39) 45 >100 (47) 8 (82)	<b>115</b> 19 64 (4) 7 5 15 4	(67) (89) (35) >(100) 75 (54) >100 (86)	(64) (88) (24) >(100) 75 (62) >100 (91)	<b>142</b> 33 45 6 8 13 12 20	(79) (79) (86) (78) - (31) 25 (81)	(74) (76) (83) (67) - (19) 50) (78)	<b>216</b> 28 86 8 5 14 14 14 54	(73) (83) (74) (90) - (61) - (68)	(64) (79) (64) (87) - (55) - (55)
Cardiovascular and urogenital Arixtra Avodart Coreg Fraxiparine Levitra	<b>375</b> 43 83 31  16	8 35 11 (45) –	<b>9</b> 39 11 (48) -	<b>336</b> 32 80 39 - 18	4 23 10 (31) - 7	<b>20</b> 45 27 (20) - 20	<b>360</b> 33 83 50 - 17	<b>12</b> 63 16 (7) –	<b>43</b> >100 51 16 _ 31	<b>344</b> 33 73 51 – 19	7 26 8 (23) - 8	<b>48</b> 74 49 6 - 46
Lovaza Vesicare Volibris	128 29 –	29 26 	31 26 _	111 25 –	25 17 –	48 39 -	104 26 -	24 31 _	58 63	105 24 _	52 21 _	>100 71 _
Metabolic Avandia products Avandia Avandamet Bonviva/Boniva	<b>150</b> 109 69 33 41	(18) (17) (22) (3) (20)	(18) (17) (22) (3) (20)	<b>132</b> 97 62 29 35	(15) (14) (18) (8) (17)	(3) (2) (7) 12 (3)	<b>149</b> 107 71 29 41	(17) (19) (22) (8) (11)	<b>7</b> 3 (1) 16 14	<b>150</b> 112 74 31 38	(18) (18) (25) (4) (15)	<b>13</b> 13 4 29 15
Anti-bacterials Augmentin	<b>41</b> 9	<b>(16)</b> (33)	<b>(18)</b> (40)	<b>39</b> 9	<b>(15)</b> (22)	(3)	<b>46</b> 11	<b>(8)</b> 13	<b>18</b> 38	<b>47</b> 16	<b>(24)</b> (29)	<b>4</b> (6)
Oncology and emesis Hycamtin Promacta Tyverb/Tykerb Zofran	<b>86</b> 26 5 14 (1)	<b>30</b> 4 (7) 100	<b>34</b> 4 - 90	64 24 3 12 (1)	(11) - (8) (100)	 	88 24 3 17 4	<b>19</b> 5 - 18 (25)	<b>54</b> 26 - 55 -	<b>70</b> 26 2 11 7	(12) 6 - (20) 67	21 53 − 10 >100
Vaccines Boostrix Cervarix Fluarix, FluLaval Flu pandemic Hepatitis Infanrix, Pediarix Rotarix Synflorix	<b>294</b> 17 4 5 162 51 27 17 -	55 >100 - (64) >100 (27) (50) - -	65 >100 - (77) >100 (31) (52) - -	<b>206</b> 24 - 63 - 67 30 22	(20) 54 - (19) - (29) (52) >100	(6) 85 - (18) (46) >100	<b>196</b> 21 - 3 25 87 38 22 -	<b>22</b> 78 - - 2 (43) -	58 >100 - - 32 (22) - -	<b>119</b> 11 - - 52 39 15 -	(21) 60 - (28) (41) -	<b>9</b> >100 - (2) (24) -
Other	3 2,450	67 (4)	- (3)	7 2,143	(75) (12)	(13) 2	2 2,304	>100 (15)	>100 8	5 2,283	_ (22)	25 7

Pharmaceutical turnover includes co-promotion income.

GSK Annual Report 2009

[E/O]

CRC: 53444 EDGAR 2

#### 182

#### Shareholder information

#### Quarterly trend

#### Pharmaceutical turnover – Europe

			Q4 2009			Q3 2009			Q2 2009			Q1 2009
	£m	CER%	£%	£m	CER%	£%	£m	CER%	£%	£m	CER%	£%
Respiratory	594	4	8	511	7	14	550	2	11	546	(1)	12
Avamys/Veramyst	11	83	83	9	>100	>100	16	>100	>100	9	>100	>100
Flixonase/Flonase	10	(17)	(17)	9	(18)	(18)	12	(25)	(25)	12	(23)	(8)
Flixotide/Flovent	49	(4)	(2)	38	(5)		43	(5)	_	48	(2)	9
Seretide/Advair	436	7	11	378	9	17	401	3	13	394	-	14
Serevent	29	(15)	(12)	27	(16)	(16)	29	(18)	(15)	31	(22)	(16)
Ventolin Zyrtec	42	_	5	35	3	13	36	3	9	37	(3)	12
Zynec												
Anti-virals	251	7	12	247	13	24	236	(2)	8	340	45	63
HIV	155	(10)	(6)	155	(6)	3	156	(14)	(5)	169	(9)	8
Agenerase, Lexiva Combivir	14 37	(7) (14)	(7) (12)	15 36	(7) (13)	(5)	16 37	(13) (25)	(16)	17 41	(7) (17)	13 (2)
Epivir	11	(14)	(12)	12	(15)	(8)	12	(33)	(20)	14	(17)	(2)
Epzicom/Kivexa	63	5	11	60	10	20	59	(00)	9	62	10	29
Trizivir	19	(18)	(14)	19	(23)	(14)	20	(25)	(17)	24	(17)	
Ziagen	9	(11)	`_´	8	(13)	`_´	9	(20)	(10)	9	(11)	-
Valtrex	41	5	8	38	(3)	9	39	(3)	8	42	-	20
Relenza	39	>100	>100	38	-	-	25	>100	>100	110	-	-
Zeffix	7	(14)		7			8	17	33	7	(14)	
Central nervous system	146	(7)	(3)	139	(9)	(2)	144	(8)	1	145	(2)	12
Imiaran/Imitrex	25	(8)	-	23	(8)	(4)	23	(13)	(4)	25	(4)	9
Lamictal	39	(5)	-	38	(5)	ີ 3	38	(8)	_	39	ີ 3	18
Requip	37	(8)	(3)	34	(9)	(3)	35	3	13	32	(3)	10
Requip XL	27	67	80	23	100	>100	22	>100	>100	17	>100	>100
Seroxat/Paxil	22	(24)	(24)	22	(26)	(19)	27	(19)	(13)	28	(14)	-
Treximet	_	_	-	_	_	_	- 7	-	- 100	_	-	100
Wellbutrin, Wellbutrin XL	9	33	50	8	33	33	7	100	>100	6	67	100
Cardiovascular and urogenital	155	8	13	142	2	10	145	2	12	141	2	22
Arixtra	26	14	24	24	11	26	23	24	35	22	29	57
Avodart	39	12	18	36	10	24	37	21	32	36	7	29
Coreg	-	-	_	42	(15)	_ (11)	-	(15)	(7)	-	(10)	-
Fraxiparine Levitra	45 1	_	2	42	(15)	(11)	43 1	(15)	(7)	43 1	(10)	5
Lovaza	-	_	_	-	_	_	-	_	_	-	_	_
Vesicare	_	_	_	_	_	_	_	_	_	_	_	_
Volibris	7	>100	>100	5	>100	>100	4	_	_	2	-	-
Metabolic	69	(13)	(9)	67	(14)	(7)	71	(11)	(3)	68	(21)	(7)
Avandia products	40	(13)	(15)	42	(14)	(13)	46	(11)	(6)	43	(30)	(20)
Avandia	15	(25)	(25)	16	(25)	(20)	18	(20)	(10)	18	(27)	(18)
Avandamet	24	(12)	(8)	25	(12)	(4)	26	(18)	(7)	24	(32)	(23)
Bonviva/Boniva	23	(4)		22	<u>`11</u> ´	22	23	6	28	21	20	40
Anti-bacterials	181	(3)	1	146	(4)	4	146	(4)	4	189	(7)	8
Augmentin	82	7	11	68	2	10	61		7	84	(9)	6
Oncology and emesis	52	_	4	51	15	24	50	12	22	51	16	38
Hycamtin	15	7	7	14	8	17	15	17	25	15	9	36
Promacta	-	-	-	-	-	-	-	-	-	-	-	-
Tyverb/Tykerb	21	12	24	19	90	90	18	88	>100	17	>100	>100
Zofran	12	(25)	(25)	12	(20)	(20)	14	(25)	(13)	14	(25)	(13)
Vaccines	794	>100	>100	344	(3)	7	320	7	16	286	23	43
Boostrix	11	57	57	11	43	57	10	14	43	8	40	60
Cervarix	19	(58)	(58)	17	(61)	(55)	63	>100	>100	39	>100	>100
Fluarix, FluLaval	11	(43)	(48)	60	(10)	3	-	-	-	-	-	-
Flu pandemic	511	>100	>100	4	(60)	(60)	5	(86)	(86)	5	25	25
Hepatitis	64	(16)	(14)	65	-	7	72	(8)		61	(5)	9
Infanrix, Pediarix	101	(14)	(11)	105	8	18	91	(13)	(3)	109	14	35
Rotarix	14	8	8	14	9	27	12	20	20	13	22	44
Synflorix	11			11			10					
Other	119	12	16	87	25	30	84	-	5	74	(7)	4
Other	119 2,361	12 23	16 29	87 1,734	25	30 11	84 1,746	- 1	5 9	74 1,840	(7)	4 23

Pharmaceutical turnover includes co-promotion income.

U08350.SUB, DocName: 20-F, Doc: 1, Page: 186

CRC: 61456 EDGAR 2

## Phone: 020-7551-5000 Operator: BOL00010T Date: 1-MAR-2010 11:44:50.90 BOT U08350 186.00.00.00 0/2

#### Shareholder information

Quarterly trend

#### Pharmaceutical turnover – Rest of World

			Q4 2009			Q3 2009			Q2 2009			Q1 2009
	£m	CER%	£%	£m	CER%	£%	£m	CER%	£%	£m	CER%	£%
Respiratory Avamys/Veramyst Flixonase/Flonase Flixotide/Flovent Seretide/Advair Serevent Ventolin Zyrtec	<b>410</b> 7 19 58 226 12 49 22	17 >100 (9) (2) 23 (20) 15 67	<b>25</b> >100 (14) 5 32 (20) 20 83	<b>339</b> 7 16 46 187 11 40 18	14 >100 (7) (3) 15 (27) - >100	28 >100 7 15 30 - 5 >100	<b>359</b> 13 19 49 196 12 44 17	16 >100 6 (11) 27 (38) (3) 63	<b>33</b> >100 19 4 5 (25) 10 >100	<b>345</b> 2 47 48 167 12 41 18	9 	<b>36</b> 62 12 52 (8) 11 64
Anti-virals HIV Agenerase, Lexiva Combivir Epivir Epzicom/Kivexa Trizivir Ziagen Valtrex Relenza Zeffix	<b>369</b> 68 5 25 7 23 4 5 5 52 155 44	71 12 (33) 26 (14) 24 (20) - (4) >100 2	85 15 (17) 32 - 35 (20) - 6 >100 5	<b>302</b> 69 4 23 10 19 6 5 46 99 43	32 (11) (23) (18) 6 67 (33) (16) >100 19	54 (7) - (26) (9) 19 100 (44) 2 >100 39	220 62 4 21 8 20 3 5 49 16 42	5 (5) (50) (13) 55 - (20) (15) - (5)	24 13 - 11 - 82 - 7 - 7 - 14	288 55 4 18 7 17 2 4 45 101 42	16 (6) 100 (17) (25) 27 (33) (50) (17) >100 (14)	<b>57</b> 12 100 - (13) 55 (33) (33) 10 >100 17
Central nervous system Imigran/Imitrex Lamictal Requip Requip XL Seroxat/Paxil Treximet Wellbutrin, Wellbutrin XL	180 13 21 12 1 107 - 3	4 - 11 22 - (8) - -	12 - 11 33 - 1 	<b>164</b> 11 19 13 1 93 - 4	11 (10) 20 13 - 1 - (33)	<b>34</b> 10 27 63 - 29 - 33	<b>163</b> 12 20 10 - 98 - 3	4 (6) - (8) - (20)	27 20 18 11 - 23 - (40)	<b>138</b> 11 19 10 - 84 - 4	(3) - 40 - (3) - 50	<b>30</b> 38 12 100 - 35 - 100
Cardiovascular and urogenital Arixtra Avodart Coreg Fraxiparine Levitra Lovaza Vesicare Volibris	<b>85</b> 5 21 - 15 - 1 -	25 100 58 - 7 - - -	<b>27</b> 67 75 - 7 - -	<b>74</b> 4 15 - 14 1 - - 1	14 67 50 - - - - -	<b>30</b> 33 50 - 17 - -	<b>75</b> 5 14 1 5 - - -	19  44 (100) 17  - -	<b>39</b> 67 56 - 25 - - -	66 4 13 - 12 - 1 -	<b>10</b> 50 50 - - - -	<b>32</b> 100 63 
Metabolic Avandia products Avandia Avandamet Bonviva/Boniva	<b>81</b> 42 28 12 3	(18) (29) 20 50	(7) (16) (26) 20 50	<b>85</b> 46 30 12 3	(10) (9) (16) 9 50	<b>5</b> (3) 9 50	<b>83</b> 45 32 12 2	(4) 2 (12) 38 100	<b>14</b> 10 (3) 50 –	<b>76</b> 42 29 11 3	(8) (14) 14 -	<b>15</b> 11 - 57 >100
Anti-bacterials Augmentin	<b>187</b> 82	<b>11</b> 16	<b>11</b> 17	<b>191</b> 85	<b>14</b> 17	<b>20</b> 20	<b>189</b> 74	<b>12</b> 3	<b>26</b> 14	<b>190</b> 86	<b>13</b> 20	<b>33</b> 43
Oncology and emesis Hycamtin Promacta Tyverb/Tykerb Zofran	32 4 - 13 13	<b>21</b> 50 >100	<b>33</b> 100 >100 18	34 3 - 15 12	<b>26</b> 100 - >100 (17)	<b>48</b> 50 - >100	<b>28</b> 4 - 6 12	<b>32</b> (50) >100	<b>47</b> - 100 9	23 2 - 6 11	11 50 - 100 -	<b>28</b> - >100 10
Vaccines Boostrix Cervarix Fluarix, FluLaval Flu pandemic Hepatitis Infanrix, Pediarix Rotarix Synflorix	435 7 15 26 163 36 25 39 37	<b>56</b> >100 50 4 >100 (8) (8) 6 -	66 >100 50 13 >100 (3) - 8 -	<b>252</b> 4 11 24 7 38 32 48 2	<b>20</b> 100 >100 (9) - 10 22 83 -	<b>33</b> 100 >100 4 − 23 39 100	<b>240</b> 8 10 11 - 36 25 37 2	<b>20</b> >100 100 83 - 7 (4) 20 -	<b>36</b> >100 >100 83 - 24 4 48 -	<b>220</b> 7 9 6 1 36 27 29	<b>46</b> 100 >100 - 3 14 39 -	<b>73</b> >100 >100 - 20 29 61
Other	189	20	24	164	16	23	175	(4)	17	154	(32)	(18)
	1,968	28	36	1,605	16	31	1,532	10	28	1,500	6	32

Pharmaceutical turnover includes co-promotion income.

GSK Annual Report 2009

[E/O]

U08350.SUB, DocName: 20-F, Doc: 1, Page: 187

CRC: 7688 EDGAR 2

#### 184

#### Shareholder information

#### Quarterly trend

#### Consumer Healthcare turnover - total Group

			Q4 2009			Q3 2009			Q2 2009			Q1 2009
	£m	CER%	£%									
Over-the-counter medicines	612	4	6	567	9	19	573	13	29	567	5	30
alli	40	33	33	49	>100	>100	82	>100	>100	32	>100	>100
Breathe Right	22	(19)	(19)	23	5	21	20	(6)	11	27	24	59
Cold sore franchise	25	(11)	(11)	28	14	27	20	(11)	5	23	(5)	15
Nicotene replacement	90	(5)	(3)	79	(16)	(5)	88	12	35	82	12	41
Panadol	104	19	24	96	7	17	94	8	21	99	6	24
Tums	26	(4)	(4)	25		19	25	(5)	14	30	5	43
Oral healthcare	375	6	9	375	10	21	366	7	23	368	5	27
Aquafresh franchise	121	(2)	(1)	126	(2)	9	121	(1)	13	128	_	20
Biotene	7	>100	>100	7	_	_	6	_	_	6	-	-
Denture care	87	9	13	85	10	25	84	9	27	80	5	33
Sensodyne franchise	114	11	14	118	20	31	113	14	30	112	7	30
Nutritional healthcare	191	4	3	223	4	7	226	2	8	211	1	9
Horlicks	55	19	17	64	13	21	61	17	27	75	20	34
Lucozade	86	(2)	(3)	104	4	4	106	(4)	(1)	80	(12)	(7)
Ribena	38	_	3	40	(9)	(9)	44	(2)	2	38	(5)	3
	1,178	5	6	1,165	8	17	1,165	9	23	1,146	4	25

#### **Consumer Healthcare turnover – USA**

			Q4 2009		C	3 2009		C	2 2009			Q1 2009
	£m	CER%	£%	£m	CER%	£%	£m	CER%	£%	£m	CER%	£%
Over-the-counter medicines	185	(11)	(11)	174	(3)	12	183	1	28	180	4	44
alli	22	(18)	(21)	20	_	11	25	12	47	29	>100	>100
Breathe Right	11	(31)	(31)	15	_	15	10	(20)	-	14	11	56
Cold sore franchise	11	(27)	(27)	17	40	70	9	(22)	_	9	_	29
Nicotene replacement	63	(7)	(7)	58	(17)	(3)	68	13	45	58	11	53
Panadol	_	_	_	_	_	_	_	_	_	_	_	_
Tums	23			20		11	22	(5)	16	27	6	50
Oral healthcare	75	10	10	75	20	39	71	10	42	78	14	56
Aquafresh franchise	22	(12)	(15)	23	-	15	21	(6)	17	27	(5)	35
Biotene	5	>100	>100	4	-	_	5	_	_	5	_	_
Denture care	19	_	-	19	13	27	20	_	33	19	_	36
Sensodyne franchise	27	29	29	28	41	65	23	20	53	26	27	73
Nutritional healthcare	_	_	_	_	_	_	_	_	_	_	-	_
Horlicks	_	-	-	_	-	-	_	-	-	-	-	-
Lucozade	_	-	-	_	-	-	_	-	-	-	-	-
Ribena	-	-	-	-	-	-	-	_	-	-	-	-
	260	(5)	(5)	249	3	19	254	3	32	258	7	47

[E/O]

U08350.SUB, DocName: 20-F, Doc: 1, Page: 188

CRC: 16288 EDGAR 2

## Phone: 020-7551-5000 Operator: BOL00010T Date: 1-MAR-2010 11:44:50.90 BOT U08350 188.00.00.00 0/4

Shareholder information

Quarterly trend

#### Consumer Healthcare turnover – Europe

		(	24 2009			Q3 2009			Q2 2009		(	Q1 2009
	£m	CER%	£%	£m	CER%	£%	£m	CER%	£%	£m	CER%	£%
Over-the-counter medicines	221	17	18	186	27	31	185	31	38	156	(2)	8
alli	17	-	-	29	_	_	56	_	_	3	_	-
Breathe Right	5	(17)	(17)	5	-	25	5	_	_	7	20	40
Cold sore franchise	10	<b>(</b> 9)	<b>(</b> 9)	9	_	13	8	_	(11)	11	(10)	10
Nicotene replacement	19	6	6	13	_	_	15	8	15	17	6	6
Panadol	33	35	43	26	32	37	20	11	11	20	(11)	5
Tums	_			1								
Oral healthcare	196	1	4	190	3	9	190	4	12	184	1	16
Aquafresh franchise	72	(3)	(1)	75	(3)	4	71	(2)	8	73	(2)	14
Biotene	1	_	_	1	_	_	1	_	_	_	_	_
Denture care	33	-	3	32	15	19	32	7	19	28	-	17
Sensodyne franchise	50		4	48	7	12	50	7	16	47	2	15
Nutritional healthcare	107	(3)	(3)	125	(2)	(2)	130	(5)	(3)	95	(15)	(14)
Horlicks	6	_	_	4	(20)	(20)	4	(20)	(20)	5	(17)	(17)
Lucozade	74	(3)	(3)	92	2	3	92	(5)	(3)	65	(16)	(14)
Ribena	26	(4)	(4)	29	(12)	(12)	33	(6)	<u>(3</u> )	25	(7)	(7)
	524	6	8	501	9	13	505	10	16	435	(4)	5

#### Consumer Healthcare turnover – Rest of World

			Q4 2009		C	23 2009			Q2 2009			Q1 2009
	£m	CER%	£%									
Over-the-counter medicines	206	8	11	207	6	16	205	8	23	231	13	38
alli	1	(50)	(50)	-	_	-	1	_	_	-	-	-
Breathe Right	6	20	20	3	50	50	5	33	67	6	67	100
Cold sore franchise	4	100	100	2	(25)	(50)	3	-	>100	3	-	_
Nicotene replacement	8	(14)	14	8	(30)	(20)	5	20	-	7	50	75
Panadol	71	13	16	70	_	Ì11	74	7	23	79	11	30
Tums	3			4	(33)	33	3			3		
Oral healthcare	104	15	21	110	18	34	105	13	33	106	8	33
Aquafresh franchise	27	9	17	28	_	17	29	(4)	26	28	9	22
Biotene	1	_	_	2	-	-	_	_	_	1	_	_
Denture care	35	27	35	34	4	31	32	17	33	33	14	50
Sensodyne franchise	37	16	19	42	27	40	40	21	38	39	3	30
Nutritional healthcare	84	15	12	98	15	21	96	14	26	116	22	40
Horlicks	49	22	20	60	17	25	57	21	33	70	24	40
Lucozade	12	_	(8)	12	18	9	14	8	17	15	20	50
Ribena	12	10	20	11	-	-	11	11	22	13	-	30
	394	11	14	415	11	21	406	11	26	453	14	37

GSK Annual Report 2009

[E/O]

U08350.SUB, DocName: 20-F, Doc: 1, Page: 189

CRC: 34693 EDGAR 2

#### 186

#### Shareholder information

**Five year record** A record of financial performance is provided, analysed in accordance with current reporting practice. The information included in the Five year record is prepared in accordance with IFRS as adopted by the European Union and also with IFRS as issued by the International Accounting Standards Board.

	2009	2008	2007	2006	2005
Pharmaceutical turnover by therapeutic area	£m	£m	£m	£m	£m
Respiratory	6,977	5,817	5,032	4,991	5,050
Anti-virals	4,150	3,206	3,027	2,826	2,598
Central nervous system	1,870	2,897	3,348	3,642	3,219
Cardiovascular and urogenital	2,298	1,847	1,554	1,636	1,331
Metabolic	1,181	1,191	1,508	1,870	1,488
Anti-bacterials	1,592	1,429	1,323	1,363	1,513
Oncology and emesis	629	496	477	1,069	1,016
Vaccines	3,706	2,539	1,993	1,692	1,389
Other	1,311	959	901	924	979
	23,714	20,381	19,163	20,013	18,583
	2009	2008	2007	2006	2005
Pharmaceutical turnover by geographic area	£m	£m	£m	£m	£m
USA	9,180	8,894	9,273	10,353	9,106
Europe	7,681	6,483	5,560	5,437	5,458
Rest of World:	,				
Emerging markets	2,973	2,290	1,895	1,783	1,671
Japan	1,649	1,027	867	860	854
Asia Pacific	1,051	891	834	806	763
Canada	635	503	477	483	443
Other	545	293	257	291	288
Rest of World	6,853	5,004	4,330	4,223	4,019
	23,714	20,381	19,163	20,013	18,583
Pharmaceutical turnover includes co-promotion income.					

	2009	2008	2007	2006	2005
Consumer Healthcare turnover	£m	£m	£m	£m	£m
OTC medicines	2,319	1,935	1,788	1,561	1,515
Oral healthcare	1,484	1,240	1,049	993	943
Nutritional healthcare	851	796	716	658	619
	4,654	3,971	3,553	3,212	3,077

U08350.SUB, DocName: 20-F, Doc: 1, Page: 190

## CRC: 37859 EDGAR 2

# Phone: 020-7551-5000 Operator: BOL00010T Date: 1-MAR-2010 11:44:50.90 BOT U08350 190.00.00.00 0/3

#### Shareholder information

	2009	2008	2007	2006	2005
Financial results – total	£m	£m	£m	£m	£m
Turnover	28,368	24,352	22,716	23,225	21,660
Operating profit	8,425	7,141	7,593	7,808	6,874
Profit before taxation	7,891	6,659	7,452	7,799	6,732
Profit after taxation	5,669	4,712	5,310	5,498	4,816
	pence	pence	pence	pence	pence
Basic earnings per share	109.1	88.6	94.4	95.5	82.6
Diluted earnings per share	108.2	88.1	93.7	94.5	82.0
	2009	2008	2007		
Financial results – before major restructuring	£m	£m	£m		
Turnover	28,368	24,352	22,716		
Operating profit	9,257	8,259	7,931		
Profit before taxation	8,726	7,782	7,790		
Profit after taxation	6,283	5,551	5,571		
	pence	pence			
Adjusted earnings per share	121.2	104.7			
Adjusted diluted earnings per share	120.3	104.1			
	2009	2008	2007	2006	2005
	millions	millions	millions	millions	millions
Weighted average number of shares in issue:					
Basic	5,069	5,195	5,524	5,643	5,674
Diluted	5,108	5,226	5,567	5,700	5,720
	%	<u>%</u>	%	%	%
Return on capital employed	82.8	73.1	76.2	90.6	99.7
Return on capital employed is calculated as total profit before	ore taxation as a pe	rcentage of avera	age net assets ove	er the year.	

	2009	2008	2007	2006	2005
Balance sheet	£m	£m	£m	£m	£m
Non-current assets	25,292	22,124	17,377	14,561	14,021
Current assets	17,570	17,269	13,626	10,992	13,177
Total assets	42,862	39,393	31,003	25,553	27,198
Current liabilities	(12,118)	(10,017)	(10,345)	(7,265)	(9,511)
Non-current liabilities	(20,002)	(21,058)	(10,748)	(8,640)	(10,117)
Total liabilities	(32,120)	(31,075)	(21,093)	(15,905)	(19,628)
Net assets	10,742	8,318	9,910	9,648	7,570
Shareholders' equity	10,005	7,931	9,603	9,386	7,311
Minority interests	737	387	307	262	259
Total equity	10,742	8,318	9,910	9,648	7,570

[E/O]

U08350.SUB, DocName: 20-F, Doc: 1, Page: 191

CRC: 53246 EDGAR 2 Phone

#### 188

#### Shareholder information

#### Number of employees

	2009	2008	2007	2006	2005
USA	22,594	21,176	24,838	24,726	23,822
Europe	42,048	44,677	46,869	45,758	43,999
Rest of World:					
Asia Pacific, including China	21,011	18,983	17,525	17,570	15,991
Japan	3,264	3,174	3,284	3,195	3,098
Middle East, Africa	3,619	3,403	3,156	3,204	5,682
Latin America	5,169	5,228	5,249	5,856	5,664
Canada	2,208	2,362	2,562	2,386	2,472
Rest of World	35,271	33,150	31,776	32,211	32,907
	99,913	99,003	103,483	102,695	100,728
Manufacturing	31,162	32,622	33,995	33,235	31,615
Selling	44,621	42,430	44,499	44,484	44,393
Administration	9,405	8,787	8,960	9,024	9,225
Research and development	14,725	15,164	16,029	15,952	15,495
	99,913	99,003	103,483	102,695	100,728

The geographic distribution of employees in the table above is based on the location of GSK's subsidiary companies. The number of employees is the number of permanent employed staff at the end of the financial period. It excludes those employees who are employed and managed by GSK on a contract basis.

#### **Exchange rates**

As a guide to holders of ADS, the following tables set out, for the periods indicated, information on the exchange rate of US dollars for Sterling as reported by the Federal Reserve Bank of New York ('noon buying rate').

Average		2009 1.56	2008 1.85	2007 2.00	2006 1.85	2005 1.81
The average rate for the year is cal	culated as the average of th	ne noon buying	rates for each day	of the year.		
	Feb 2010	Jan 2010	Dec 2009	Nov 2009	Oct 2009	Sept 2009
High	1.60	1.64	1.67	1.68	1.66	1.67
Low	1.54	1.59	1.59	1.64	1.58	1.59

As at 31st December 2008, the Federal Reserve Bank of New York ceased publishing noon buying rates. The Bank of England 4pm buying rates have been used for subsequent calculations.

The 4pm buying rate on 19th February 2010 was  $\pounds 1 = US\$1.54$ .

## Product development pipeline

U08350.SUB, DocName: 20-F, Doc: 1, Page: 192 Description: GLAXO

Key
-----

- In-license or other alliance relationship with third party
- † S Month of first submission Month of first regulatory approval (for MAA, this is the first A EU approval letter)

BOWNE INTEGRATED TYPESETTING SYSTEM Site: BOWNE OF LONDON Name: GLAXOSMITHKLINE

[E/O]

CRC: 24766

EDGAR 2

- AL/CR Month Approvable or Complete Response Letter received indicates that ultimately approval can be given subject to resolution of outstanding queries PO Month of EU Positive Opinion
- ΤA FDA Tentative Approval

BLA	Biological License Application
MAA	Marketing Authorisation Application (Europe)
NDA	New Drug Application (USA)
Phase I	Evaluation of clinical pharmacology, usually conducted in volunteers
Phase II	Determination of dose and initial evaluation of efficacy, conducted in a small number of patients
Phase III	Large comparative study (compound versus placebo and/or established treatment) in patients to establish clinical benefit and safety

 $\begin{array}{c} \mbox{Phone: } 020\text{-}7551\text{-}5000 & \mbox{Operator: BOL00010T} & \mbox{Date: } 1\text{-}MAR\text{-}2010 11\text{:}44\text{:}50.90 \\ \hline \mbox{BOT } 008350 & 192.00.00.00 & 0/9 \\ \end{array}$ 

MAA and NDA/BLA Regulatory milestones shown in the table below are those that have been achieved. Future submission dates are not included in this list.

				review n	Regulatory nilestones
Compound	Туре	Indication	Phase	MAA	NDA/BLA
Pionhormocouticolo					
Biopharmaceuticals	managlanal antihadu	Alahaimar'a diagona			
933776	monoclonal antibody	Alzheimer's disease	1		
1070806	monoclonal antibody	metabolic disease	1		
1223249	monoclonal antibody	amyotrophic lateral sclerosis	1		
2401502†	domain antibody targeted	malignant melanoma	I		
	multi-component vaccine				
APN01 <sup>†</sup>	recombinant human angiotensin	acute respiratory distress syndrome	I		
	converting enzyme 2				
iboctadekin† (+ <i>Doxil</i> )	IL18 immunomodulator (+ topoisomerase II	ovarian cancer	I		
	inhibitor)	· ··· · · ·			
iboctadekin† (+ rituximab)	IL18 immunomodulator (+ anti-CD20	follicular lymphoma	I		
	monoclonal antibody)				
otelixizumab <sup>†</sup>	anti-CD3 monoclonal antibody (s.c.)	type 1 diabetes	I.		
249320	monoclonal antibody	stroke	II		
315234	monoclonal antibody	rheumatoid arthritis	II		
679586	monoclonal antibody	severe asthma	II		
Arzerra (ofatumumab)†	anti-CD20 human monoclonal antibody	follicular lymphoma (relapsed patients)	II		
<i>Benlysta</i> (belimumab) <sup>†</sup>	anti-B lymphocyte stimulator monoclonal antibody	systemic lupus erythematosus	11		
	(s.c.)				
mepolizumab	anti-IL5 monoclonal antibody	severe asthma & nasal polyposis	II		
ofatumumab†	anti-CD20 human monoclonal antibody	multiple sclerosis	II		
Arzerra (ofatumumab)†	anti-CD20 human monoclonal antibody	chronic lymphocytic leukaemia, first line therapy &	III		
		use in relapsed patients			
Arzerra (ofatumumab)†	anti-CD20 human monoclonal antibody	diffuse large B cell lymphoma (relapsed patients)	III		
Arzerra (ofatumumab)†	anti-CD20 human monoclonal antibody	follicular lymphoma (refractory patients)	111		
<i>Benlysta</i> (belimumab) <sup>†</sup>	anti-B lymphocyte stimulator monoclonal antibody	systemic lupus erythematosus	III		
	(i.v.)				
denosumab <sup>†</sup>	anti-receptor activator for nuclear kappa (RANK) ligand human monoclonal antibody	bone metastatic disease	III		
denosumab <sup>†</sup>	anti-RANK ligand human monoclonal antibody	hormone ablative/chemotherapy bone loss in cancer patients	III		
ofatumumab <sup>†</sup>	anti-CD20 human monoclonal antibody	rheumatoid arthritis	Ш		
otelixizumab <sup>†</sup>	anti-CD3 monoclonal antibody (i.v.)	type 1 diabetes	III		
Syncria <sup>†</sup>	glucagon-like peptide 1 agonist	type 2 diabetes	III		
Prolia (denosumab)†	anti-RANK ligand human monoclonal antibody	post-menopausal osteoporosis	Submitted	PO:Dec09	) N/A
Arzerra (ofatumumab)†	anti-CD20 human monoclonal antibody	chronic lymphocytic leukaemia (refractory patients)	Approved		A:Oct09
	· · · · · ·				
Cardiovascular & Meta		anaamia			
1278863 1521498	prolyl hydroxylase inhibitor	anaemia	1		
	mu-opioid receptor inverse agonist	obesity	I		
1614235 <sup>†</sup> 2245840	sodium dependent glucose transport (SGLT1) inhibitor SIRT1 activator	type 2 diabetes sarcopaenia (also COPD & psoriasis)	1		
			1		
184072	SIRT1 activator	type 2 diabetes (also haematologic cancers)	11 11		
256073	high affinity nicotinic acid receptor (HM74A) agonist	dyslipidaemia			
557296	oxytocin antagonist	premature ejaculation	11		
1292263	gastrin-releasing peptide (GPR119) receptor agonist	type 2 diabetes	II		
1362885	glycogen phosphorylase inhibitor	type 2 diabetes	II		
2245840	SIRT1 activator	type 2 diabetes (also COPD & haematologic cancers)	II		
losmapimod	p38 kinase inhibitor	cardiovascular disease (also COPD, pain & depression)	II		
retosiban (221149)	oxytocin antagonist	threatened pre-term labour	II		
rilapladib†	Lp-PLA2 inhibitor	atherosclerosis	II		
Avandamet XR	PPAR gamma agonist + metformin	type 2 diabetes – extended release	III	N/A	
Avandia + simvastatin	PPAR gamma agonist + statin	type 2 diabetes	III	N/A	
darapladib <sup>†</sup>	Lp-PLA2 inhibitor	atherosclerosis	III		
Arixtra	synthetic factor Xa inhibitor	treatment of acute coronary syndrome	Approved	A:Aug07	AL:Feb07
Avandia	PPAR gamma agonist	prevention of disease progression	Approved	A:Apr09	& Sep07 A:Jul08
		F	pprotod	p. 00	

U08350.SUB, DocName: 20-F, Doc: 1, Page: 193 Description: GLAXO



## Phone: 020-7551-5000 Operator: BOL00010T Date: 1-MAR-2010 11:44:50.90 BOT U08350 193.00.00.00 0/11

#### 190

#### Product development pipeline

					Regulatory nilestones
Compound	Туре	Indication	Phase	MAA	NDA/BLA
Infectious Diseases					
932121	plasmodium electron transport chain inhibitor	malaria			
945237 1322322	topoisomerase II inhibitor novel class antibacterial agent	treatment of bacterial infections treatment of bacterial infections			
Relenza <sup>†</sup>	neuraminidase inhibitor (i.v.)	treatment of influenza			
sitamaguine	8-aminoguinoline	treatment of visceral leishmaniasis	"		N/A
tafenoquine <sup>†</sup>	8-aminoquinoline	Plasmodium vivax malaria			
Neurosianas					
Neurosciences 586529 <sup>†</sup>	CRF1 antagonist	depression & anxiety	1		
618334	dopamine D3 antagonist	drug dependency	i		
1014802	sodium channel blocker	bipolar disorder	I		
1034702	muscarinic acetylcholine agonist	dementia	1		
1144814	NK1/NK3 antagonist	schizophrenia	I		
163090	5HT1 antagonist	depression & anxiety	II		
239512	histamine H3 antagonist	dementia & schizophrenia			
561679 <sup>†</sup>	CRF1 antagonist	depression & anxiety			
649868 <sup>†</sup> 742457	orexin antagonist 5HT6 antagonist	sleep disorders dementia			
2402968 (PRO051)†	antisense oligonucleotide	Duchenne muscular dystrophy	11		
firategrast <sup>†</sup>	dual alpha4 integrin antagonist (VLA4)	multiple sclerosis	"		
Horizant (1838262)†	voltage-gated calcium channel modulator	migraine prophylaxis			
Horizant (1838262) <sup>†</sup>	voltage-gated calcium channel modulator	neuropathic pain	ü		
losmapimod	p38 kinase inhibitor	pain (also cardiovascular disease, COPD & depression)	Ш		
losmapimod	p38 kinase inhibitor	depression (also cardiovascular disease, COPD & pain)	11		
orvepitant	NK1 antagonist	depression & anxiety	II		
almorexant <sup>†</sup>	orexin antagonist	insomnia	III		
Horizant (1838262)†*	voltage-gated calcium channel modulator	restless legs syndrome	Submitted		CR:Feb10
retigabine†	neuronal potassium channel opener	epilepsy – partial seizures	Submitted	S:Oct09	S:Oct09
Lamictal XR Lamictal XR	sodium channel inhibitor sodium channel inhibitor	epilepsy – partial generalised tonic-clonic seizures, once-daily epilepsy – partial seizures, once-daily	Approved Approved	N/A N/A	A:Jan10 A:May09
2126458 2141795 184072 1120212† 2285921† foretinib (1363089)† <i>Revolade/Promacta</i> † <i>Tyverb/Tykerb</i> <i>Votrijent</i> (Dazopanib)	Pi3 kinase inhibitor AKT protein kinase inhibitor SIRT1 activator mitogen-activated protein kinase inhibitor (MEK1/2) thrombopoietin receptor agonist mesenchymal-epithelial transition factor (C-met) kinase inhibitor thrombopoietin receptor agonist Her2 and EGFR dual kinase inhibitor	cancer cancer haematologic cancers (also type 2 diabetes) cancer thrombocytopaenia papillary renal cell carcinoma and other cancers oncology-related thrombocytopaenia head & neck squamous cell carcinoma (unresectable disease) breast cancer, adjuvant therapy			
Votrient (pazopanib)	multi-kinase angiogenesis inhibitor	non-small cell lung cancer, first line & adjuvant therapy			
Votrient (pazopanib)	multi-kinase angiogenesis inhibitor	ovarian cancer, maintenance therapy			
Revolade/Promacta <sup>†</sup>	thrombopoietin receptor agonist	chronic liver disease induced thrombocytopaenia	III		
Revolade/Promacta <sup>†</sup>	thrombopoietin receptor agonist	hepatitis C induced thrombocytopaenia	III		
Tyverb/Tykerb	Her2 and EGFR dual kinase inhibitor	breast cancer, adjuvant therapy	III		
Tyverb/Tykerb	Her2 and EGFR dual kinase inhibitor	gastric cancer			
Tyverb/Tykerb	Her2 and EGFR dual kinase inhibitor	head & neck squamous cell carcinoma (resectable disease)			
Votrient (pazopanib)	multi-kinase angiogenesis inhibitor multi-kinase angiogenesis inhibitor +	sarcoma			
Votrient (pazopanib) + Tyverb/Tykerb	Her2 and EGFR dual kinase inhibitor	inflammatory breast cancer	111		
Avodart	5-alpha reductase inhibitor	reduction in the risk of prostate cancer	Submitted	S:Sep09	
Duodart (Avodart +	5-alpha reductase inhibitor + alpha blocker	benign prostatic hyperplasia – fixed dose combination	Submitted	S:Dec08	TA:Jan10
alpha blocker)	thrombonoistin recentor agonist	idionathia thromhooutana ania numura	Approved	DO Decoo	A:Nov08
Revolade/Promacta†	thrombopoietin receptor agonist	idiopathic thrombocytopaenic purpura	Approved	PO:Dec09 PO:Feb10	A:Nov08 A:Jan10
<i>Tyverb/Tykerb</i> <i>Votrient</i> (pazopanib)	Her2 and EGFR dual kinase inhibitor multi-kinase angiogenesis inhibitor	breast cancer, first line therapy renal cell cancer	Approved Approved	PO:Feb10 PO:Feb10	
volneni (pazopanio)	חמת-החמשי מועוטעפוופאש וווווטונטו	ופוומו נפוו נלוונפו	Approved	FO.1 6010	A.0009
Ophthalmalagy					
Ophthalmology pazopanib	multi-kinase angiogenesis inhibitor (oral)	age-related macular degeneration (also cancer indications)	1		
pazopanib	multi-kinase angiogenesis inhibitor (orai) multi-kinase angiogenesis inhibitor (eye drops)	age-related macular degeneration	I II		
pacopality	man anabe ungregeneois innoter (eye uropa)	ago rolatos matural degeneration			

\* See Note 40 to the financial statements, 'Post balance sheet events'.

U08350.SUB, DocName: 20-F, Doc: 1, Page: 194 Description: GLAXO

# Phone: 020-7551-5000 Operator: BOL00010T Date: 1-MAR-2010 11:44:50.90 BOT U08350 194.00.00.00 0/14

#### Product development pipeline

				Achieved	Regulatory
Compound	Туре	Indication	Phase	review m MAA	nilestones NDA/BLA
Respiratory & Immun	o-inflammation				
610677	p38 kinase inhibitor (inhaled)	COPD	1		
681323	p38 kinase inhibitor (i.v.)	acute lung injury & acute	i		
001020		respiratory distress syndrome	1		
1325756	chemokine receptor (CXCR2) antagonist	COPD	1		
2245840	SIRT1 activator	COPD & psoriasis (also type 2 diabetes & sarcopaenia)	i		
CCX025 <sup>†</sup>	CCR9 antagonist	Crohn's disease	i		
256066	PDE4 inhibitor (inhaled)	COPD	i.		
573719	muscarinic acetylcholine antagonist	COPD	ü		
573719 + 642444†	muscarinic acetylcholine antagonist + long-acting beta2 agonist	COPD	ü		
656933	chemokine receptor (CXCR2) antagonist	cystic fibrosis	Ш		
685698	glucocorticoid agonist	asthma	11		
705498	transient receptor potential vanilloid (TRPV1) antagonist (intranasal)	non-allergic rhinitis	II		
870086	novel glucocorticoid agonist (inhaled)	asthma	II		
961081†	muscarinic antagonist, beta2 agonist	COPD	II		
962040	motilin receptor agonist	delayed gastric emptying	11		
1399686	anti-inflammatory macrolide conjugate (oral)	inflammatory bowel disease	II		
1605786 (CCX282) <sup>†</sup>	CCR9 antagonist	Crohn's disease	II		
2190915	5-lipoxygenase-activating protein (FLAP) inhibitor	asthma	П		
losmapimod	p38 kinase inhibitor (oral)	COPD (also cardiovascular disease,	II		
		pain & depression)			
<i>Relovair</i> (642444 <sup>†</sup> + 685698)	long-acting beta2 agonist + glucocorticoid agonist	asthma	II		
<i>Relovair</i> (642444 <sup>†</sup> + 685698)	long-acting beta2 agonist + glucocorticoid agonist	COPD	111		
642444†	long-acting beta2 agonist	COPD	III		
Paediatric Vaccines Hexavalent combination vaccine	conjugated	Neisseria meningitis C, Haemophilus influenzae type b, diphtheria, tetanus, pertussis and poliomyelitis disease	I		
Heptavalent combination vaccine	conjugated	prophylaxis Neisseria meningitis C, Haemophilus influenzae type b, diphtheria, Hepatitis B, tetanus, pertussis and	II		
		poliomyelitis disease prophylaxis			
S. pneumoniae paediatric	recombinant – conjugated	Streptococcus pneumoniae disease prophylaxis	II		
next generation					
Mosquirix	recombinant	malaria prophylaxis (Plasmodium falciparum)	III		N/A
Nimenrix (MenACWY-	conjugated	Neisseria meningitis groups A, C, W	111		
TT)		& Y disease prophylaxis			
<i>MenHibrix</i> (Hib-MenCY- TT)	conjugated	Neisseria meningitis groups C & Y & Haemophilus influenzae type b disease prophylaxis	Submitted		S:Aug09
Hiberix	conjugated	paediatric booster for Haemophilus influenzae type b	Approved	A:Nov07	
Synflorix	conjugated	Streptococcus pneumoniae disease prophylaxis in infants & children	Approved	A:Mar09	N/A
Other Vaccines					
	conjugated	treatment of Alzheimer's diagons			
Alzheimer's disease	conjugated recombinant	treatment of Alzheimer's disease cytomegalovirus infection prophylaxis			
Cytomegalovirus			1		
HIV NTHi-Pneumo	recombinant recombinant	HIV disease prophylaxis/immunotherapy Streptococcus pneumoniae and Haemophilus influenzae disease prophylaxis in adults	1		
Dengue fever	attenuated tetravalent	dengue fever prophylaxis	Ш		
Tuberculosis	recombinant	tuberculosis prophylaxis	"		
Zoster	recombinant	Herpes Zoster prevention			
New generation flu	inactivated split – trivalent	seasonal influenza prophylaxis for the elderly	 III		
vaccine					
<i>Simplirix</i> Flu pandemic &	recombinant H5N1 inactivated split – monovalent (Quebec)	genital herpes prophylaxis pandemic influenza prophylaxis	III Submitted	S:Jul09	S:Jun09
pre-pandemic <sup>†</sup>	,				(Canada)
Arepanrix (Flu pandemic)†	H1N1 inactivated split adjuvanted – monovalent (Quebec)	pandemic influenza prophylaxis (emergency use)	Approved	PO:Jan10	(Canada)
Cervarix†	recombinant	cervical dysplasia and cancer prophylaxis caused by HPV 16/18	Approved	A:Sep07	A:Oct09
Influenza A (H1N1) 2009 monovalent vaccine (Flu pandemic)†	H1N1 inactivated split – monovalent (Quebec)	pandemic influenza A (H1N1) 2009 prophylaxis (emergency use)	Approved		A:Nov09
(Flu pandemic) <sup>†</sup> (Flu pandemic) <sup>†</sup>	H1N1 inactivated split adjuvanted - monovalent (Dresden)	pandemic influenza prophylaxis	Approved	A: Sep09	

GSK Annual Report 2009

[E/O]

U08350.SUB, DocName: 20-F, Doc: 1, Page: 195 Description: GLAXO CRC: 48285 EDGAR 2

#### 192

#### Product development pipeline

					ved Regulatory
Compound	Туре	Indication	Phase	MAA	NDA/BLA
Antigen Specific Can	cer Immunotherapeutic (ASCI)				
WT1	recombinant	treatment of acute myelogenous leukaemia	II		
MAGE-A3	recombinant	treatment of melanoma	III		
MAGE-A3	recombinant	treatment of non-small cell lung cancer	III		
Dermatology (Stiefel)	, late stage assets only				
Duac low dose	clindamycin/benzoyl peroxide gel	acne vulgaris	III		
tazarotene foam	retinoid foam	acne vulgaris	III		
calcipotriene	vitamin D3 analog	mild to moderate plague psoriasis	Submitted		S:Dec09
itraconazole tablets	oral anti-fungal	onychomycosis	Submitted		S:Mar09
Veltin	antibiotic/retinoid gel	acne vulgaris	Submitted		S:Oct09
HIV (ViiV Healthcare)					
1265744†	HIV integrase inhibitor	HIV infections	Ш		
1349572†	HIV integrase inhibitor	HIV infections	II		
2248761 (IDX899)†	non-nucleotide reverse transcriptase inhibitor	HIV infections	II		
PF-232798	CCR5 antagonist	HIV infections	II		
UK-453061	non-nucleotide reverse transcriptase inhibitor	HIV infections	II		
Selzentry/Celsentri	CCR5 antagonist	HIV infection, use in treatment naive patients	Approved		A:Nov09

Option-based alliances with third parties that include assets in Phase I and Phase II development

Company	Disease Area	Phase
Anacor Pharmaceuticals	anti-bacterial	1
ChemoCentryx	inflammatory disease*	&
Concert Pharmaceuticals	HIV (protease inhibitor)	1
Galapagos	autoimmune disease	
NeuroSearch	neuroscience (anxiety & pain)	1
OncoMed Pharmaceuticals	oncology	1
Prosensa Therapeutics	neuroscience	1
Ranbaxy Laboratories	respiratory	1
Theravance	gastrointestinal	<u> </u>

\* Two assets

[E/O]

U08350.SUB, DocName: 20-F, Doc: 1, Page: 196 Description: GLAXO CRC: 29993 EDGAR 2

#### Shareholder information

The Ordinary Shares of the company are listed on the London Stock Exchange and on the New York Stock Exchange (NYSE) in the form of American Depositary Shares (ADS). For details of listed debt and where it is listed refer to Note 32, 'Net debt'.

#### Share price

	2009 £	2008 £	2007 £
At 1st January	12.85	12.79	13.44
High during the year	13.34	13.85	14.93
Low during the year	9.87	9.95	11.60
At 31st December	13.20	12.85	12.79
Increase/(decrease)	2.7%	0.5%	(5)%

The table above sets out the middle market closing prices. The company's share price increased by 2.7% in 2009. This compares with an increase in the FTSE 100 index by 22% during the year. The share price on 19th February 2010 was £12.35.

#### Market capitalisation

The market capitalisation, based on shares in issue excluding Treasury shares, of GlaxoSmithKline at 31st December 2009 was £69 billion. At that date GSK was the fifth largest company by market capitalisation on the FTSE index.

#### SmithKline Beecham plc Floating Rate Unsecured Loan Stock 1990/2010

The Loan Stock is not listed on any exchange but will be redeemed in its entirety at par, i.e.  $\pounds 1$  for every  $\pounds 1$  of loan stock held, on 1st June 2010.

Loan Stock holders will not be required to surrender their certificate(s) for this compulsory redemption, which will be made automatically at the due time, and a cheque in respect of the redemption value will be posted on 28th May 2010.

#### Taxation

General information concerning the UK and US tax effects of share ownership is set out on page 202 'Taxation information for shareholders'.

#### **Dividends**

GlaxoSmithKline pays dividends quarterly. It continues to increase cash returns to shareholders through its dividend policy. Dividends remain an essential component of total shareholder return and GSK is committed to increasing its dividend over the long-term. Details of the dividends declared, the amount and the payment dates are given in Note 16 to the financial statements, 'Dividends'.

**Dividends per share** 

The table below sets out the dividends per share in the last five years.

Year	pence
2009	61
2008	57
2007	53
2006	48
2005	44

#### Dividends per ADS

The table below sets out the dividends per ADS in US dollars in the last five years, translated into US dollars at applicable exchange rates.

Year	US\$
2009	1.93
2008	2.01
2007	2.14
2006	1.80
2005	1.57

#### **Dividend calendar**

Quarter	Ex-dividend date	Record date	Payment date
Q4 2009	10th February 2010	12th February 2010	8th April 2010
Q1 2010	5th May 2010	7th May 2010	8th July 2010
Q2 2010	28th July 2010	30th July 2010	7th October 2010
Q3 2010	27th October 2010	29th October 2010	6th January 2011

#### Financial reporting calendar

Publication	Date
Results announcements	
Quarter 1	April 2010
Quarter 2	July 2010
Quarter 3	October 2010
Preliminary/Quarter 4	February 2011
Annual Report/Summary	February/March 2011

#### Results announcements

Results announcements are issued to the London Stock Exchange and are available on its news service. Shortly afterwards, they are issued to the media, and sent to the US Securities and Exchange Commission and the NYSE.

#### **Financial reports**

GSK publishes an Annual Report and for the shareholder not needing the full detail of the Report, a Summary document. The Summary is sent to all shareholders. Shareholders may elect to receive the Annual Report by writing to the registrars. Alternatively shareholders may elect to receive notification by email of the publication of financial reports by registering on www.shareview.co.uk.

Copies of previous financial reports are available from the registrars in the UK and from the GSK Response Center in the USA.

#### Corporate responsibility report

In late March 2010, GSK will publish its Corporate Responsibility Report covering performance in areas including community investment, ethics and integrity, access to medicines, R&D and environment, health and safety.

GSK Annual Report 2009

U08350.SUB, DocName: 20-F, Doc: 1, Page: 197 Description: GLAXO



#### 194

#### Shareholder information

#### Nature of trading market

The following tables set out, for the periods indicated, the high and low middle market closing quotations in pence for the shares on the London Stock Exchange, and the high and low last reported sales prices in US dollars for the ADS on the NYSE.

	P	ence per share
	High	Low
Quarter ended 31st March 2010*	1340	1196
February 2010*	1245	1196
January 2010	1340	1217
December 2009	1334	1280
November 2009	1290	1219
October 2009	1281	1219
September 2009	1252	1176
Quarter ended 31st December 2009	1334	1219
Quarter ended 30th September 2009	1252	1063
Quarter ended 30th June 2009	1117	987
Quarter ended 31st March 2009	1305	1003
Quarter ended 31st December 2008	1285	995
Quarter ended 30th September 2008	1327	1103
Quarter ended 30th June 2008	1153	1053
Quarter ended 31st March 2008	1385	1001
Year ended 31st December 2007	1493	1160
Year ended 31st December 2006	1577	1326
Year ended 31st December 2005	1544	1175

	US d	ollars per ADS
	High	Low
Quarter ended 31st March 2010*	42.97	37.52
February 2010*	39.49	37.52
January 2010	42.97	39.01
December 2009	42.91	41.59
November 2009	42.88	40.30
October 2009	41.91	38.72
September 2009	39.67	38.60
Quarter ended 31st December 2009	42.91	38.72
Quarter ended 30th September 2009	40.03	34.36
Quarter ended 30th June 2009	36.56	29.11
Quarter ended 31st March 2009	39.24	27.27
Quarter ended 31st December 2008	43.39	32.02
Quarter ended 30th September 2008	49.03	42.08
Quarter ended 30th June 2008	45.36	41.39
Quarter ended 31st March 2008	54.36	40.85
Year ended 31st December 2007	59.35	47.87
Year ended 31st December 2006	58.38	50.15
Year ended 31st December 2005	53.53	44.48

\* to 19th February 2010

GSK Annual Report 2009

#### **Annual General Meeting 2010**

The Queen Elizabeth II Conference Centre, 6th May 2010 Broad Sanctuary, Westminster, London SW1P 3EE

The AGM is the company's principal forum for communication with private shareholders. In addition to the formal business there will be a presentation by the Chief Executive Officer on the performance of the Group and its future development. There will be opportunity for questions to the Board, and the Chairmen of the Board's Committees will take questions on matters relating to those committees.

Investors holding shares through a nominee service should arrange with that nominee service to be appointed as a corporate representative or proxy in respect of their shareholding in order to attend and vote at the meeting.

ADR holders wishing to attend the meeting must obtain a proxy from The Bank of New York Mellon which will enable them to attend and vote on the business to be transacted. ADR holders may instruct The Bank of New York Mellon as to the way in which the shares represented by their ADR should be voted by completing and returning the voting card provided by the bank in accordance with the instructions given.

#### **Documents on display**

The Memorandum and Articles of Association of the company and other documents referred to in this Annual Report are available for inspection at the Registered Office of the company.

## Exchange controls and other limitations affecting security holders

There are currently no UK laws, decrees or regulations restricting the import or export of capital or affecting the remittance of dividends or other payments to holders of the company's shares who are non-residents of the UK. There are no limitations relating only to non-residents of the UK under English law or the company's Memorandum and Articles of Association on the right to be a holder of, and to vote in respect of, the company's shares.

[E/O]

U08350.SUB, DocName: 20-F, Doc: 1, Page: 198 Description: GLAXO CRC: 30365 EDGAR 2

195

#### Shareholder information

#### **Duplicate publications**

Queries relating to receipt of duplicate copies of GSK's publications should be addressed to the registrars.

#### Investor relations

Investor Relations may be contacted as follows:

#### UK

980 Great West Road, Brentford, Middlesex TW8 9GS Tel: +44 (0)20 8047 5000

#### USA

One Franklin Plaza, PO Box 7929, Philadelphia PA 19101 Tel: 1 888 825 5249 (US toll free) Tel: +1 215 751 4000 (outside USA)

#### Registrar

The company's registrars are:

Equiniti Limited Aspect House, Spencer Road, Lancing, West Sussex BN99 6DA www.shareview.co.uk Tel: 0871 384 2991 inside the UK Tel: +44 (0)121 415 7067 outside the UK

Equiniti also provides the following services:

- Nominee dealing account and Individual Savings Account (ISA)
- GlaxoSmithKline Corporate Sponsored Nominee
- Shareview service
- Share dealing service
- Dividend Reinvestment Plan

#### Share dealing service

Shareholders may trade shares, either held in certificates or in the Corporate Sponsored Nominee by internet or telephone through Shareview Dealing, a share dealing service provided by Equiniti Financial Services Limited. For internet deals log on to www. shareview.co.uk/dealing. For telephone deals call 08456 037 037 (inside the UK only).

For the nominee and ISA service, either www.shareview.co.uk/ dealing or call 0845 300 0430. Telephone services are available between 8.00 and 18.00, Monday to Friday (market trading hours 8.00 - 16.30).

#### Glaxo Wellcome and SmithKline Beecham Corporate PEPs

#### The Share Centre Limited

Oxford House, Oxford Road, Aylesbury, Bucks HP21 8SZ Tel: +44 (0)1296 414141

#### ADR programme administrator

Phone

The ADR programme is administered by: BNY Mellon Shareowner Services PO Box 358516 Pittsburgh, PA 15252-8516 www.bnymellon.com/shareowner Tel: 1 877 353 1154 (US toll free) Tel: +1 201 680 6825 (outside USA) email: shrrelations@bnymellon.com

The administrators also provide Global BuyDIRECT, a direct ADS purchase/sale and dividend reinvestment plan for ADR holders.

#### GSK Response Center Tel: 1 888 825 5249 (US toll free)

The provision of the details above is not intended to be an invitation or inducement to engage in an investment activity. Advice on share dealing should be obtained from a stockbroker or independent financial adviser.

U08350.SUB, DocName: 20-F, Doc: 1, Page: 199 Description: GLAXO CRC: 56419 EDGAR 2

#### 196

## Taxation information for shareholders

A summary of certain UK tax and US federal income tax consequences for certain holders of shares and ADR who are citizens of the UK or the USA is set out below. It is not a complete analysis of all the possible tax consequences of the purchase or ownership of these securities. It is intended only as a general guide. Holders are advised to consult their advisers with respect to the tax consequences of the purchase and ownership of their shares or ADR, and the consequences under state and local tax laws in the USA and the implications of the current UK/US Income Tax convention.

US holders of ADR generally will be treated as the owners of the underlying shares for the purposes of the current USA/UK double taxation conventions relating to income and gains (Income Tax Convention), estate and gift taxes (Estate and Gift Tax Convention) and for the purposes of the US Internal Revenue Code of 1986, as amended (the Code).

#### **UK shareholders**

This summary only applies to a UK resident shareholder that holds shares as capital assets.

#### Taxation of dividends

UK resident individual shareholders will generally be subject to UK income tax on the full amount of dividends paid, grossed up for the amount of a one ninth dividend tax credit. The tax credit may be set against the individual's income tax liability in respect of the gross dividend, but is not repayable to shareholders with a tax liability of less than the associated tax credit. For the tax year 2010-11 and subsequent tax years, an additional rate of income tax on dividends will be imposed for taxpayers whose income is above £150,000. UK resident shareholders that are corporation taxpayers should note that dividends paid after 1st July 2009 are generally entitled to exemption from corporation tax under new rules. If shareholders are in any doubt as to their position, they should consult their own professional advisers.

#### Taxation of capital gains

UK shareholders may be liable for UK tax on gains on the disposal of shares or ADR. For disposals by individuals, a capital gain will be taxed at a flat rate of 18%, subject to the availability of any exemption or relief such as the annual exempt amount. Corporation taxpayers may be entitled to an indexation allowance which applies to reduce capital gains to the extent that such gains arise due to inflation. Indexation allowance may reduce a chargeable gain but will not create an allowable loss.

#### Inheritance tax

Individual shareholders may be liable to inheritance tax on the transfer of shares or ADR. Tax may be charged on the amount by which the value of the shareholder's estate is reduced as a result of any transfer by way of gift or other disposal at less than full market value.

If such a gift or other disposal were subject to both UK inheritance tax and US estate or gift tax, the Estate and Gift Tax Convention would generally provide for tax paid in the USA to be credited against tax payable in the UK.

#### Stamp duty

UK stamp duty or stamp duty reserve tax (SDRT) will, subject to certain exemptions, be payable on the purchase of shares at a rate of 0.5% of the purchase price.

#### **US** shareholders

This summary only applies to a shareholder (a citizen or resident of the USA or a domestic corporation or a person that is otherwise

GSK Annual Report 2009

subject to US federal income tax on a net income basis in respect of the shares or ADR) that holds shares or ADR as capital assets, is not resident in the UK for UK tax purposes and does not hold shares for the purposes of a trade, profession or vocation that is carried on in the UK through a branch or agency. The summary also does not address the tax treatment of holders that are subject to special tax rules, such as banks, tax-exempt entities, insurance companies, dealers in securities or currencies, persons that hold shares or ADR as part of an integrated investment (including a 'straddle') comprised of a share or ADR and one or more other positions, and persons that own (directly or indirectly) 10% or more of the voting stock of GSK.

#### Taxation of dividends

The gross amount of dividends received is treated as foreign source dividend income for US tax purposes. It is not eligible for the dividend received deduction allowed to US corporations. Dividends on ADR are payable in US dollars; dividends on shares are payable in Sterling. Dividends paid in pounds Sterling will be included in income in the US dollar amount calculated by reference to the exchange rate on the day the dividends are received by the holder. Subject to certain exceptions for short-term or hedged positions, an individual eligible US holder will be subject to US taxation at a maximum rate of 15% in respect of qualified dividends received before 2011.

#### Taxation of capital gains

Generally, US holders will not be subject to UK capital gains tax, but will be subject to US tax on capital gains realised on the sale or other disposal of shares or ADR. Such gains will be long-term capital gains (subject to reduced rates of taxation for individual holders) if the shares or ADR were held for more than one year.

#### Information reporting and backup withholding

Dividends and payments of the proceeds on a sale of shares or ADR, paid within the USA or through certain US-related financial intermediaries are subject to information reporting and may be subject to backup withholding unless the US holder is a corporation or other exempt recipient or provides a taxpayer identification number and certifies that no loss of exemption has occurred. Non-US holders generally are not subject to information reporting or backup withholding, but may be required to provide a certification of their non-US status in connection with payments received. Any amounts withheld will be allowed as a refund or credit against a holder's US federal income tax liability provided the required information is furnished to the IRS.

#### Estate and gift taxes

Under the Estate and Gift Tax Convention, a US shareholder is not generally subject to UK inheritance tax.

#### Stamp duty

UK stamp duty or SDRT will, subject to certain exemptions, be payable on any issue or transfer of shares to the ADR custodian or depository at a rate of 1.5% of their price (if issued), the amount of any consideration provided (if transferred on sale), or their value (if transferred for no consideration).

No SDRT would be payable on the transfer of an ADR. No UK stamp duty should be payable on the transfer of an ADR provided that any instrument of transfer is executed and remains at all times outside the UK. Any stamp duty on the transfer of an ADR would be payable at a rate of 0.5% of the consideration for the transfer. Any sale of the underlying shares would, subject to certain exceptions, result in liability to UK stamp duty or, as the case may be, SDRT at a rate of 0.5%.

U08350.SUB, DocName: 20-F, Doc: 1, Page: 200 Description: GLAXO CRC: 57425 EDGAR 2

## **Glossary of terms**

Terms used in the Annual Report	US equivalent or brief description	
Accelerated capital allowances	Tax allowance in excess of depreciation arising from the purchase of fixed assets that delay the charging and payment of tax. The US equivalent of tax depreciation.	
American Depositary Receipt (ADR)	Receipt evidencing title to an ADS. Each GlaxoSmithKline ADR represents two Ordinary Shares.	
American Depositary Shares (ADS)	Listed on the New York Stock Exchange; represents two Ordinary Shares.	
Basic earnings per share	Basic income per share.	
Called-up share capital	Ordinary Shares, issued and fully paid.	
CER growth	Growth at constant exchange rates.	
Combined Code	Guidelines required by the Listing Rules of the Financial Services Authority to address the principal aspects of Corporate Governance.	
The company	GlaxoSmithKline plc.	
Currency swap	An exchange of two currencies, coupled with a subsequent re-exchange of those currencies, at agreed exchange rates and dates.	
Defined benefit plan	Pension plan with specific employee benefits, often called 'final salary scheme'.	
Defined contribution plan	Pension plan with specific contributions and a level of pension dependent upon the growth of the pension fund.	
Derivative financial instrument	A financial instrument that derives its value from the price or rate of some underlying item.	
Diluted earnings per share	Diluted income per share.	
Employee Share Ownership Plan Trusts	Trusts established by the Group to satisfy share-based employee incentive plans.	
Finance lease	Capital lease.	
Freehold	Ownership with absolute rights in perpetuity.	
Gearing ratio	Net debt as a percentage of total equity.	
The Group	GlaxoSmithKline plc and its subsidiary undertakings.	
Hedging	The reduction of risk, normally in relation to foreign currency or interest rate movements, by making off-setting commitments.	
Intangible fixed assets	Assets without physical substance, such as computer software, brands, licences, patents, know- how and marketing rights purchased from outside parties.	
Non-equity minority interest	Preference shares issued by a subsidiary to outside parties.	
Preference shares	Shares issued at varying dividend rates that are treated as outside interests.	
Profit	Income.	
Profit attributable to shareholders	Net income.	
Share capital	Ordinary Shares, capital stock or common stock issued and fully paid.	
Shareholders' funds	Shareholders' equity.	
Share option	Stock option.	
Share premium account	Additional paid-up capital or paid-in surplus (not distributable).	
Shares in issue	The number of shares outstanding.	
Subsidiary	An entity in which GlaxoSmithKline holds a majority shareholding and/or exercises control.	
Treasury share	Treasury stock.	
Turnover	Revenue.	

GSK Annual Report 2009

#### BOWNE INTEGRATED TYPESETTING SYSTEM Site: BOWNE OF LONDON Name: GLAXOSMITHKLINE [E/O] CRC: 41730 EDGAR 2

U08350.SUB, DocName: 20-F, Doc: 1, Page: 201 Description: GLAXO

198

## Memorandum and Articles of Association of GlaxoSmithKline

The following is a summary of the principal provisions of the company's Memorandum of Association (the "Memorandum") and Articles of Association (the "Articles"). Shareholders should not rely on this summary, but should instead refer to the current Memorandum and Articles which are filed with the Registrar of Companies in the UK and can be viewed on the company's website. The Memorandum contains the fundamental provisions of the company's constitution. The Articles contain the rules for the internal management and control of the company.

#### Memorandum of Association

The Memorandum provides that the company's principal objects are, among other things, to be the holding company of Glaxo Wellcome plc and SmithKline Beecham plc, to carry on business as a general commercial company and to carry on any trade or business or activity of any nature which may seem to the Directors to be capable of being conveniently or advantageously carried on.

#### Articles of Association (a) Voting

All resolutions put to the vote at general meetings will be decided by poll. On a poll, every shareholder who is present in person or by proxy shall have one vote for every Ordinary Share of which he or she is the holder. Unless the Directors otherwise decide, the right to attend a general meeting and voting rights may not be exercised by a shareholder who has not paid to the company all calls and other sums then payable by him or her in respect of his or her Ordinary Shares. The right to attend a general meeting and voting rights may not be exercised by a shareholder who is subject to an order under Section 794 of the Companies Act 2006 because he or she has failed to provide the company with information concerning his or her interests in Ordinary Shares within the prescribed period, as required by Section 793 of the Companies Act 2006.

#### (b) Transfer of Ordinary Shares

Any shareholder may transfer his or her Ordinary Shares which are in certificated form by an instrument of transfer in any usual form or in any other form which the Directors may approve. Such instrument must be properly signed, stamped or certified and lodged with the company together with the relevant share certificate(s) and such other evidence as the Directors may reasonably require to show the right of the transferor to make the transfer. Every transfer of Ordinary Shares which are in uncertificated form must be carried out by means of a relevant system such as CREST. The Directors may, in their absolute discretion and without giving any reason, decline to register any transfer of any Ordinary Share which is not fully paid.

GSK Annual Report 2009

The Articles contain no other restrictions on the transfer of fully paid Ordinary Shares provided: (i) the transfer is in favour of not more than four transferees; (ii) the transfer is in respect of only one class of shares; and (iii) the holder of the Ordinary Shares is not subject to an order under Section 794 of the Companies Act 2006. Notice of refusal to register a transfer must be sent to the transferee within two months of the instrument of transfer being lodged. The Directors may decline to register a transfer of Ordinary Shares by a person holding 0.25 per cent. or more of the existing Ordinary Shares if such person is subject to an order under Section 794 Companies Act 2006, after failure to provide the company with information concerning interests in those Ordinary Shares required to be provided under Section 793 of the Companies Act 2006, unless the transfer is carried out pursuant to an arm's length sale.

Provisions in the Articles will not apply to uncertificated Ordinary Shares to the extent that they are inconsistent with:

(i) the holding of shares in uncertificated form;

Phone

- (ii) the transfer of title to Ordinary Shares by means of a system such as CREST; and
- (iii) any provisions of the relevant regulations.

#### (c) Dividends and distribution of assets on liquidation

The profits of the company which are available for distribution and permitted by law to be distributed and which the company may from time to time determine, upon the recommendation of the Directors, to distribute by way of dividend, in respect of any accounting reference period shall be distributed by way of dividend among holders of Ordinary Shares. If in their opinion the company's financial position justifies such payments, the Directors may, as far as any applicable legislation allows, pay interim dividends on shares of any class of such amounts and in respect of such periods as they think fit. Except in so far as the rights attaching to, or the terms of issue of, any share otherwise provide, all dividends will be declared, apportioned and paid pro rata according to the amounts paid up on the shares during any portion of the period in respect of which the dividend is paid. As the company has only one class of Ordinary Shares, the holders of such Ordinary Shares will under general law be entitled to participate in any surplus assets in a winding-up in proportion to their shareholdings.

U08350.SUB, DocName: 20-F, Doc: 1, Page: 202 Description: GLAXO CRC: 42431 EDGAR 2

#### Memorandum and Articles of Association of GlaxoSmithKline

#### (d) Variation of rights and changes in capital

Subject to the provisions of the Companies Act 2006 and to the terms of issue of the shares concerned, the rights attached to any class of shares may be varied with the written consent of the holders of three-quarters in nominal value of the issued shares of that class or with the sanction of a special resolution passed at a separate meeting of the holders of shares of that class. At every such separate meeting, the provisions of the Articles relating to general meetings shall apply, except the necessary quorum shall be at least two persons holding or representing as proxy at least one-third in nominal value of the issued shares of the relevant class (but provided that at any adjourned meeting any holder of shares of the relevant class present in person or by proxy shall be a quorum).

The company may by ordinary resolution increase its share capital, consolidate, or consolidate then sub-divide all, or any of its shares into shares of a larger nominal amount, cancel any shares not taken or agreed to be taken by any person and, subject to the provisions of the Companies Act 2006, sub-divide its shares into shares of a smaller nominal amount. The company may, subject to the provisions of the Companies Act 2006, by special resolution reduce its share capital or any capital redemption reserve, share premium account or other undistributable reserve. The company may also, subject to the provisions of the Companies Act 2006 and the rights of any of the holders of any class of shares, purchase its own shares.

#### (e) Unclaimed dividends

Unless the Directors decide otherwise, any dividend unclaimed after a period of 12 years from the date when a resolution was passed for payment will be forfeited and revert to the company. The company may stop sending dividend cheques or warrants by post, or employ such other means of payment in respect of any Ordinary Shares, if at least two consecutive payments have remained uncashed or are returned undelivered or if one payment has remained uncashed or is returned undelivered and the company cannot establish a new address for the holder after making reasonable enquiries; however, in either case, the company must resume sending cheques or warrants or employ such other means of payment if the holder or any person entitled to the Ordinary Shares by transmission requests the resumption.

#### (f) Untraced shareholders

The company may sell any Ordinary Shares in the company after advertising its intention and waiting for three months if the Ordinary Shares have been in issue for at least ten years and during that period at least three dividends have become payable on them and have not been claimed and, so far as any Director is aware, the company has not received any communication from the holder of the Ordinary Shares or any person entitled to them by transmission. Upon any such sale, the company will become indebted to the former holder of the Ordinary Shares or the person entitled to them by transmission for an amount equal to the net proceeds of sale.

## (g) Limitations on rights of non-resident or foreign shareholders

There are no limitations imposed by the Articles on the rights of nonresident or foreign shareholders except that there is no requirement for the company to serve notices on shareholders outside the United Kingdom and the United States.

#### (h) General meetings of shareholders

The company is required by the Companies Act 2006 to hold an annual general meeting each year. General meetings of shareholders may be called as necessary by the Directors and must be called promptly upon receipt of a requisition from shareholders. A general meeting other than an annual general meeting may be called on not less than 14 clear days' notice provided a special resolution reducing the notice period to 14 clear days has been passed at the immediately preceding annual general meeting or a general meeting held since that annual general meeting.

#### (i) Conflicts of interest

The Directors may authorise any matter which would otherwise involve a Director breaching his or her duty under the Companies Act 2006 to avoid conflicts of interest (each a "Conflict"). A Director seeking authorisation in respect of a Conflict shall declare to the other Directors the nature and extent of his or her Conflict as soon as is reasonably practicable. The relevant Director and any other Director with a similar interest shall not count towards the quorum nor vote on any resolution giving such authority, and, if the other Directors while the Conflict is under consideration.

#### (j) Other Conflicts of Interest

Subject to the provisions of the Companies Act 2006, and provided the nature of a Director's interest has been declared to the Directors, a Director is not disqualified by that Office from contracting with the company in any manner, nor is any contract in which he or she is interested liable to be avoided, and any Director who is so interested is not liable to account to the company or its shareholders for any benefit realised by the contract by reason of the Director holding that Office or of the fiduciary relationship thereby established. However, no Director may vote on any resolution relating specifically to his or her own appointment (including remuneration) or the terms of his or her termination or relating to any contract in which he or she has an interest (subject to certain exceptions).

A Director may (or any firm of which he or she is a partner, employee or shareholder may) act in a professional capacity for the company (other than as auditor) and be remunerated for so doing. A Director may also hold any other Office with the company (other than auditor) or be or become director or other Officer of, or be otherwise interested in, any holding company or subsidiary of the company or in which the company may be interested and will not be liable to account to the company or its shareholders for any benefit received by him or her.

GSK Annual Report 2009

[E/O]

U08350.SUB, DocName: 20-F, Doc: 1, Page: 203 Description: GLAXO CRC: 1740 EDGAR 2 Phone

#### 200

#### Memorandum and Articles of Association of GlaxoSmithKline

#### (k) Directors' remuneration

Each of the Directors will be paid a fee at such rate as may from time to time be determined by the Directors. Such fees may be satisfied in cash or in shares or any other non-cash form. Any Director who is appointed to any executive Office, acts as Chairman, serves on any committee of the Directors or performs any other services which the Directors consider to extend beyond the ordinary services of a Director shall be entitled to receive such remuneration (whether by way of salary, commission or otherwise) as the Directors may decide. Each Director may be paid reasonable travelling, hotel and other expenses he or she incurs in attending and returning from meetings of the Directors or committees of the Directors, or general meetings of the company, or otherwise incurred in connection with the performance of his or her duties for the company.

#### (I) Pensions and gratuities for Directors

The Directors or any committee authorised by the Directors may provide benefits by the payment of gratuities, pensions or insurance or other allowances or benefits for any Director or former Director or their relations, connected persons or dependants.

#### (m) Borrowing powers

Subject to the provisions of the Companies Act 2006, the Directors may exercise all the company's powers to borrow money; to mortgage or charge all or any of the company's undertaking, property (present and future), and uncalled capital; to issue debentures and other securities; and to give security either outright or as collateral security for any debt, liability or obligation of the company or of any third party.

#### (n) Retirement and removal of Directors

A Director is subject to re-election at every annual general meeting of the company if he or she: (i) held Office at the time of the two previous annual general meetings and did not retire by rotation at either of them; (ii) has held Office for a continuous period of nine years or more; or (iii) he or she has been appointed by the Directors since the last annual general meeting.

The company may by special resolution remove any Director before the expiration of his or her period of Office. No Director is required to retire by reason of his or her age, nor do any special formalities apply to the appointment or re-election of any Director who is over any age limit. No shareholding qualification for Directors shall be required.

## Comparison of New York Stock Exchange Corporate Governance Standards and GlaxoSmithKline plc's corporate governance practice

CRC: 65001

EDGAR 2

BOWNE INTEGRATED TYPESETTING SYSTEM Site: BOWNE OF LONDON Name: GLAXOSMITHKLINE

U08350.SUB, DocName: 20-F, Doc: 1, Page: 204

[E/O]

On 4th November 2003, the New York Stock Exchange (the "NYSE") adopted new corporate governance standards. The application of the NYSE's standards is restricted for foreign companies, recognising that they have to comply with domestic requirements. As a foreign private issuer, GlaxoSmithKline plc ("GlaxoSmithKline" or the "Company") must comply with the following NYSE standards:

Phone

1. the Company must satisfy the audit committee requirements of the Securities and Exchange Commission (the "SEC");

- 2. the Chief Executive Officer (the "CEO") must promptly notify the NYSE in writing after any executive Officer of the Company becomes aware of any non-compliance with any applicable provisions of the NYSE's corporate governance standards;
- 3. the Company must submit an annual affirmation to the NYSE affirming GlaxoSmithKline's compliance with applicable NYSE corporate governance standards, and submit interim affirmations to the NYSE notifying it of specified changes to the audit committee or a change to the status of the Company as a foreign private issuer; and
- 4. the Company must provide a brief description of any significant differences between its corporate governance practices and those followed by US companies under the NYSE listing standards.

As a company listed on the London Stock Exchange, GlaxoSmithKline is required to comply with the UK Listing Authority Listing Rules and to report non-compliance with the UK Combined Code on Corporate Governance (the "Combined Code").

The table below discloses differences between GlaxoSmithKline's domestic corporate governance practices and the NYSE corporate governance standards applicable to US companies.

NYSE Corporate Governance Standards	Description of differences between GlaxoSmithKline's governance practice and the NYSE Corporate Governance Standards
Director Independence	
1. Listed companies must have a majority of independent directors.	GlaxoSmithKline complies with the equivalent domestic requirements contained in the Combined Code. The last update to the Combined Code for reporting years beginning on or after 29th June 2008 was issued in June 2008. A report on a review of the Combined Code was issued by the UK Financial Reporting Council ("FRC") in December 2009, but its effects will only come into force for reporting years commencing on or after 29th June 2010.
	The Combined Code requires that the board of directors of GlaxoSmithKline (the "Board") should include a balance of Executive and Non-Executive Directors (and, in particular, independent Non- Executive Directors) such that no individual or small group of individuals can dominate the Board's decision taking. At least half the Board, excluding the Chairman, should comprise Non-Executive Directors determined by the Board to be independent. The roles of Chairman and Chief Executive should not be exercised by the same individual. The division of responsibilities between the Chairman and Chief Executive should be clearly established, set down in writing and agreed by the Board.
	The Board considers that Professor Sir Roy Anderson, Dr Burns, Mr Culp, Sir Crispin Davis, Sir Deryck Maughan, Mr James Murdoch, Dr Podolsky, Mr de Swaan and Sir Robert Wilson are "independent" under the Combined Code. Sir Ian Prosser and Dr Ronaldo Schmitz, both of whom were considered to be independent, retired from the Board with effect from 20th May 2009. Mr James Murdoch joined the Board with effect from 20th May 2009 as an independent Non- Executive Director.
	A majority of the Board members are "independent" Non- Executive Directors and the Board has appointed one of the "independent" Non-Executive Directors as senior independent director, in accordance with the recommendations of the Combined Code.
	GSK Annual Report 2009

201

[E/O]

U08350.SUB, DocName: 20-F, Doc: 1, Page: 205

#### 202

NYSE

Comparison of New York Stock Exchange Corporate Governance Standards and GlaxoSmithKline plc's corporate governance practice

Corporate Governance Standards			
2.	In order to tighten the definition of "independent director" for purposes of these standards:		

- (a) No director qualifies as "independent" unless the board of directors affirmatively determines that the director has no material relationship with the listed company (either directly or as a partner, shareholder or Officer of an organization that has a relationship with the company).
- (b) In addition, a director is not independent if:
  - (i) The director is, or has been within the last three years, an employee of the listed company, or an immediate family member is, or has been within the last three years, an executive Officer, of the listed company.
  - (ii) The director has received, or has an immediate family member who has received, during any twelve-month period within the last three years, more than \$120,000 in direct compensation from the listed company, other than director and committee fees and pension or other forms of deferred compensation for prior service (provided such compensation is not contingent in any way on continued service).
  - (iii) (A) The director is a current partner or employee of a firm that is the listed company's internal or external auditor; (B) the director has an immediate family member who is a current partner of such a firm; (C) the director has an immediate family member who is a current employee of such a firm and who personally works on the listed company's audit; or (D) the director or an immediate family member was within the last three years a partner or employee of such a firm and personally worked on the listed company's audit within that time.
  - (iv) The director or an immediate family member is, or has been within the last three years, employed as an executive Officer of another company where any of the listed company's present executive officers at the same time serves or served on that company's compensation committee.
  - (v) The director is a current employee, or an immediate family member is a current executive Officer, of a company that has made payments to, or received payments from, the listed company for property or services in an amount which, in any of the last three fiscal years, exceeds the greater of \$1 million, or 2% of such other company's consolidated gross revenues.

(For the purposes of these standards "executive Officer" is defined to have the meaning specified for the term "Officer" in Rule 16a-1(f) under the Securities Exchange Act of 1934, as amended (the "Exchange Act")).

GSK Annual Report 2009

Description of differences between GlaxoSmithKline's governance practice and the NYSE Corporate Governance Standards

GlaxoSmithKline complies with the corresponding domestic requirements contained in the Combined Code, which sets out the principles for the Company to determine whether a director is "independent".

The Board is required to determine and state its reasons for the determination of whether directors are independent in character and judgment and whether there are relationships or circumstances which are likely to affect, or could affect, the directors' judgment. In undertaking this process, the Board is required, amongst other factors, to consider if the director:

- has been an employee of GlaxoSmithKline within the last five years;
- has, or has had within the last three years, a material business relationship with the Company either directly or as a partner, shareholder, director or senior employee of a body that has such a relationship with the Company;
- has received or receives additional remuneration from the Company apart from a director's fee, participates in the Company's share option or a performance-related pay scheme, or is a member of the Company's pension scheme;
- has close family ties with any of the Company's advisers, directors or senior employees;
- holds cross-directorships or has significant links with other directors through involvement in other companies or bodies;
- · represents a significant shareholder; or
- has served on the Board for more than nine years from the date of his or her first election.

The Board considers all its Non-Executive Directors to be independent in character and judgment and has concluded that all its Non-Executive Directors are independent in accordance with the Combined Code. BOWNE INTEGRATED TYPESETTING SYSTEM Site: BOWNE OF LONDON Name: GLAXOSMITHKLINE [E/O] CRC: 31039 EDGAR 2

## Comparison of New York Stock Exchange Corporate Governance Standards and GlaxoSmithKline plc's corporate governance practice

NYSE Corporate Governance Standards	Description of differences between GlaxoSmithKline's governance practice and the NYSE Corporate Governance Standards
<b>3.</b> To empower non-management directors to serve as a more effective check on management, the non-management directors of each listed company must meet at regularly scheduled executive sessions without management.	GlaxoSmithKline complies with the equivalent domestic requirements set out in the Combined Code, which requires that the Chairman of GlaxoSmithKline should hold meetings with the Non-Executive Directors without executives present. The Non-Executive Directors, led by the senior independent director, also meet without the Chairman present to appraise the Chairman's performance.
Nominating/corporate governance committee	
<ul> <li>4.</li> <li>(a) Listed companies must have a nominating/corporate governance committee composed entirely of independent directors.</li> <li>(i) The committee composed is a second sec</li></ul>	GlaxoSmithKline complies with the corresponding domestic requirements set out in the Combined Code, which require that GlaxoSmithKline should have a Nominations Committee that is comprised of a majority of independent Non-Executive Directors.
<ul> <li>(b) The nominating/corporate governance committee must have a written charter that addresses:</li> <li>(i) the committee's purpose and responsibilities – which, at minimum, must be to: identify individuals qualified to become board members, consistent with criteria approved by the board, and to select, or to recommend that the board select, the director nominees for the next annual meeting of shareholders; develop and recommend to the board a set of corporate governance guidelines applicable to the corporation; and oversee the evaluation of the board and management; and</li> <li>(ii) an annual performance evaluation of the committee.</li> </ul>	<ul> <li>GlaxoSmithKline's Nominations Committee has written terms of reference in accordance with the Combined Code. The terms of reference are available on the Company's website and explain the Nominations Committee's role and the authority delegated to it by the Board. The Nominations Committee reviews the structure, size and composition of the Board and appointment of members to the Board and the Corporate Executive Team (the "CET"), and makes recommendations to the Board as appropriate. The Committee also monitors the planning of succession for the Board and Senior Management.</li> <li>The Board is responsible for regularly reviewing its corporate governance standards and practices. The Company Secretary is also the Group's Corporate Compliance Officer and oversees corporate governance matters for the Group. The Company Secretary is responsible for advising the Board through the Chairman on all corporate governance matters. Domestic requirements do not mandate that GlaxoSmithKline establish a corporate governance</li> </ul>
Management resources and compensation committee	
<ul><li>5.</li><li>(a) Listed companies must have a compensation committee composed entirely of independent directors.</li><li>(b) The compensation committee must have a written charter that</li></ul>	GlaxoSmithKline complies with the equivalent domestic requirements set out in the Combined Code, which requires that GlaxoSmithKline have a Remuneration Committee that is comprised entirely of "independent" Non-Executive Directors (which may include the Company Chairman).
addresses: (i) the committee's purpose and responsibilities – which, at minimum, must be to have direct responsibility to: (A) review and approve corporate goals and objectives relevant to	GlaxoSmithKline's Remuneration Committee has written terms of reference in accordance with the Combined Code. The terms of reference are available on the Company's website. The Remuneration Committee determines the terms of service and
CEO compensation, evaluate the CEO's performance in light of those goals and objectives, and, either as a committee or together with the other independent directors (as directed by the board), determine and approve the CEO's compensation level based on this evaluation;	remuneration of the Executive Directors and members of the CET and, with the assistance of external independent advisers, it evaluates and makes recommendations to the Board on overall executive remuneration policy (the Chairman and the CEO are responsible for evaluating and making recommendations to the Board on the remuneration of Non-Executive Directors).
(B) make recommendations to the board with respect to non-CEO	

(B) make recommendations to the board with respect to non-CEO executive Officer compensation, and incentive-compensation and equity-based plans that are subject to board approval; and

The Combined Code provides that the Remuneration Committee:

 (a) should consult with the Chairman and/or CEO about their proposals relating to the remuneration of Executive Directors and should delegate responsibility for setting remuneration for all Executive Directors and the Chairman, including pension rights and any compensation payments;

U08350.SUB, DocName: 20-F, Doc: 1, Page: 207

#### 204

#### Comparison of New York Stock Exchange Corporate Governance Standards and GlaxoSmithKline plc's corporate governance practice

NYSE Corporate Governance Standards	Description of differences between GlaxoSmithKline's governance practice and the NYSE Corporate Governance Standards
(C) prepare the disclosure required by item 407(c) (5) of Regulation S-K under the Exchange Act;	(b) should recommend and monitor the level and structure of remuneration for senior management; and
(ii) an annual performance evaluation of the compensation committee.	(c) should consider what compensation commitments (including pension contributions and all other elements) the directors' terms of appointment would entail in the event of early termination.
	<ul> <li>(d) shareholders should be invited specifically to approve all new long-term incentive schemes and significant changes to existing schemes.</li> </ul>
	At the annual general meeting on 20th May 2009 the shareholders of GlaxoSmithKline approved proposed changes to the remuneration arrangements of the senior executives following a review by the Remuneration Committee to align performance measures to strategy, reflecting the long-term nature of the pharmaceutical industry.
Audit & Risk committee	
<ol> <li>Listed companies must have an audit committee that satisfies the requirements of Rule 10A-3 under the Exchange Act.</li> </ol>	GlaxoSmithKline complies with equivalent domestic requirements set out in the Combined Code, which require that GlaxoSmithKline have an Audit Committee that is comprised entirely of "independent" Non- Executive Directors. The Board of Directors approved and adopted new terms of reference and accepted proposals to change the name of the Committee to the Audit & Risk Committee with effect from 10th December 2009.
	GlaxoSmithKline's Audit & Risk Committee meets the requirements of the Sarbanes-Oxley Act of 2002 in that:
	<ul> <li>each member of the Audit &amp; Risk Committee is deemed to be "independent" in accordance with the Securities Exchange Act of 1934, as amended, and applicable NYSE and UK requirements;</li> </ul>
	<ul> <li>the Audit &amp; Risk Committee, amongst other things, is responsible for recommending the appointment, compensation, maintenance of independence and oversight of the work of any registered public accounting firm engaged for the purpose of preparing or issuing an audit report or performing other audit, review or attest services for the Company, and each such accounting firm must report directly to the Audit &amp; Risk Committee;</li> </ul>
	• the Audit & Risk Committee has established a procedure for the receipt, retention and treatment of complaints regarding accounting, internal accounting controls or auditing matters, and for the confidential, anonymous submission by employees of concerns regarding questionable accounting or auditing matters;
	<ul> <li>the Audit &amp; Risk Committee has the authority to engage independent counsel and other advisors as it determines necessary to carry out its duties; and</li> </ul>
	<ul> <li>GlaxoSmithKline must provide appropriate funding for the Audit &amp; Risk Committee.</li> </ul>
CSK Appual Report 2000	The Board has determined that Mr de Swaan has the appropriate qualifications and background to be an Audit Committee Financial Expert as defined in rules promulgated by the SEC under the Sarbanes-Oxley Act of 2002.

U08350.SUB, DocName: 20-F, Doc: 1, Page: 208

CRC: 61877 EDGAR 2

#### Comparison of New York Stock Exchange Corporate Governance Standards and GlaxoSmithKline plc's corporate governance practice

### NYSE

**Corporate Governance Standards** 

- (a) The audit committee must have a minimum of three members. All audit committee members must satisfy the requirements for independence set out in Section 303A.02 and, in the absence of an applicable exemption, Rule 10A-3(b)(1) under the Exchange Act.
- (b) The audit committee must have a written charter that addresses:
  - (i) the committee's purpose which, at minimum, must be to:
  - (A) assist board oversight of (1) the integrity of the listed company's financial statements, (2) the listed company's compliance with legal and regulatory requirements, (3) the independent auditor's qualifications and independence, and (4) the performance of the listed company's internal audit function and independent auditors; and
  - (B) prepare the disclosure required by Item 407(d)(3)(i) of Regulation S-K under the Exchange Act;
  - (ii) an annual performance evaluation of the audit committee; and
  - (iii) the duties and responsibilities of the audit committee which, at a minimum, must include those set out in Rule 10A-3(b)(2), (3), (4) and (5) of the Exchange Act as well as to:
    - (A) at least annually, obtain and review a report by the independent auditor describing: the firm's internal qualitycontrol procedures; any material issues raised by the most recent internal quality-control review, or peer review, of the firm, or by any inquiry or investigation by governmental or professional authorities, within the preceding five years, respecting one or more independent audits carried out by the firm, and any steps taken to deal with any such issues; and (to assess the auditor's independence) all relationships between the independent auditor and the listed company;
    - (B) meet to review and discuss the listed company's annual audited financial statements and quarterly financial statements with management and the independent auditor, including reviewing the listed company's specific disclosures under "Management's Discussion and Analysis of Financial Condition and Results of Operations";

Description of differences between GlaxoSmithKline's governance practice and the NYSE Corporate Governance Standards

GlaxoSmithKline complies with the equivalent domestic requirements set out in the Combined Code, which require that the Audit Committee should be comprised of a minimum of three "independent" Non-Executive Directors.

GlaxoSmithKline's Audit & Risk Committee has written terms of reference in accordance with the Combined Code. The terms of reference are available on the Company's website. The Committee's main responsibilities include reviewing the financial reporting process, the system of internal control and overseeing the identification and management of risks, the Company's external and internal process for monitoring compliance with laws, regulations and ethical codes of practice, including review throughout the year of integrated assurance reports comprising business unit and associated consolidated internal audit reports.

The Combined Code requires that a separate section in the Company's Annual Report describe the work of the Committee in discharging its duties.

The Combined Code requires that the main role and responsibilities of the Audit Committee should include:

- monitoring the integrity of the financial statements and management discussion and analysis (MD&A) of the Company and any formal announcements relating to the Company's financial performance, and reviewing significant financial reporting judgments contained in them;
- · developing and implementing policy on the engagement of the external auditor to supply non-audit services, taking into account relevant ethical guidance regarding the provision of non-audit services by the external audit firm, and reporting to the Board, identifying any matters in respect of which it considers that action or improvement is needed and making recommendations as to the steps to be taken:
- reviewing and monitoring the external auditor's independence and objectivity and the effectiveness of the audit process, taking into consideration the relevant UK professional and regulatory requirements:
- making recommendations to the Board for it to put submissions to the Company's shareholders for their approval at the general meeting in relation to the appointment, re-appointment and removal of the external auditor;
- approving the remuneration and terms of engagement of the external auditor;
- · monitoring and reviewing the effectiveness of the Company's internal audit function: and
- · reviewing the Company's internal financial controls and the system of internal controls.

GSK Annual Report 2009

U08350.SUB, DocName: 20-F, Doc: 1, Page: 209

Phone

complies with these requirements in its 2009 Annual Report.

#### 206

Comparison of New York Stock Exchange Corporate Governance Standards and GlaxoSmithKline plc's corporate governance practice

NYSE Corporate Governance Standards	Description of differences between GlaxoSmithKline's governance practice and the NYSE Corporate Governance Standards
<ul> <li>(C) discuss the listed company's earnings press releases, as well as financial information and earnings guidance provided to analysts and rating agencies;</li> </ul>	
<ul> <li>(D) discuss policies with respect to risk assessment and risk management;</li> </ul>	
(E) meet separately, periodically, with management, with internal auditors (or other personnel responsible for the internal audit function) and with independent auditors;	
<ul><li>(F) review with the independent auditor any audit problems or difficulties and management's response;</li></ul>	
<ul> <li>(G) set clear hiring policies for employees or former employees of the independent auditors; and</li> </ul>	
(H) report regularly to the board of directors.	
(d) Each listed company must have an internal audit function.	
8. Shareholders must be given the opportunity to vote on all equity- compensation plans and material revisions thereto, except for employment inducement awards, certain grants, plans and amendments in the context of mergers and acquisitions, and certain specific types of plans.	GlaxoSmithKline complies with corresponding domestic requirements in the Listing Rules of the UK Listing Authority, which mandate that the Company must seek shareholder approval for employee share schemes. Please see section 5(d) above.
Corporate governance guidelines	
<ol> <li>Listed companies must adopt and disclose corporate governance guidelines.</li> </ol>	GlaxoSmithKline complies with corresponding domestic requirements in the Listing Rules of the UK Listing Authority and the Combined Code, which require that GlaxoSmithKline include an explanation in its Annual Report of how it complies with the principles of the Combined Code and that it confirm that it complies with the Code's provisions or, where it does not, provide an explanation of why it does not comply. In addition, for accounting periods beginning on or after 29th June 2008, issuers are required to make certain mandatory corporate governance statements in the Directors' Report in accordance with new UK Disclosure and Transparency Rules, DTR 7, which was issued by the UK Financial Services Authority to implement the eighth Company Law Directive. GlaxoSmithKline

## BOWNE INTEGRATED TYPESETTING SYSTEM Site: BOWNE OF LONDON Name: GLAXOSMITHKLINE [E/O] CRC: 42659 EDGAR 2 CRC: 42659 EDGAR 2

## Comparison of New York Stock Exchange Corporate Governance Standards and GlaxoSmithKline plc's corporate governance practice

NYSE Corporate Governance Standards	Description of differences between GlaxoSmithKline's governance practice and the NYSE Corporate Governance Standards
<b>10.</b> Listed companies must adopt and disclose a code of business conduct and ethics for directors, officers and employees, and promptly disclose any waivers of the code for directors or executive officers.	GlaxoSmithKline's Code of Conduct for employees is available on the Company's website, as is the Code of Ethics for the CEO and CFO and other senior financial officers.
Description of significant differences	
11. Listed foreign private issuers must disclose any significant ways	GlaxoSmithKline fulfills this requirement by publishing this document.
in which their corporate governance practices differ from those followed by domestic companies under NYSE listing standards.	GlaxoSmithKline fulfills this requirement by including this disclosure in its annual report on Form 20-F.

Listed foreign private issuers are required to provide this disclosure in the English language and in their annual reports filed on Form 20-F.

GSK Annual Report 2009

[E/O]

U08350.SUB, DocName: 20-F, Doc: 1, Page: 211

CRC: 25127 EDGAR 2

208

## **American Depositary Shares**

#### Fees and charges payable by ADR holders

The Bank of New York Mellon serves as the depositary (the 'Depositary') for GlaxoSmithKline plc's American Depositary Receipt ('ADR') programme. Pursuant to the deposit agreement between GSK, the Depositary and owners and holders of ADR (the 'Deposit Agreement'), ADR holders may be required to pay various fees to the Depositary, and the Depositary may refuse to provide any service for which a fee is assessed until the applicable fee has been paid. In particular, the Depositary, under the terms of the Deposit Agreement, shall charge a fee of \$0.05 or less per ADR (or portion thereof) for (i) the issuance, execution and delivery of ADRs or (ii) the withdrawal of shares underlying the ADRs. In addition, ADR holders may be required under the Deposit Agreement to pay the Depositary (i) any tax, duty, governmental charge or fee or stock transfer or registration fee arising in connection with the foregoing transactions or otherwise, (ii) any expense resulting from the conversion of a foreign currency into U.S. dollars and (iii) the expense of certain communications made, at the request of the ADR holder, by cable taley or facesimile. The Depositary may (i) withhold dividends or other distributions or soll any or all of the shares underlying the ADRs in cable, telex or facsimile. The Depositary may (i) withhold dividends or other distributions or sell any or all of the shares underlying the ADRs in order to satisfy any tax or governmental charge and (ii) deduct from any cash distribution any tax payable thereon or the cost of any currency conversion.

#### Direct and indirect payments by the Depositary

The Depositary reimburses GSK for certain expenses it incurs in connection with the ADR programme, subject to a ceiling agreed between GSK and the Depositary from time to time. The Depositary has also agreed to waive certain standard fees associated with the administration of the programme.

The table below sets forth the amount of such payments received and claimed but not yet received in respect of the year ended 31st December 2009 as well as such payments received during 2009 in respect of the year ended 31st December 2008. GSK was also reimbursed £35,100 in 2009 for legal fees claimed with respect to 2007.

			Claimed in respect of 2009
Direct and indirect payments by the Depositary	of 2008	of 2009	but not yet received
Reimbursement of NYSE listing fees	-	\$387,787	_
Reimbursement of legal fees claimed in US dollars	\$162,284	-	\$333,735
Reimbursement of legal fees claimed in Sterling	£30,661	£34,173	£9,782
Reimbursement of PCAOB fees	-	\$161,700	—
Reimbursement of Annual Report production costs <sup>1</sup>	-	£10,000	£290,347
Reimbursement of Investor Relations expenses <sup>2</sup>	\$232,118	\$321,108	\$108,078
Distribution of annual general meeting materials	-	\$409,114	—
Tabulation of voting instructions cards	-	\$40,202	—
Reimbursement of other programme-related expenditures			
claimed in US dollars	-	_	\$16,050
Reimbursement of other programme-related expenditures			
claimed in Sterling	-	£22,500	£9,780

Annual report production costs include SEC filing fees.

Investor relations expenses include travel expenses, fees of investor relations consultants, expenses involved in arranging investor relations meetings and telephone expenses. 2

U08350.SUB, DocName: 20-F, Doc: 1, Page: 212

CRC: 4184 EDGAR 2

### **Item 19 Exhibits Exhibit Index**

Exhibit No.	Description
1.1	Memorandum and Articles of Association of the Registrant as in effect on the date hereof.
2.1	Deposit Agreement among the Registrant and The Bank of New York, as Depositary, and the holders from time to time of the American Depositary Receipts issued thereunder, including the form of American Depositary Receipt, is incorporated by reference to the Registration Statement on Form F-6 (No. 333-148017) filed with the Commission on December 12, 2007.
4.1	UK Service Agreement between GlaxoSmithKline Services Unlimited and Julian Heslop is incorporated by reference to Exhibit 4.3 to the Registrant's Annual Report on Form 20-F filed with the Commission on March 3, 2006.
4.2	Service Agreement between SmithKline Beecham Corporation and Moncef Slaoui is incorporated by reference to Exhibit 4.4 to the Registrant's Annual Report on Form 20-F filed with the Commission on February 29, 2008.
4.3	UK Service Agreement between GlaxoSmithKline Services Unlimited and Andrew Witty is incorporated by reference to Exhibit 4.5 to the Registrant's Annual Report on Form 20-F filed with the Commission on February 29, 2008.
4.4	Amendment to UK Service Agreement between GlaxoSmithKline Services Unlimited and Andrew Witty dated June 18, 2008 is incorporated by reference to Exhibit 4.4 to the Registrant's Annual Report on Form 20-F filed with the Commission on March 4, 2009.
4.5	Amendment to UK Service Agreement between GlaxoSmithKline Services Unlimited and Andrew Witty dated February 4, 2010.
8.1	A list of the Registrant's principal subsidiaries is incorporated by reference to pages 166 to 168 of this Annual Report on Form 20-F.
12.1	Certification Required by Rule 13a-14(a) or 15d-14(a) under the Securities Exchange Act of 1934 – Andrew Witty.
12.2	Certification Required by Rule 13a-14(a) or 15d-14(a) under the Securities Exchange Act of 1934 – Julian Heslop.
13.1	Certification Pursuant to Section 906 of the Sarbanes-Oxley Act of 2002 (Subsections (a) and (b) of Section 1350, Chapter 63 of Title 18, United States Code).
15.1	Consent of PricewaterhouseCoopers LLP.

U08350.SUB, DocName: 20-F, Doc: 1, Page: 213

Phone

210

## **Cross reference to Form 20-F**

This table has been provided as a cross reference from the information included in this Annual Report to the requirements of Form 20-F.

Item		Page
1	Identity of directors, senior management and advisers	n/a
2	Offer statistics and expected timetable	n/a
3	Key information	
Α	Selected financial data	186-188
D	Risk factors	43-47
4	Information on the company	
А	History and development of the company	10,40,145-151
В	Business overview	
	Products	11-14
	Economy and market	27-30,48
	Manufacture and supply	14
	Marketing and distribution	14,35,154
	Intellectual property	11
	Competition	11,14
	Regulation	26
	Research and development	15-19
	Environment, health and safety	24,25
	Corporate responsibility and community investment	21-23
С	Organisational structure	166-168
D	Property, plant and equipment	36
	Note 6 – Segment information	107-110
	Note 17 – Property, plant and equipment	118-119
<b>4A</b>	Unresolved staff comments	n/a
5	Operating and financial review and prospects	
А	Operating results	
	2009 and 2008	28-35
	2008 and 2007	48-53
В	Liquidity and capital resources	36-42
С	Research and development, patents and licenses,	11.10
-	etc.	11-19
D	Trend information	28-35
E F	Off-balance sheet arrangements	n/a
6	Tabular disclosure of contractual obligations           Directors, senior management and employees	38
о А	Directors, senior management and employees Directors and senior management	54-57
В	Compensation	54-57
Б	Remuneration Report	73-90
с	Board practices	75-90
U	Corporate governance	58-72
D	Employees	20
U	Note 10 – Employee costs	113
	Note 28 – Pensions and post-employment benefits	128-136
	Shareholder information	128-130
Е	Share ownership	100
L	Note 42 – Employee share schemes	161-165
	Share options	75,78-80
	Incentive plans	75,78-80 86,89
	•	85
	Directors' interests	65

ltem		Page
7	Major shareholders and related party transactions	
A	Major shareholders	62,63,177
В	Related party transactions	
	Note 35 – Related party transactions	142
8	Financial information	
A	Consolidated statements and other financial information	
	Financial statements	See item 18
	Dividend policy	3
	Note 44 – Legal proceedings	169-176
В	Significant changes	
	Note 40 – Post balance sheet events	15 <sup>-</sup>
9	The offer and listing	
A	Offer and listing details	
	Share price listing	193,194
С	Markets	194
10	Additional information	
В	Memorandum and Articles of Association	198-200
С	Material contracts	n/a
D	Exchange controls	194
Е	Taxation	196
н	Documents on display	194
11	Quantitative and qualitative disclosures about market risk	
	Treasury policies	40-42
	Note 41 – Financial instruments and related disclosures	152-16
12 D	Description of securities other than equity securities American Depositary Shares	208
13	Defaults, dividend arrearages and delinquencies	n/a
14	Material modifications to the rights of security holders and	
	use of proceeds	n/a
15	Controls and procedures	65-67,72
16	A	
	Audit Committee financial expert	68
-	Code of ethics	69
16C	Principal accountant fees and services	112
	Note 9 – Operating profit	
16D	Exemptions from the listing standard for audit committees	n/a
	Purchases of equity securities by the issuer and affiliated purchasers	
16E	purchasers	
16E	Note 33 – Share capital and share premium account	1/(
	Note 33 – Share capital and share premium account	
16F	Change in registrant's certifying accountant	n/a
16F 16G	Change in registrant's certifying accountant Corporate governance	n/a 201-207
16F 16G 17	Change in registrant's certifying accountant	n/a 201-207
16F 16G 17	Change in registrant's certifying accountant Corporate governance Financial statements Financial statements	n/a 201-201 n/a
16F 16G 17	Change in registrant's certifying accountant a Corporate governance Financial statements Financial statements Report of Independent Registered Public Accounting Firm	n/a 201-203 n/a 93
16F 16G 17	Change in registrant's certifying accountant a Corporate governance Financial statements Financial statements Report of Independent Registered Public Accounting Firm Consolidated income statement	n/a 201-20 n/a 9: 94-9!
16F 16G 17	Change in registrant's certifying accountant Corporate governance Financial statements Financial statements Report of Independent Registered Public Accounting Firm Consolidated income statement Consolidated statement of comprehensive income	n/a 201-20 n/a 93 94-94 94-94 94-94
16F 16G 17	Change in registrant's certifying accountant Corporate governance Financial statements Financial statements Report of Independent Registered Public Accounting Firm Consolidated income statement Consolidated statement of comprehensive income Consolidated balance sheet	n/a 201-20 n/a 94-94 94-94 94-94 94-94
16F 16G 17	Change in registrant's certifying accountant Corporate governance Financial statements Financial statements Report of Independent Registered Public Accounting Firm Consolidated income statement Consolidated statement of comprehensive income Consolidated balance sheet Consolidated statement of changes in equity	n/a 201-207 n/a 94-95 94-95 94-95 94-95 94-95
16F	Change in registrant's certifying accountant Corporate governance Financial statements Financial statements Report of Independent Registered Public Accounting Firm Consolidated income statement Consolidated statement of comprehensive income Consolidated balance sheet	14( 

Footnote (i) - see the company's Form 20-F filing with the Securities and Exchange Commission



### www.gsk.com

Head Office and Registered Office GlaxoSmithKline plc 980 Great West Road Brentford, Middlesex TW8 9GS United Kingdom Tel: +44 (0)20 8047 5000 Registered number: 3888792

Printed in the UK. The paper used in the production of this document is made from 100% post consumer waste. The pulp is bleached using a totally chlorine free process.



 BOWNE INTEGRATED TYPESETTING SYSTEM
 Site: BOWNE OF LONDON

 Name: GLAXOSMITHKLINE
 [E/O]
 CRC: 19888

 U08350.SUB, DocName: 20-F, Doc: 1, Page: 215
 CRC: 19888
 EDGAR 2

### Signature

The registrant hereby certifies that it meets all of the requirements for filing on Form 20-F and that it has duly caused and authorized the undersigned to sign this Annual Report on its behalf.

### GlaxoSmithKline plc

March 1, 2010

By: <u>/s/ Julian Heslop</u> Julian Heslop

Chief Financial Officer

U08350.SUB, DocName: EX-1.1, Doc: 2





Exhibit 1.1



Company No. 3888792

### MEMORANDUM

(As altered by Written Resolutions

passed on 19 May 2000 and 4 July 2000)

AND

### ARTICLES OF ASSOCIATION

(As adopted by Special Resolution passed on 21 May 2008 and amended by Special Resolutions passed on 20 May 2009)

OF

GlaxoSmithKline plc

[E/O]

U08350.SUB, DocName: EX-1.1, Doc: 2, Page: 2 Description: Exhibit 1.1 CRC: 24032 EDGAR 2

Company No. 3888792

The Companies Acts 1948 to 2006

COMPANY LIMITED BY SHARES

SPECIAL RESOLUTIONS

GlaxoSmithKline plc

Passed: 21 May 2008

At the EIGHTH ANNUAL GENERAL MEETING of the Company held on Wednesday 21st May 2008, the following resolutions were duly passed as SPECIAL RESOLUTIONS:-

### 13 Disapplication of pre-emption rights (Special resolution)

THAT for the purposes of Article 12 of the Company's Articles of Association, the Directors be and are hereby empowered pursuant to section 95 of the 1985 Act to allot equity securities (within the meaning of section 94 of the 1985 Act) for cash pursuant to the authority conferred on the Directors by Resolution 12 and/or where such allotment constitutes an allotment of equity securities by virtue of section 94 of the 1985 Act as if section 89(1) of the 1985 Act did not apply to such allotment, provided that this power shall be limited:

- (a) to the allotment of equity securities in connection with a rights issue (as defined in Article 12.5 of the Company's Articles of Association) provided that an offer of equity securities pursuant to any such rights issue need not be open to any shareholder holding Ordinary Shares as treasury shares; and
- (b) to the allotment (otherwise than pursuant to sub-paragraph (a) above) of equity securities up to an aggregate nominal amount of £68,525,560;

and shall expire at the end of the next Annual General Meeting of the Company to be held in 2009 or, if earlier, on 20th November 2009, save that the Company may before such expiry make an offer or agreement which would or might require equity securities to be allotted after such expiry and the Directors may allot equity securities in pursuance of such an offer or agreement as if the power conferred hereby had not expired.

### 14 Purchase of own shares by the Company (Special resolution)

THAT the Company be and is hereby generally and unconditionally authorised for the purposes of section 166 of the 1985 Act to make market purchases (within the meaning of section 163 of the 1985 Act) of its own Ordinary Shares of 25p each provided that:

BOWNE INTEGRATED TYPESETTING SYSTEM Name: GLAXOSMITHKLINE U08350.SUB, DocName: EX-1.1, Doc: 2, Page: 3 Description: Exhibit 1.1

- (a) the maximum number of Ordinary Shares hereby authorised to be purchased is 584,204,484;
- (b) the minimum price which may be paid for each Ordinary Share is 25p;
- (c) the maximum price which may be paid for each Ordinary Share shall be the higher of (i) an amount equal to 105% of the average of the middle market quotations for the Company's Ordinary Shares as derived from the London Stock Exchange Daily Official List for the five business days immediately preceding the day on which the Ordinary Share is contracted to be purchased and (ii) the higher of the price of the last independent trade and the highest current independent bid on the London Stock Exchange Official List at the time the purchase is carried out; and
- (d) the authority conferred by this resolution shall, unless renewed prior to such time, expire at the end of the next Annual General Meeting of the Company to be held in 2009 or, if earlier, on 20th November 2009 (provided that the Company may enter into a contract for the purchase of Ordinary Shares before the expiry of this authority which would or might be completed wholly or partly after such expiry).

### 15 Adopt new Articles of Association (Special resolution)

THAT the Articles of Association produced at the meeting and initialled by the Chairman for the purposes of identification, be adopted as the Articles of Association of the Company in substitution for, and to the exclusion of, all existing Articles of Association of the Company.

Victoria Whyte

**Deputy Company Secretary** 

[E/O]

U08350.SUB, DocName: EX-1.1, Doc: 2, Page: 4 Description: Exhibit 1.1 CRC: 62440 EDGAR 2 020-7551-5000 Operator: BOL00010T Date: 1-MAR-2010 11:44:50.90 BOT U08350 701.01.04.00 0/3

Company No. 3888792

The Companies Acts 1948 to 2006

COMPANY LIMITED BY SHARES

SPECIAL RESOLUTIONS

GlaxoSmithKline plc

Passed: 20 May 2009

At the NINTH ANNUAL GENERAL MEETING of the Company held on Wednesday 20th May 2009, the following resolutions were duly passed as SPECIAL RESOLUTIONS:-

### 12 Disapplication of pre-emption rights (Special resolution)

THAT the Directors be and are hereby empowered pursuant to section 95 of the 1985 Act to allot equity securities (within the meaning of section 94 of the 1985 Act) for cash pursuant to the authority conferred on the Directors by Resolution 11 and/or where such allotment constitutes an allotment of equity securities by virtue of section 94(3A) of the 1985 Act as if section 89(1) of the 1985 Act did not apply to such allotment, provided that this power shall be limited:

- (a) to the allotment of equity securities in connection with an offer or issue of equity securities (but in the case of the authority granted under paragraph (b) of Resolution 11, by way of a rights issue only):
  - (i) to ordinary shareholders in proportion (as nearly as may be practicable) to their existing holdings; and
  - (ii) to holders of other equity securities, as required by the rights of those securities or as the Board otherwise considers necessary,

but so that the Directors may make such exclusions or other arrangements as they consider expedient in relation to fractional entitlements, legal or practical problems under the laws of, or the requirements of any relevant regulatory body or stock exchange, in any territory, or any matter whatsoever; and

(b) in the case of the authority granted under paragraph (a) of Resolution 11, to the allotment (otherwise than pursuant to sub-paragraph (a) above) of equity securities up to an aggregate nominal amount of £64,854,519,

BOWNE INTEGRATED TYPESETTING SYSTEM	Site: BOWNE OF I	LONDON	Phone: 020-7551-5000	Operator: BOL00010T	Date: 1-MAR-2010 11:44:50.90
Name: GLAXOSMITHKLINE	[E/O]	CRC: 25190	BOT U0		
U08350.SUB, DocName: EX-1.1, Doc: 2, Page: 5 Description: Exhibit 1.1		EDGAR 2			

and shall expire at the end of the next Annual General Meeting of the company to be held in 2010 or, if earlier, on 30th June 2010, save that the company may before such expiry make an offer or agreement which would or might require equity securities to be allotted after such expiry and the Directors may allot equity securities in pursuance of such an offer or agreement as if the power conferred hereby had not expired.

### 13 Purchase of own shares by the company (Special resolution)

THAT the company be and is hereby generally and unconditionally authorised for the purposes of section 166 of the 1985 Act to make market purchases (within the meaning of section 163 of the 1985 Act) of its own Ordinary shares of 25p each provided that:

- (a) the maximum number of Ordinary shares hereby authorised to be purchased is 518,836,153;
- (b) the minimum price which may be paid for each Ordinary share is 25p;
- (c) the maximum price which may be paid for each Ordinary share shall be the higher of (i) an amount equal to 105% of the average of the middle market quotations for the company's Ordinary shares as derived from the London Stock Exchange Daily Official List for the five business days immediately preceding the day on which the Ordinary share is contracted to be purchased and (ii) the higher of the price of the last independent trade and the highest current independent bid on the London Stock Exchange Official List at the time the purchase is carried out; and
- (d) the authority conferred by this resolution shall, unless renewed prior to such time, expire at the end of the next Annual General Meeting of the company to be held in 2010 or, if earlier, on 30th June 2010 (provided that the company may enter into a contract for the purchase of Ordinary shares before the expiry of this authority which would or might be completed wholly or partly after such expiry).

### 15 Reduced notice of a general meeting other than an annual general meeting

THAT a general meeting of the company other than an Annual General Meeting may be called on not less than 14 clear days' notice.

Victoria Whyte

**Deputy Company Secretary** 

[E/O]

U08350.SUB, DocName: EX-1.1, Doc: 2, Page: 6 Description: Exhibit 1.1

## THE COMPANIES ACT 1985

COMPANY LIMITED BY SHARES

Memorandum of Association of

GlaxoSmithKline plc

### (as altered by Written Resolutions passed on 19 May 2000 and 4 July 2000)

- 1 The Company's name is "GlaxoSmithKline plc".<sup>(1)</sup>
- 2 The Company is to be a public company.
- 3 The registered office of the Company will be situate in England.
- 4 The Company's objects are:
- **4.1** To acquire and hold the whole or any part of the share capital of Glaxo Wellcome plc. and of the share capital of SmithKline Beecham plc. whether directly or through any subsidiary and generally to carry on business as an investment holding company and for that purpose to acquire debenture stock, bonds, notes, options, obligations and securities issued or guaranteed by any company wherever incorporated or carrying on business and debentures, debenture stock, bonds, notes, obligations and securities issued or guaranteed by any government, sovereign ruler, commissioners, public body or authority, supreme, dependent, municipal, local or otherwise in any part of the world and to exercise and enforce all rights and powers conferred by or incidental to the ownership of any such shares, stock, obligations or other securities including, without prejudice to the generality of the foregoing all such powers of veto or control as may be conferred or capable of exercise whether by virtue of the holding by the Company of some special proportion of the issued or nominal amount thereof or otherwise and to provide managerial, financial and other executive, supervisory and consultant services for or in relation to any company in which the Company is interested and all or any part of the businesses or operations of any such company upon such terms as may be thought fit.
- **4.2** To carry on business as a general commercial company and to carry on any trade or business or activity of any nature whatsoever which may seem to the directors to be capable of being conveniently or advantageously carried on, or to be expedient with a

On 14 January 2000 the Company's name was changed to Glaxo SmithKline Limited.

On 22 May 2000, the Company was re-registered as a public company with the name Glaxo SmithKline plc.

On 21 June 2000, the Company's name was changed to GlaxoSmithKline plc.

<sup>1</sup> The Company was incorporated as Trushelfco (no. 2577) on 6 December 1999.

[E/O]

U08350.SUB, DocName: EX-1.1, Doc: 2, Page: 7 Description: Exhibit 1.1 CRC: 40858 EDGAR 2

view to directly or indirectly enhancing the value of or to rendering profitable or more profitable any of the Company's assets or utilising or developing its skills, know-how or expertise.

- **4.3** To subscribe, underwrite, purchase, or otherwise acquire, and to hold, dispose of, and deal with, any shares or other securities or investments of any nature whatsoever, and any options or rights in respect thereof or interests therein, and to buy and sell foreign exchange.
- **4.4** To draw, make, accept, endorse, discount, negotiate, execute and issue, and to buy, sell and deal with bills of exchange, promissory notes, and other negotiable or transferable instruments or securities.
- **4.5** To amalgamate or enter into partnership or any joint venture or profit/loss-sharing arrangement or other association with any company, firm, person or body.
- **4.6** To purchase or otherwise acquire and undertake all or any part of the business, property and liabilities of any company, firm, person or body carrying on any business which the Company is authorised to carry on or possessed of any property suitable for the purposes of the Company.
- **4.7** To promote, or join in the promotion of, any company, whether or not having objects similar to those of the Company.
- **4.8** To borrow and raise money and to secure or discharge any debt or obligation of or binding on the Company in such manner as may be thought fit and in particular by mortgage and charges upon all or any part of the undertaking, property and assets (present and future) and the uncalled capital of the Company, or by the creation and issue of debentures, debenture stock or other securities of any description.
- **4.9** To advance, lend or deposit money or give credit to or with any company, firm or person on such terms as may be thought fit and with or without security.
- **4.10** To guarantee or give indemnities or provide security, whether by personal covenant or by mortgage or charge upon all or any part of the undertaking, property and assets (present and future) and the uncalled capital of the Company, or by all or any such methods, for the performance of any contracts or obligations, and the payment of capital or principal (together with any premium) and dividends or interest on any shares, debentures or other securities, of any person, firm or company including (without limiting the generality of the foregoing) any company which is for the time being a holding company of the Company or another subsidiary of any such holding company or is associated with the Company in business.
- **4.11** To issue any securities which the Company has power to issue for any other purpose by way of security or indemnity or in satisfaction of any liability undertaken or agreed to be undertaken by the Company.
- 4.12 To procure the registration, recognition or incorporation of the Company in or under the laws of any territory outside England.
- **4.13** To subscribe or guarantee money for any national, charitable, benevolent, public, general or useful object or for any purpose which may be considered likely directly or indirectly to further the interests of the Company or of its members.
- **4.14** (i) To establish and maintain or contribute to any pension or superannuation funds for the benefit of, and to give or procure the giving of donations, gratuities, pensions,

[E/O]

CRC: 33711

EDGAR 2

U08350.SUB, DocName: EX-1.1, Doc: 2, Page: 8 Description: Exhibit 1.1

allowances or emoluments to, any individuals who are or were at any time in the employment or service of the Company or of any associated company, or who are or were at any time directors or officers of the Company or of any associated company, and the wives, widows, families and dependants of any such individuals; to establish and subsidise or subscribe to any institutions, associated or funds which may be considered likely to benefit any such persons or to further the interests of the Company or of any associated company; and to make payments for or towards the insurance of any such persons.

(ii) To establish and maintain, and to lend or contribute to, any scheme for encouraging or facilitating the holding of shares or debentures or other securities in the Company or any associated company by or for the benefit of its employees or former employees, or those of any associated company, or by or for the benefit of such other persons as may for the time being be permitted by law, or any scheme for sharing profits with its employees or those of its associated companies, and (so far as for the time being permitted by law) to lend money to employees of the Company or of any associated company with a view to enabling them to acquire shares in the Company or any associated company.

(iii) (a) To purchase and maintain insurance for or for the benefit of any persons who are or were at any time directors, officers or employees or auditors of the Company, or of any associated company, or who are or were at any time trustees of any pension fund in which any employees of the Company or of any associated company are interested, including (without prejudice to the generality of the foregoing) insurance against any liability incurred by such persons in respect of any act or omission in the actual or purported execution and/or discharge of their duties and/or in the exercise or purported exercise of their powers and/or otherwise in relation to the Company or associated company or pension fund and (b) to such extent as may be permitted by law otherwise to indemnify or to exempt any such person against or from any such liability.

(iv) In this paragraph 4.14:

- (a) an "**associated company**" is any company (i) which is the Company's holding company or (ii) in which the Company or its holding company or any of the predecessors of the Company or of such holding company has any interest whether direct or indirect or (iii) which is in any way allied to or associated with the Company or its holding company or any of the predecessors of the Company, or (iv) which is a subsidiary undertaking of any other associated company; and
- (b) **"holding company**" and **"subsidiary undertaking**" have the same meanings as in the Companies Act 1985 as amended by the Companies Act 1989.
- **4.15** To distribute among members of the Company *in specie* or otherwise, by way of dividend or bonus or by way of reduction of capital, all or any of the property or assets of the Company, or any proceeds of sale or other disposal of any property or assets of the Company, with and subject to any incident authorised and consent required by law.
- **4.16** To do all or any of the things and matters aforesaid in any part of the world, and either as principals, agents, contractors, trustees or otherwise, and by or through trustees, agents, subsidiary companies or otherwise, and either alone or in conjunction with others.

BOWNE INTEGRATED TYPESETTING SYSTE	M Site: BOWNE	OF LONDON	Phone: 020-7551-5000	Operator: BOL00010T	Date: 1-MAR-2010 11:44:50.9
Name: GLAXOSMITHKLINE U08350.SUB, DocName: EX-1.1, Doc: 2, Page: 9 Description: Exhibit 1.1	[E/O]	CRC: 51484 EDGAR 2	BOT UO		09.00 0/7

4.17 To do all such other things as may be considered to be incidental or conducive to any of the above objects.

And it is hereby declared that (a) the objects set forth in each sub-clause of this clause shall not be restrictively construed but the widest interpretation shall be given thereto, and (b) the word "company" in this clause, except where used in reference to the Company, shall be deemed to include any partnership or other body of persons, whether corporate or unincorporated and whether domiciled in the United Kingdom or elsewhere, and (c) except where the context expressly so requires, none of the several paragraphs of this clause, or the objects therein specified, or the powers thereby conferred shall be limited by, or be deemed merely subsidiary or auxiliary to, any other paragraph of this clause, or the objects specified in such paragraph, or the powers thereby conferred but may be carried out in as full and ample manner and shall be construed in as wide a sense as if each of the said paragraphs defined in the objects of a separate, distinct and independent company.

- 5 The liability of the members is limited.
- 6 The Company's share capital is £100 divided into 100 Shares of £1 each and the company shall have the power to divide the original or any increased capital into several classes, and to attach thereto any preferential, deferred, qualified or other special rights, privileges, restrictions or conditions.<sup>(2)</sup>, <sup>(3)</sup>, <sup>(4)</sup>

We, the several persons whose names and addresses are subscribed, are desirous of being formed into a company, in pursuance of the Memorandum of Association, and we respectively agree to take the number of shares in the capital of the Company set opposite our respective names.

NAMES, ADDRESSES AND DESCRIPTIONS OF SUBSCRIBERS	Number of Shares taken by each Subscriber
For and on behalf of	
TRUCIDATOR NOMINEES LIMITED,	
35 Basinghall Street,	
London EC2V 5DB	One
J.S. HAW	
Director	
For and on behalf of	One
TREXCO LIMITED,	
35 Basinghall Street,	
London EC2V 5DB	
D.C.J. ROWE	
Authorised Signatory	
Dated the 26th day of November 1999	
WITNESS to the above signatures:-	
R.H. Smith	
35 Basinghall Street,	
London EC2V 5DB	

<sup>(2)</sup> By a Written Resolution passed on 19 May 2000 each ordinary share of £1 each in the capital of the Company was sub-divided into four ordinary shares of 25 pence each.

<sup>(3)</sup> By a Written Resolution passed on 19 May 2000 the authorised share capital of the Company was increased to £2,500,000,000 divided into 9,999,800,000 ordinary shares of 25 pence each and 50,000 redeemable preference shares of £1 each.

<sup>(4)</sup> On 31 August 2001 50,000 redeemable preference shares of £1 each were redeemed in accordance with Article 3.2 of the Company's Articles of Association. The nominal amount of such shares was converted into 200,000 ordinary shares of 25 pence each, resulting in the Company's authorised share capital of £2,500,000,000 being comprised of 10,000,000,000 ordinary shares of 25 pence each.

COMPANY NUMBER 3888792

### ARTICLES OF ASSOCIATION

(adopted by Special Resolution passed on 21 May 2008)

OF

**GLAXOSMITHKLINE PLC** 

U08350.SUB, DocName: EX-1.1, Doc: 2, Page: 11 Description: Exhibit 1.1

### CRC: 39121 EDGAR 2

# Phone: 020-7551-5000 Operator: BOL00010T Date: 1-MAR-2010 11:44:50.90 BOT U08350 701.01.11.00 0/2

### CONTENTS

		Page
1.	Exclusion of other Regulations	18
2.	Definitions	18
3.	Limited Liability	20
4.	Authorised Share Capital	20
5.	Rights Attached to Shares	20
6.	Redeemable Shares	20
7.	Purchase of Own Shares	20
8.	Variation of Rights	21
9.	Pari Passu Issues	21
10.	Unissued Shares	21
11.	Payment of Commission	21
12.	Trusts Not Recognised	21
13.	Suspension of Rights Where Non-Disclosure of Interest	22
14.	Uncertificated Shares	24
15.	Right to Share Certificates	26
16.	Replacement of Share Certificates	26
17.	Share Certificates Sent at Holder's Risk	26
18.	Execution of Share Certificates	26
19.	Company's Lien on Shares Not Fully Paid	27
20.	Enforcing Lien by Sale	27
21.	Application of Proceeds of Sale	27
22.	Calls	27

U08350.SUB, DocName: EX-1.1, Doc: 2, Page: 12 Description: Exhibit 1.1 CRC: 3314 EDGAR 2



22	Timing of Colls	Page 28
23.	Timing of Calls	
24.	Liability of Joint Holders	28
25.	Interest Due on Non-Payment	28
26.	Sums Due on Allotment Treated as Calls	28
27.	Power to Differentiate	28
28.	Payment of Calls in Advance	28
29.	Notice if Call or Instalment Not Paid	28
30.	Form of Notice	29
31.	Forfeiture for Non-Compliance with Notice	29
32.	Notice after Forfeiture	29
33.	Sale of Forfeited Shares	29
34.	Arrears to be Paid Notwithstanding Forfeiture	29
35.	Statutory Declaration as to Forfeiture	29
36.	Transfer	30
37.	Signing of Transfer	30
38.	Rights to Decline Registration of Partly Paid Shares	30
39.	Other Rights to Decline Registration	30
40.	No Fee for Registration	31
41.	Untraced Shareholders	31
42.	Transmission on Death	32
43.	Entry of Transmission in Register	32
44.	Election of Person Entitled by Transmission	33
45.	Rights of Person Entitled by Transmission	33
46.	Increase, Consolidation, Sub-Division and Cancellation	33
47.	Fractions	34

U08350.SUB, DocName: EX-1.1, Doc: 2, Page: 13 Description: Exhibit 1.1 CRC: 55246 EDGAR 2



48.	Reduction of Capital	Page 34
49.	Omission or Non-Receipt of Notice	34
50.	Postponement of General Meetings	34
51.	Resolutions of members at Annual General Meetings	35
52.	Quorum	35
53.	Procedure if Quorum Not Present	35
54.	Security Arrangements	36
55.	Confidential Information	36
56.	Chairman of General Meeting	37
57.	Orderly Conduct	37
58.	Entitlement to Attend and Speak	37
59.	Adjournments	37
60.	Notice of Adjournment	38
61.	Amendments to Resolutions	38
62.	Amendments Ruled Out of Order	38
63.	Votes of Members	38
64.	Method of Voting	39
65.	Votes of Joint Holders	39
66.	Voting on Behalf of Incapable Member	39
67.	No Right to Vote where Sums Overdue on Shares	39
68.	Objections or Errors in Voting	39
69.	Meaning of Approved Depositary	40
70.	Appointment of Approved Depositaries	40
71.	Register of Approved Depositaries	40
72.	Approved Depositaries' Attendance at General Meetings	41

U08350.SUB, DocName: EX-1.1, Doc: 2, Page: 14 Description: Exhibit 1.1 CRC: 2493 EDGAR 2



		Page
73.	Proxies of Appointed Depositaries	Page 41
74.	Identifying Appointed Proxies	41
75.	Appointment of Proxies	42
76.	Receipt of Proxies	42
77.	Maximum Validity of Proxy	43
78.	Form of Proxy	43
79.	Cancellation of Proxy's Authority	44
80.	Separate General Meetings	44
81.	Number of Directors	44
82.	Directors' Shareholding Qualification	44
83.	Power of Company to Appoint Directors	44
84.	Power of Board to Appoint Directors	44
85.	Retirement of Directors by Rotation	44
86.	Filling Vacancies	45
87.	Power of Removal by Special Resolution	45
88.	Persons Eligible as Directors	45
89.	Position of Retiring Directors	45
90.	Vacation of Office by Directors	45
91.	Alternate Directors	46
92.	Executive Directors	47
93.	Directors' Fees	48
94.	Additional Remuneration	48
95.	Expenses	49
96.	Pensions and Gratuities for Directors	49
97.	Conflicts of interest requiring board authorisation	49

U08350.SUB, DocName: EX-1.1, Doc: 2, Page: 15 Description: Exhibit 1.1 CRC: 2878 EDGAR 2



		Page 50
98.	Other conflicts of interest	50
99.	Benefits	51
100.	Quorum and voting requirements	51
101.	General	53
102.	General Powers of Company Vested in Board	54
103.	Borrowing Powers	54
104.	Agents	54
105.	Delegation to Individual Directors	55
106.	Official Seals	55
107.	Registers	55
108.	Provision for Employees	55
109.	Board Meetings	56
110.	Notice of Board Meetings	56
111.	Quorum	56
112.	Directors below Minimum through Vacancies	56
113.	Appointment of Chairman	56
114.	Competence of Meetings	57
115.	Voting	57
116.	Delegation to Committees	57
117.	Participation in Meetings	57
118.	Resolution in Writing	57
119.	Validity of Acts of Board or Committee	58
120.	Appointment and Removal of the Secretary	58
121.	Use of Seals	58
122.	Declaration of Dividends by Company	58

U08350.SUB, DocName: EX-1.1, Doc: 2, Page: 16 Description: Exhibit 1.1 CRC: 3400 EDGAR 2



		Page
123.	Payment of Interim and Fixed Dividends by Board	<u>Page</u> 58
124.	Calculation and Currency of Dividends	59
125.	Amounts Due on Shares may be Deducted from Dividends	59
126.	No Interest on Dividends	59
127.	Payment Procedure	59
128.	Uncashed Dividends	60
129.	Forfeiture of Unclaimed Dividends	60
130.	Dividends Not in Cash	61
131.	Scrip Dividends and Dividend Plans Generally	61
132.	Power to Capitalise Reserves and Funds	63
133.	Settlement of Difficulties in Distribution	64
134.	Power to Choose Any Record Date	64
135.	Inspection of Records	64
136.	Summary Financial Statements	64
137.	Method of Service	64
138.	Record Date for Service	65
139.	Members Resident Abroad or on Branch Registers	66
140.	Service of Notice on Person Entitled by Transmission	66
141.	Deemed Delivery	67
142.	Notice When Post Not Available	67
143.	Presumptions Where Documents Destroyed	68
144.	Indemnity of Directors	69

U08350.SUB, DocName: EX-1.1, Doc: 2, Page: 17 Description: Exhibit 1.1 Phone

### ARTICLES OF ASSOCIATION

of

### GLAXOSMITHKLINE PLC

(adopted by Special Resolution passed on 21 May 2008)

### Interpretation

### 1. Exclusion of other Regulations

No regulations set out in any statute, or in any statutory instrument or other subordinate legislation made under any statute, concerning companies shall apply as the regulations or articles of the company.

### 2. Definitions

In these articles unless the context otherwise requires:

"address" includes a number or address used for the purposes of sending or receiving documents or information by electronic means;

"<u>these articles</u>" means these articles of association as altered from time to time and the expression "<u>this article</u>" shall be construed accordingly;

"associated company" means any company (i) which is the company's holding company or (ii) in which the company or its holding company or any of the predecessors of the company or of such holding company has any interest whether direct or indirect or (iii) which is in any way allied to or associated with the company or its holding company or any of the predecessors of the company or of such holding company or any of the predecessors of the company or of such holding company or any of the predecessors of the company or of such holding company, of (iv) which is a subsidiary undertaking or any other associated company;

"the auditors" means the auditors from time to time of the company or, in the case of joint auditors, any one of them;

"the Bank of England base rate" means the base lending rate most recently set by the Monetary Policy Committee of the Bank of England in connection with its responsibilities under Part 2 of the Bank of England Act 1998;

[E/O]

U08350.SUB, DocName: EX-1.1, Doc: 2, Page: 18 Description: Exhibit 1.1 CRC: 59817 EDGAR 2

"the board" means the board of directors from time to time of the company or the directors present at a meeting of the directors at which a quorum is present;

"certificated share" means a share which is not an uncertificated share and references in these articles to a share being held in certificated form shall be construed accordingly;

"<u>clear days</u>" in relation to the period of a notice means that period excluding the day when the notice is served or deemed to be served and the day for which it is given or on which it is to take effect;

"the Companies Acts" means every statute (including any orders, regulations or other subordinate legislation made under it) from time to time in force concerning companies in so far as it applies to the company;

"the holder" in relation to any shares means the person whose name is entered in the register as the holder of those shares;

"the office" means the registered office from time to time of the company;

"paid up" means paid up or credited as paid up;

"participating class" means a class of shares title to which is permitted by an Operator to be transferred by means of a relevant system;

"person entitled by transmission" means a person whose entitlement to a share in consequence of the death or bankruptcy of a member or of any other event giving rise to its transmission by operation of law has been noted in the register;

"the register" means the register of members of the company;

"seal" means any common or official seal that the company may be permitted to have under the Companies Acts;

"<u>the secretary</u>" means the secretary, or (if there are joint secretaries) any one of the joint secretaries, of the company and includes an assistant or deputy secretary and any person appointed by the board to perform any of the duties of the secretary;

"the uncertificated securities rules" means any provision of the Companies Acts relating to the holding, evidencing of title to, or transfer of uncertificated shares and any legislation, rules or other arrangements made under or by virtue of such provision;

"<u>uncertificated share</u>" means a share of a class which is at the relevant time a participating class, title to which is recorded on the register as being held in uncertificated form and references in these articles to a share being held in uncertificated form shall be construed accordingly;

"United Kingdom" means Great Britain and Northern Ireland;

references to a document being <u>signed</u> or to <u>signature</u> include references to its being executed under hand or under seal or by any other method and, in the case of a

[E/O]

U08350.SUB, DocName: EX-1.1, Doc: 2, Page: 19 Description: Exhibit 1.1

communication in electronic form, such references are to its being authenticated as specified by the Companies Acts;

CRC: 55177

EDGAR 2

references to **writing** include references to any method of representing or reproducing words in a legible and non-transitory form whether sent or supplied in electronic form or otherwise;

020-7551-5000 Operator: BOL00010T Date: 1-MAR-2010 11:44:50.90 BOT U08350 701.01.19.00 0/2

words or expressions to which a particular meaning is given by the Companies Acts in force when these articles or any part of these articles are adopted bear (if not inconsistent with the subject matter or context) the same meaning in these articles or that part (as the case may be) save that the word "**company**" shall include any body corporate; and

references to a **meeting** shall not be taken as requiring more than one person to be present if any quorum requirement can be satisfied by one person.

Headings are included only for convenience and shall not affect meaning.

### 3. Limited Liability

The liability of members of the company is limited to the amount, if any, unpaid on the shares in the company held by them.

### **Share Capital**

### 4. Authorised Share Capital

The authorised share capital of the company at the date of adoption of this article is  $\pounds 2,500,000,000$  divided into 10,000,000,000 ordinary shares of 25p each.

#### 5. Rights Attached to Shares


Subject to any rights attached to existing shares, any share may be issued with or have attached to it such rights and restrictions as the company may by ordinary resolution decide or, if no such resolution has been passed or so far as the resolution does not make specific provision, as the board may decide.

### 6. Redeemable Shares

Subject to any rights attached to existing shares, any share may be issued which is to be redeemed, or is liable to be redeemed at the option of the company or the holder.

#### 7. Purchase of Own Shares

Subject to the provisions of the Companies Acts and to any rights attached to existing shares, the company may purchase or may enter into a contract under which it will or may purchase all or any of its shares of any class, including any redeemable shares. Neither the company nor the board shall be required to select the shares to be purchased rateably or in any other particular manner as between the holders of shares of the same class or as between them and the holders of shares of any other class or in accordance with the rights as to dividends or capital conferred by any class of shares.



U08350.SUB, DocName: EX-1.1, Doc: 2, Page: 20 Description: Exhibit 1.1



### 8. Variation of Rights

Subject to the provisions of the Companies Acts, all or any of the rights attached to any existing class of shares may from time to time (whether or not the company is being wound up) be varied either with the consent in writing of the holders of not less than three-fourths in nominal value of the issued shares of that class (excluding any shares of that class held as treasury shares) or with the sanction of a special resolution passed at a separate general meeting of the holders of those shares. All the provisions of these articles as to general meetings of the company shall, with any necessary modifications, apply to any such separate general meeting, but so that the necessary quorum shall be two persons entitled to vote and holding or representing by proxy not less than one-third in nominal value of the issued shares of the class (excluding any shares), (but so that at any adjourned meeting one holder entitled to vote and present in person or by proxy (whatever the number of shares held by him) shall be a quorum), that every holder of shares of the class present in person or by proxy and entitled to vote shall be entitled to one vote for every share of the class held by him (subject to any rights or restrictions attached to any class of shares). The foregoing provisions of this article shall apply to the variation of the special rights attached to some only of the shares of any class as if each group of shares of the class differently treated formed a separate class and their special rights were to be varied.

### 9. Pari Passu Issues

The rights conferred upon the holders of any shares shall not, unless otherwise expressly provided in the rights attaching to those shares, be deemed to be varied by the creation or issue of further shares ranking pari passu with them.

### 10. Unissued Shares

Subject to the provisions of the Companies Acts and these articles and to any resolution passed by the company and without prejudice to any rights attached to existing shares, the unissued shares of the company (whether forming part of the original or any increased capital) shall be at the disposal of the board which may offer, allot, grant options over or otherwise deal with or dispose of them to such persons, at such times and for such consideration and upon such terms as the board may decide.

### 11. Payment of Commission

The company may in connection with the issue of any shares or the sale for cash of treasury shares exercise all powers of paying commission and brokerage conferred or permitted by the Companies Acts. Any such commission or brokerage may be satisfied by the payment of cash or by the allotment of fully or partly-paid shares or other securities or partly in one way and partly in the other.

### 12. Trusts Not Recognised

Except as ordered by a court of competent jurisdiction or as required by law, no person shall be recognised by the company as holding any share upon any trust and the company shall not be bound by or required in any way to recognise (even when having notice of it)

 BOWNE INTEGRATED TYPESETTING SYSTEM
 Site: BOWNE OF LONDON

 Name: GLAXOSMITHKLINE
 [E/O]
 CRC: 48022

 U08350.SUB, DocName: EX-1.1, Doc: 2, Page: 21
 CRC: 48022
 BOT U08350 701.01.21.00 0/2

 Description: Exhibit 1.1
 CRC: 48022
 Description: Exhibit 1.1

any interest in any share or (except only as by these articles or by law otherwise provided) any other right in respect of any share other than an absolute right to the whole of the share in the holder.

### 13. Suspension of Rights Where Non-Disclosure of Interest

- (A) Where the holder of any shares in the company, or any other person appearing to be interested in those shares, fails to comply within the relevant period with any statutory notice in respect of those shares or, in purported compliance with such a notice, has made a statement which is false or inadequate in a material particular, the company may give the holder of those shares a further notice (a "restriction notice") to the effect that from the service of the restriction notice those shares will be subject to some or all of the relevant restrictions, and from service of the restriction notice those shares shall, notwithstanding any other provision of these articles, be subject to those relevant restrictions accordingly. For the purpose of enforcing the relevant restriction referred to in <u>sub-paragraph</u> (iii) of the definition of "relevant restrictions", the board may give notice to the relevant member requiring the member to change the relevant shares held in uncertificated form to certificated form by the time stated in the notice and to keep them in certificated form for as long as the board requires. The notice may also state that the member may not change any of the relevant shares held in certificated form to uncertificated form. If the member does not comply with the notice, the board may authorise any person to instruct the Operator to change the relevant shares held in uncertificated form to certificated form.
- (B) If after the service of a restriction notice in respect of any shares the board is satisfied that all information required by any statutory notice relating to those shares or any of them from their holder or any other person appearing to be interested in the shares the subject of the restriction notice has been supplied, the company shall, within seven days, cancel the restriction notice. The company may at any time at its discretion cancel any restriction notice or exclude any shares from it. The company shall cancel a restriction notice within seven days after receipt of a notice in writing that the relevant shares have been transferred pursuant to an arm's length sale.
- (C) Where any restriction notice is cancelled or ceases to have effect in relation to any shares, any moneys relating to those shares which were withheld by reason of that notice shall be paid without interest to the person who would but for the notice have been entitled to them or as he may direct.
- (D) Any new shares in the company issued in right of any shares subject to a restriction notice shall also be subject to the restriction notice, and the board may make any right to an allotment of the new shares subject to restrictions corresponding to those which will apply to those shares by reason of the restriction notice when such shares are issued.
- (E) Any holder of shares on whom a restriction notice has been served may at any time request the company to give in writing the reason why the restriction notice has been served, or why it remains uncancelled, and within 14 days of receipt of such a notice the company shall give that information accordingly.

[E/O]

U08350.SUB, DocName: EX-1.1, Doc: 2, Page: 22 Description: Exhibit 1.1



020-7551-5000 Operator: BOL00010T Date: 1-MAR-2010 11:44:50.90 BOT U08350 701.01.22.00 0/2

- (F) Where a person appearing to be interested in shares has been served with a statutory notice and the shares in which he appears to be interested are held by an Approved Depositary, this article applies only to those shares which are held by the Approved Depositary in which that person appears to be interested and not (so far as that person's apparent interest is concerned) to any other shares held by the Approved Depositary.
- (G) Where a member who is an Approved Depositary has been served with a statutory notice, the obligations of that member will be limited to disclosing to the company information relating to any person who appears to be interested in the shares held by it which has been recorded by it in accordance with the arrangement under which it was appointed as an Approved Depositary.
- (H) If a statutory notice is given by the company to a person appearing to be interested in any share, a copy shall at the same time be given to the holder, but the failure or omission to do so or the non-receipt of the copy by the holder shall not invalidate such notice.
- (I) This article is in addition to, and shall not in any way prejudice or affect, the statutory rights of the company arising from any failure by any person to give any information required by a statutory notice within the time specified in it. For the purpose of this article a statutory notice need not specify the relevant period, and may require any information to be given before the expiry of the relevant period.
- (J) In this article:

a sale is an "<u>arm's length sale</u>" if the board is satisfied that it is a bona fide sale of the whole of the beneficial ownership of the shares to a party unconnected with the holder or with any person appearing to be interested in such shares and shall include a sale made by way of or in pursuance of acceptance of a takeover offer and a sale made through a recognised investment exchange or any other stock exchange outside the United Kingdom. For this purpose an associate (within the definition of that expression in any statute relating to insolvency in force at the date of adoption of this article) shall be included amongst the persons who are connected with the holder or any person appearing to be interested in such shares;

"<u>person appearing to be interested</u>" in any shares shall mean any person named in a response to a statutory notice or otherwise notified to the company by a member as being so interested or shown in any register or record kept by the company under the Companies Acts as so interested or, taking into account a response or failure to respond in the light of the response to any other statutory notice and any other relevant information in the possession of the company, any person whom the company knows or has reasonable cause to believe is or may be so interested;

"<u>person with a 0.25 per cent. interest</u>" means a person who holds, or is shown in any register or record kept by the company under the Companies Acts as having an interest in, shares in the company which comprise in total at least 0.25 per cent. in number or nominal value of the shares of the company (calculated exclusive of any shares held as treasury shares), or of any class of such shares (calculated U08350.SUB, DocName: EX-1.1, Doc: 2, Page: 23 Description: Exhibit 1.1

exclusive of any shares of that class held as treasury shares), in issue at the date of service of the restriction notice;

CRC: 36961

EDGAR 2

"relevant period" means a period of 14 days following service of a statutory notice;

[E/O]

"relevant restrictions" mean in the case of a restriction notice served on a person with a 0.25 per cent. interest that:

 (i) the shares shall not confer on the holder any right to attend or vote either personally or by proxy at any general meeting of the company or at any separate general meeting of the holders of any class of shares in the company or to exercise any other right conferred by membership in relation to general meetings;

020-7551-5000 Operator: BOL00010T Date: 1-MAR-2010 11:44:50.90 **BOT U08350 701.01.23.00 0/2** 

- (ii) the board may withhold payment of all or any part of any dividends or other moneys payable in respect of the shares and the holder shall not be entitled to receive shares in lieu of dividend;
- (iii) the board may decline to register a transfer of any of the shares which are certificated shares, unless such a transfer is pursuant to an arm's length sale,

and in any other case mean only the restriction specified in sub-paragraph (i) of this definition; and

"statutory notice" means a notice served by the company under the Companies Acts requiring particulars of interests in shares or of the identity of persons interested in shares.

#### 14. Uncertificated Shares

- (A) Pursuant and subject to the uncertificated securities rules, the board may permit title to shares of any class to be evidenced otherwise than by a certificate and title to shares of such a class to be transferred by means of a relevant system and may make arrangements for a class of shares (if all shares of that class are in all respects identical) to become a participating class. Title to shares of a particular class may only be evidenced otherwise than by a certificate where that class of shares is at the relevant time a participating class. The board may also, subject to compliance with the uncertificated securities rules, determine at any time that title to any class of shares may from a date specified by the board no longer be evidenced otherwise than by a certificate or that title to such a class shall cease to be transferred by means of any particular relevant system.
- (B) In relation to a class of shares which is a participating class and for so long as it remains a participating class, no provision of these articles shall apply or have effect to the extent that it is inconsistent in any respect with:
  - (i) the holding of shares of that class in uncertificated form;

U08350.SUB, DocName: EX-1.1, Doc: 2, Page: 24 Description: Exhibit 1.1 020-7551-5000 Operator: BOL00010T Date: 1-MAR-2010 11:44:50.90 BOT U08350 701.01.24.00 0/2

(ii) the transfer of title to shares of that class by means of a relevant system; and

[E/O]

(iii) any provision of the uncertificated securities rules,

and, without prejudice to the generality of this article, no provision of these articles shall apply or have effect to the extent that it is in any respect inconsistent with the maintenance, keeping or entering up by the Operator, so long as that is permitted or required by the uncertificated securities rules, of an Operator register of securities in respect of that class of shares in uncertificated form.

- (C) Shares of a class which is at the relevant time a participating class may be changed from uncertificated to certificated form, and from certificated to uncertificated form, in accordance with and subject as provided in the uncertificated securities rules.
- (D) If, under these articles or the Companies Acts, the company is entitled to sell, transfer or otherwise dispose of, forfeit, re-allot, accept the surrender of or otherwise enforce a lien over an uncertificated share, then, subject to these articles and the Companies Acts, such entitlement shall include the right of the board to:
  - (i) require the holder of that uncertificated share by notice in writing to change that share from uncertificated to certificated form within such period as may be specified in the notice and keep it as a certificated share for as long as the board requires;
  - (ii) appoint any person to take such other steps, by instruction given by means of a relevant system or otherwise, in the name of the holder of such share as may be required to effect the transfer of such share and such steps shall be as effective as they had been taken by the registered holder of that share; and
  - (iii) take such other action that the board considers appropriate to achieve the sale, transfer, disposal, forfeiture, re-allotment or surrender of that share or otherwise to enforce a lien in respect of that share.
- (E) Unless the board otherwise determines, shares which a member holds in uncertificated form shall be treated as separate holdings from any shares which that member holds in certificated form. However shares held in uncertificated form shall not be treated as forming a class which is separate from certificated shares with the same rights.
- (F) Unless the board otherwise determines or the uncertificated securities rules otherwise require, any shares issued or created out of or in respect of any uncertificated shares shall be uncertificated shares and any shares issued or created out of or in respect of any certificated shares shall be certificated shares.
- (G) The company shall be entitled to assume that the entries on any record of securities maintained by it in accordance with the uncertificated securities rules and regularly reconciled with the relevant Operator register of securities are a complete and accurate reproduction of the particulars entered in the Operator register of



U08350.SUB, DocName: EX-1.1, Doc: 2, Page: 25 Description: Exhibit 1.1

securities and shall accordingly not be liable in respect of any act or thing done or omitted to be done by or on behalf of the company in reliance on such assumption; in particular, any provision of these articles which requires or envisages that action will be taken in reliance on information contained in the register shall be construed to permit that action to be taken in reliance on information contained in any relevant record of securities (as so maintained and reconciled).

### 15. Right to Share Certificates

Every person (except a person to whom the company is not by law required to issue a certificate) whose name is entered in the register as a holder of any certificated shares shall be entitled, without payment, to receive within the time limits prescribed by the Companies Acts (or, if earlier, within any prescribed time limit or within a time specified when the shares were issued) one certificate for all those shares of any one class. In the case of a certificated share held jointly by several persons, the company shall not be bound to issue more than one certificate and delivery of a certificate to one of several joint holders shall be sufficient delivery to all. A member who transfers some but not all of the shares comprised in a certificate shall be entitled to a certificate for the balance without charge to the extent the balance is to be held in certificated form.

#### 16. Replacement of Share Certificates

If a share certificate is defaced, worn out, lost or destroyed, it may be replaced on such terms (if any) as to evidence and indemnity as the board may decide and, where it is defaced or worn out, after delivery of the old certificate to the company. Any two or more certificates representing shares of any one class held by any member shall at his request be cancelled and a single new certificate for such shares issued in lieu. Any certificate representing shares of any one class held by any member may at his request be cancelled and two or more certificates for such shares may be issued instead. The board may require the payment of any exceptional out-of-pocket expenses of the company incurred in connection with the issue of any certificates under this article. Any one of two or more joint holders may request replacement certificates under this article.

### 17. Share Certificates Sent at Holder's Risk

Every share certificate sent in accordance with these articles will be sent at the risk of the member or other person entitled to the certificate. The company will not be responsible for any share certificate lost or delayed in the course of delivery.

#### 18. Execution of Share Certificates

Every share certificate shall be executed under a seal or in such other manner as the board, having regard to the terms of issue and any listing requirements, may authorise and shall specify the number and class of the shares to which it relates and the amount or respective amounts paid up on the shares. The board may by resolution decide, either generally or in any particular case or cases, that any signatures on any share certificates need not be autographic but may be applied to the certificates by some mechanical or other means or may be printed on them or that the certificates need not be signed by any person.

U08350.SUB, DocName: EX-1.1, Doc: 2, Page: 26 Description: Exhibit 1.1



### Lien

### 19. Company's Lien on Shares Not Fully Paid

The company shall have a first and paramount lien on every share (not being a fully paid share) for all amounts payable to the company (whether presently or not) in respect of that share. The company's lien on a share shall extend to every amount payable in respect of it. The board may at any time either generally or in any particular case waive any lien that has arisen or declare any share to be wholly or in part exempt from the provisions of this article.

### 20. Enforcing Lien by Sale

The company may sell, in such manner as the board may decide, any share on which the company has a lien if a sum in respect of which the lien exists is presently payable and is not paid within 14 clear days after a notice has been served on the holder of the share or the person who is entitled by transmission to the share, demanding payment and stating that if the notice is not complied with the share may be sold. For giving effect to the sale the board may authorise some person to sign an instrument of transfer of the share sold to or in accordance with the directions of the purchaser. The transferee shall not be bound to see to the application of the purchase money, nor shall his title to the share be affected by any irregularity or invalidity in relation to the sale.

### 21. Application of Proceeds of Sale

The net proceeds, after payment of the costs, of the sale by the company of any share on which it has a lien shall be applied in or towards payment or discharge of the debt or liability in respect of which the lien exists so far as it is presently payable, and any residue shall (subject to a like lien for debts or liabilities not presently payable as existed upon the share prior to the sale and upon surrender, if required by the company, for cancellation of the certificate for the share sold) be paid to the person who was entitled to the share at the time of the sale.

### **Calls on Shares**

### 22. Calls

Subject to the terms of issue, the board may from time to time make calls upon the members in respect of any moneys unpaid on their shares (whether on account of the nominal amount of the shares or by way of premium) and not payable on a date fixed by or in accordance with the terms of issue, and each member shall (subject to the company serving upon him at least 14 clear days' notice specifying when and where payment is to be made) pay to the company as required by the notice the amount called on his shares. A call may be made payable by instalments. A call may be revoked or postponed, in whole or in part, as the board may decide. A person upon whom a call is made shall remain liable jointly and severally with the successors in title to his shares for all calls made upon him notwithstanding the subsequent transfer of the shares in respect of which the call was made.

[E/O]

U08350.SUB, DocName: EX-1.1, Doc: 2, Page: 27 Description: Exhibit 1.1 CRC: 12308 EDGAR 2

### 23. Timing of Calls

A call shall be deemed to have been made at the time when the resolution of the board authorising the call was passed.

### 24. Liability of Joint Holders

The joint holders of a share shall be jointly and severally liable to pay all calls in respect of the share.

### 25. Interest Due on Non-Payment

If a call remains unpaid after it has become due and payable, the person from whom it is due and payable shall pay interest on the amount unpaid from the day it is due and payable to the time of actual payment at such rate (not exceeding the Bank of England base rate by more than five percentage points) as the board may decide, and all expenses that have been incurred by the company by reason of such nonpayment, but the board shall be at liberty in any case or cases to waive payment of the interest or expenses wholly or in part.

### 26. Sums Due on Allotment Treated as Calls

Any amount which becomes payable in respect of a share on allotment or on any other date fixed by or in accordance with the terms of issue, whether in respect of the nominal amount of the share or by way of premium or as an instalment of a call, shall be deemed to be a call and, if it is not paid, all the provisions of these articles shall apply as if the sum had become due and payable by virtue of a call.

### 27. Power to Differentiate

The board may on or before the issue of shares differentiate between the allottees or holders as to the amount of calls to be paid and the times of payment.

### 28. Payment of Calls in Advance

The board may, if it thinks fit, receive from any member who is willing to advance them all or any part of the moneys uncalled and unpaid upon any shares held by him and on all or any of the moneys so advanced may (until they would, but for the advance, become presently payable) pay interest at such rate (not exceeding the Bank of England base rate by more than five percentage points, unless the company by ordinary resolution shall otherwise direct) as the board may decide.

### **Forfeiture of Shares**

### 29. Notice if Call or Instalment Not Paid

If any call or instalment of a call remains unpaid on any share after the day appointed for payment, the board may at any time serve a notice on the holder requiring payment of so much of the call or instalment as is unpaid, together with any interest which may have accrued and any expenses incurred by the company by reason of such non-payment.

[E/O]

U08350.SUB, DocName: EX-1.1, Doc: 2, Page: 28 Description: Exhibit 1.1



### 30. Form of Notice

The notice shall name a further day (not being less than 14 clear days from the date of the notice) on or before which, and the place where, the payment required by the notice is to be made and shall state that in the event of non-payment on or before the day and at the place appointed, the shares in respect of which the call has been made or instalment is payable will be liable to be forfeited.

### 31. Forfeiture for Non-Compliance with Notice

If the notice is not complied with, any share in respect of which it was given may, at any time before payment of all calls or instalments and interest and expenses due in respect of it have been made, be forfeited by a resolution of the board to that effect and the forfeiture shall include all dividends declared and other moneys payable in respect of the forfeited shares and not paid before the forfeiture. The board may accept the surrender of any share liable to be forfeited and, in that event, references in these articles to forfeiture shall include surrender.

### 32. Notice after Forfeiture

When any share has been forfeited, notice of the forfeiture shall be served upon the person who was before forfeiture the holder of the share but no forfeiture shall be invalidated by any omission or neglect to give notice.

### **33.** Sale of Forfeited Shares

Until cancelled in accordance with the requirements of the Companies Acts, a forfeited share shall be deemed to be the property of the company and may be sold or otherwise disposed of either to the person who was, before forfeiture, the holder or to any other person upon such terms and in such manner as the board shall decide. The board may for the purposes of the disposal authorise some person to sign an instrument of transfer to the designated transferee. The company may receive the consideration (if any) given for the share on its disposal. At any time before a sale or disposition the forfeiture may be cancelled by the board on such terms as the board may decide.

### 34. Arrears to be Paid Notwithstanding Forfeiture

A person whose shares have been forfeited shall cease to be a member in respect of them and shall surrender to the company for cancellation the certificate for the forfeited shares but shall remain liable to pay to the company all moneys which at the date of the forfeiture were payable by him to the company in respect of those shares with interest thereon at such rate (not exceeding the Bank of England base rate by more than five percentage points) as the board may decide from the date of forfeiture until payment, and the company may enforce payment without being under any obligation to make any allowance for the value of the shares forfeited or for any consideration received on their disposal.

### 35. Statutory Declaration as to Forfeiture

A statutory declaration that the declarant is a director of the company or the secretary and that a share has been forfeited on a specified date shall be conclusive evidence of the

[E/O]

U08350.SUB, DocName: EX-1.1, Doc: 2, Page: 29 Description: Exhibit 1.1



020-7551-5000 Operator: BOL00010T Date: 1-MAR-2010 11:44:50.90 BOT U08350 701.01.29.00 0/2

facts stated in it as against all persons claiming to be entitled to the share. The declaration shall (subject to the signing of an instrument of transfer if necessary) constitute a good title to the share and the person to whom the share is sold or otherwise disposed of shall not be bound to see to the application of the purchase money (if any) nor shall his title to the share be affected by any irregularity or invalidity in the proceedings relating to the forfeiture, sale or disposal.

### **Transfer of Shares**

### 36. Transfer

(A) Subject to such of the restrictions of these articles as may be applicable:

- (i) any member may transfer all or any of his uncertificated shares by means of a relevant system in such manner provided for, and subject as provided in, the uncertificated securities rules, and accordingly no provision of these articles shall apply in respect of an uncertificated share to the extent that it requires or contemplates the effecting of a transfer by an instrument in writing or the production of a certificate for the share to be transferred; and
- (ii) any member may transfer all or any of his certificated shares by an instrument of transfer in any usual form or in any other form which the board may approve.
- (B) The transferor of a share shall be deemed to remain the holder of the share concerned until the name of the transferee is entered in the register in respect of it.

### 37. Signing of Transfer

The instrument of transfer of a certificated share shall be signed by or on behalf of the transferor and (in the case of a partly paid share) the transferee. All instruments of transfer, when registered, may be retained by the company.

### 38. Rights to Decline Registration of Partly Paid Shares

The board can decline to register any transfer of any share which is not a fully paid share.

#### 39. Other Rights to Decline Registration

- (A) Registration of a transfer of an uncertificated share may be refused in the circumstances set out in the uncertificated securities rules, and where, in the case of a transfer to joint holders, the number of joint holders to whom the uncertificated share is to be transferred exceeds four.
- (B) The board may decline to register any transfer of a certificated share unless:
  - (i) the instrument of transfer is duly stamped or duly certified or otherwise shown to the satisfaction of the board to be exempt from stamp duty and is left at the office or such other place as the board may from time to time determine accompanied (save in the case of a transfer by a person to whom

U08350.SUB, DocName: EX-1.1, Doc: 2, Page: 30 Description: Exhibit 1.1 CRC: 6738 EDGAR 2 020-7551-5000 Operator: BOL00010T Date: 1-MAR-2010 11:44:50.90 BOT U08350 701.01.30.00 0/3

the company is not required by law to issue a certificate and to whom a certificate has not been issued) by the certificate for the share to which it relates and such other evidence as the board may reasonably require to show the right of the person signing the instrument of transfer to make the transfer and, if the instrument of transfer is signed by some other person on his behalf, the authority of that person so to do;

(ii) the instrument of transfer is in respect of only one class of share; and

[E/O]

- (iii) in the case of a transfer to joint holders, the number of joint holders to whom the share is to be transferred does not exceed four.
- (C) For all purposes of these articles relating to the registration of transfers of shares, the renunciation of the allotment of any shares by the allottee in favour of some other person shall be deemed to be a transfer and the board shall have the same powers of refusing to give effect to such a renunciation as if it were a transfer.

#### 40. No Fee for Registration

No fee shall be charged by the company for registering any transfer, document or instruction relating to or affecting the title to any share or for making any other entry in the register.

#### 41. Untraced Shareholders

- (A) The company may sell any certificated shares in the company on behalf of the holder of, or person entitled by transmission to, the shares at the best price reasonably obtainable at the time of sale if:
  - (i) the shares have been in issue either in certificated or uncertificated form throughout the qualifying period and at least three cash dividends have become payable on the shares during the qualifying period;
  - (ii) no cash dividend payable on the shares has either been claimed by presentation to the paying bank of the relevant cheque or warrant or been satisfied by the transfer of funds to a bank account designated by the holder of, or person entitled by transmission to, the shares or by the transfer of funds by means of a relevant system at any time during the relevant period;
  - (iii) so far as any director of the company at the end of the relevant period is then aware, the company has not at any time during the relevant period received any communication from the holder of, or person entitled by transmission to, the shares; and
  - (iv) the company has caused two advertisements to be published, one in a newspaper with a national circulation and the other in a newspaper circulating in the area in which the last known postal address of the holder of, or person entitled by transmission to, the shares or the postal address at which service of notices may be effected under these articles is located, giving notice of its intention to sell the shares and a period of three months

U08350.SUB, DocName: EX-1.1, Doc: 2, Page: 31 EDGAR 2

CRC: 26332

020-7551-5000 Operator: BOL00010T Date: 1-MAR-2010 11:44:50.90 **BOT U08350** 701.01.31.00 0/3

has elapsed from the date of publication of the advertisements or of the last of the two advertisements to be published if they are published on different dates.

- (B) The company shall also be entitled to sell at the best price reasonably obtainable at the time of sale any additional certificated shares in the company issued either in certificated or uncertificated form during the qualifying period in right of any share to which <u>paragraph</u> (A) of this article applies (or in right of any share so issued), if the criteria in <u>paragraph (A)(ii)</u> to (iv) are satisfied in relation to the additional shares.
- (C) To give effect to any sale of shares pursuant to this article the board may authorise some person to transfer the shares in question and an instrument of transfer signed by that person shall be as effective as if it had been signed by the holder of, or person entitled by transmission to, the shares. The purchaser shall not be bound to see to the application of the purchase moneys nor shall his title to the shares be affected by any irregularity or invalidity in the proceedings relating to the sale. The net proceeds of sale shall belong to the company and, upon their receipt, the company shall become indebted to the former holder of, or person entitled by transmission to, the shares for an amount equal to the net proceeds. No trust shall be created in respect of the debt and no interest shall be payable in respect of it and the company shall not be required to account for any moneys earned from the net proceeds which may be employed in the business of the company or as it thinks fit.
- (D) For the purpose of this article:

BOWNE INTEGRATED TYPESETTING SYSTEM Site: BOWNE OF LONDON Name: GLAXOSMITHKLINE

[E/O]

"the qualifying period" means the period of 10 years immediately preceding the date of publication of the advertisements referred to in paragraph (A)(iv) above or of the first of the two advertisements to be published if they are published on different dates; and

"the relevant period" means the period beginning at the commencement of the qualifying period and ending on the date when all the requirements of paragraphs (A)(i) to (iv) above have been satisfied.

### **Transmission of Shares**

### 42. Transmission on Death

If a member dies, the survivor or survivors, where he was a joint holder, and his personal representatives, where he was a sole holder or the only survivor of joint holders, shall be the only persons recognised by the company as having any title to his shares; but nothing contained in these articles shall release the estate of a deceased holder from any liability in respect of any share held by him solely or jointly with other persons.

### 43. Entry of Transmission in Register

Where the entitlement of a person to a certificated share in consequence of the death or bankruptcy of a member or of any other event giving rise to its transmission by operation

BOWNE INTEGRATED TYPESETTING SYSTEM Site: BOWNE OF LONDON Name: GLAXOSMITHKLINE [E/O] CRC: 2345 EDGAR 2 CRC: 2345 EDGAR 2

of law is proved to the satisfaction of the board, the board shall within two months after proof cause the entitlement of that person to be noted in the register.

### 44. Election of Person Entitled by Transmission

Any person entitled by transmission to a share may, subject as provided elsewhere in these articles, elect either to become the holder of the share or to have some person nominated by him registered as the holder. If he elects to be registered himself he shall give notice to the company to that effect. If he elects to have another person registered and the share is a certificated share, he shall sign an instrument of transfer of the share to that person. If he elects to have himself or another person registered and the share is an uncertificated share, he shall take any action the board may require (including, without limitation, the signing of any document and the giving of any instruction by means of a relevant system) to enable himself or that person to be registered as the holder of the share. The board may at any time require the person to elect either to be registered himself or to transfer the share and if the requirements are not complied with within 60 days of being issued the board may withhold payment of all dividends and other moneys payable in respect of the share until the requirements have been complied with. All the provisions of these articles relating to the transfer of, and registration of transfers of, shares shall apply to the notice or transfer as if the death or bankruptcy of the member or other event giving rise to the transmission had not occurred and the notice or transfer was given or signed by the member.

#### 45. Rights of Person Entitled by Transmission

Where a person becomes entitled by transmission to a share, the rights of the holder in relation to that share shall cease, but the person entitled by transmission to the share may give a good discharge for any dividends or other moneys payable in respect of it and shall have the same rights in relation to the share as he would have had if he were the holder of it save that, until he becomes the holder, he shall not be entitled in respect of the share (except with the authority of the board) to receive notice of, or to attend or vote at, any general meeting of the company or at any separate general meeting of the holders of any class of shares in the company or to exercise any other right conferred by membership in relation to general meetings.

#### **Alteration of Share Capital**

### 46. Increase, Consolidation, Sub-Division and Cancellation

The company may from time to time by ordinary resolution:

- (i) increase its share capital by such sum to be divided into shares of such amount as the resolution shall prescribe;
- (ii) consolidate, or consolidate and then sub-divide, all or any of its share capital into shares of larger amount than its existing shares;
- (iii) subject to the Companies Acts, sub-divide its shares or any of them into shares of smaller amount and the resolution may determine that, as between the shares

[E/O]

resulting from the sub-division, any of them may have any preference or advantage or be subject to any restriction as compared with the others; and

(iv) cancel any shares which, at the date of the passing of the resolution, have not been taken or agreed to be taken by any person and diminish the amount of its share capital by the amount of the shares so cancelled.

### 47. Fractions

Whenever as a result of a consolidation, consolidation and sub-division or sub-division of shares any holders would become entitled to fractions of a share, the board may deal with the fractions as it thinks fit including by ignoring fractions altogether or by aggregating and selling them or by dealing with them in some other way. For the purposes of effecting any such sale, the board may arrange for the shares representing the fractions to be entered in the register as certificated shares. The board may sell shares representing fractions to any person, including the company and may authorise some person to transfer or deliver the shares to, or in accordance with the directions of, the purchaser. The person to whom any shares are transferred or delivered shall not be bound to see to the application of the purchase money nor shall his title to the shares be affected by any irregularity in, or invalidity of, the proceedings relating to the sale.

### 48. Reduction of Capital

Subject to the provisions of the Companies Acts, the company may by special resolution reduce its share capital, any capital redemption reserve, any share premium account or any other undistributable reserve in any way.

### **Notice of General Meetings**

### 49. Omission or Non-Receipt of Notice

- (A) The accidental omission to give any notice of a meeting or the accidental omission to send or supply any document or other information relating to any meeting to, or the non-receipt (even if the company becomes aware of such non-receipt) of any such notice, document or other information by, any person entitled to receive the notice, document or other information shall not invalidate the proceedings at that meeting.
- (B) A member present in person or by proxy at a meeting shall be deemed to have received proper notice of that meeting and, where applicable, of the purpose of that meeting.

### 50. Postponement of General Meetings

If the board, in its absolute discretion, considers that it is impractical or undesirable for any reason to hold a general meeting on the date or at the time or place specified in the notice calling the general meeting, it may postpone or move the general meeting to another date, time and/or place. The board shall take reasonable steps to ensure that notice of the date, time and place of the rearranged meeting is given to any member trying to attend the meeting at the original time and place. Notice of the date, time and place of the rearranged meeting shall, if practicable, also be placed in: (i) at least two national newspapers in the United Kingdom, and (ii) The Wall Street Journal and/or such other newspaper published in the United States as the directors consider to be appropriate. Notice of the business to be transacted at such rearranged meeting shall not be required. If a meeting is rearranged in this way, the appointment of a proxy will be valid if it is received as required by these articles not less than 48 hours before the time appointed for holding the rearranged meeting. The board may also postpone or move the rearranged meeting under this article.

#### 51. Resolutions of members at Annual General Meetings

- (A) If, on or before, 31st January in any year any members shall, in accordance with the Companies Acts, require the company, in relation to the Annual General Meeting to be held in that year, to give notice of a resolution which may properly be moved or require the company to circulate a statement in acceptable form, the company shall circulate that resolution or statement with the notice of the Annual General Meeting without cost to the requisitionists.
- (B) If any such requisition is made in accordance with the Companies Acts after 31st January in any year and prior to the Annual General Meeting to be held in that year, the company shall require that the requisitionists deposit or tender a sum sufficient to meet the Company's reasonable expenses in complying with such requisition in accordance with the Companies Acts.

#### **Proceedings at General Meetings**

## 52. Quorum

- (A) No business shall be transacted at any general meeting unless a quorum is present when the meeting proceeds to business, but the absence of a quorum shall not preclude the choice or appointment of a chairman of the meeting which shall not be treated as part of the business of the meeting. Save as otherwise provided by these articles, two members present in person or by proxy and entitled to vote shall be a quorum for all purposes. A shareholder which is a company is to be considered present if it is represented by a duly authorised representative.
- (B) If the directors so determine, any or all members (or their proxies) may participate in a general meeting by means of a conference telephone, video teleconference equipment or any communication equipment which allows all persons participating in the meeting to speak to and hear each other. A person so participating shall be deemed to be present in person at the meeting and shall be entitled to vote or be counted in a quorum accordingly. A meeting which takes place by conference telephone, video teleconference or other such communication equipment will be treated as taking place at the place where the chairman is.

## 53. Procedure if Quorum Not Present

If within five minutes (or such longer time not exceeding one hour as the chairman of the meeting may decide to wait) after the time appointed for the commencement of the meeting a quorum is not present, or if during the meeting a quorum ceases to be present,

[E/O]

CRC: 58875

EDGAR 2

U08350.SUB, DocName: EX-1.1, Doc: 2, Page: 35 Description: Exhibit 1.1

the meeting, if convened by or upon the requisition of members, shall be dissolved. In any other case it shall stand adjourned to such other day (being not less than three nor more than 28 days later) and at such other time or place as may have been specified for the purpose in the notice convening the meeting. Where no such arrangements have been so specified, the meeting shall stand adjourned to such other day (being not less than ten nor more than 28 days later) and at such other time or place as the chairman of the meeting may decide and, in this case, the company shall give not less than seven clear days' notice in writing of the adjourned meeting. At any adjourned meeting one member present in person or by proxy and entitled to vote (whatever the number of shares held by him) shall be a quorum and any notice of an adjourned meeting shall state that one member present in person or by proxy and entitled to vote (whatever the number of shares held by him) shall be a quorum.

020-7551-5000 Operator: BOL00010T Date: 1-MAR-2010 11:44:50.90 **BOT U08350** 701.01.35.00 0/3

## 54. Security Arrangements

- (A) The directors or the secretary may take any action and may put in place any arrangements both before and during any meeting that they/he consider appropriate for:
  - (i) the safety of people attending a meeting;
  - (ii) proper and orderly conduct of a meeting; or
  - (iii) the meeting to reflect the wishes of the majority.
- (B) This includes the power to refuse entry to, or eject from meetings, any person who fails to comply with any arrangements made or any person who in the opinion of the directors or the secretary is acting in a manner that threatens the safety of people attending the meeting and/or the proper and orderly conduct at a meeting.
- (C) The board may direct that persons wishing to attend any general meeting should submit to such searches or other security arrangements or restrictions (including, without limitation, a requirement that such persons refrain from taking electronic equipment into a general meeting) as the board shall consider appropriate in the circumstances and the board shall be entitled in its absolute discretion to, or to authorise some one or more persons who shall include a director or the secretary or the chairman of the meeting to, refuse entry to, or to eject from, such general meeting any person who fails to submit to such searches or otherwise to comply with such security arrangements or restrictions.

#### 55. Confidential Information

No shareholder at any general meeting is entitled to require disclosure of or any information about any detail of the company's trading, or any matter that is or may be in the nature of a trade secret, commercial secret or secret process, or that may relate to the conduct of the business of the company, if the directors decide it would be inexpedient in the interests of the company to make that information public.

U08350.SUB, DocName: EX-1.1, Doc: 2, Page: 36 Description: Exhibit 1.1



# 56. Chairman of General Meeting

The chairman (if any) of the board or, in his absence, the deputy chairman (if any) shall preside as chairman at every general meeting. If more than one deputy chairman is present they shall agree amongst themselves who is to take the chair or, if they cannot agree, the deputy chairman who has been in office as a director longest shall take the chair. If there is no chairman or deputy chairman, or if at any meeting neither the chairman nor any deputy chairman is present within five minutes after the time appointed for the commencement of the meeting, or if neither the chairman nor any deputy chairman is willing to act as chairman, the directors present shall choose one of their number to act, or if one director only is present he shall preside as chairman of the meeting if willing to act. If no director is present, or if each of the directors present declines to take the chair, the persons present and entitled to vote shall appoint one of their number to be chairman of the meeting. Nothing in these articles shall restrict or exclude any of the powers or rights of a chairman of a meeting which are given by law.

# 57. Orderly Conduct

- (A) The chairman of the meeting shall take such action or give directions for such action to be taken as he thinks fit to promote the orderly conduct of the business of the meeting. The chairman's decision on points of order, matters of procedure or arising incidentally from the business of the meeting shall be final as shall be his determination as to whether any point or matter is of such a nature.
- (B) The directors may arrange for any people who they consider cannot be seated in the main meeting room, where the chairman will be, to attend and take part in a general meeting in an overflow room or rooms. Any overflow room will have a live video link from the main room, and a two-way sound link. The notice of the meeting does not have to give details of any arrangements under this Article. The directors may decide how to divide people between the main room and any overflow room. If any overflow room is used, the meeting will be treated as being held, and taking place, in the main room.

## 58. Entitlement to Attend and Speak

Each director shall be entitled to attend and speak at any general meeting of the company. The chairman of the meeting may invite any person to attend and speak at any general meeting of the company where he considers that this will assist in the deliberations of the meeting.

## 59. Adjournments

The chairman of the meeting may at any time without the consent of the meeting adjourn any meeting (whether or not it has commenced or a quorum is present) either sine die or to another time or place where it appears to him that (a) the members entitled to vote and wishing to attend cannot be conveniently accommodated in the place appointed for the meeting (b) the conduct of persons present prevents or is likely to prevent the orderly continuation of business or (c) an adjournment is otherwise necessary so that the business of the meeting may be properly conducted. In addition, the chairman of the meeting may at any time with the consent of any meeting at which a quorum is present

[E/O]

CRC: 26836

EDGAR 2

U08350.SUB, DocName: EX-1.1, Doc: 2, Page: 37 Description: Exhibit 1.1

(and shall if so directed by the meeting) adjourn the meeting either sine die or to another time or place. When a meeting is adjourned sine die the time and place for the adjourned meeting shall be fixed by the board. No business shall be transacted at any adjourned meeting except business which might properly have been transacted at the meeting had the adjournment not taken place. Any meeting may be adjourned more than once.

020-7551-5000 Operator: BOL00010T Date: 1-MAR-2010 11:44:50.90 **BOT U08350** 701.01.37.00 0/2

#### 60. Notice of Adjournment

If the continuation of an adjourned meeting is to take place three months or more after it was adjourned, notice of the adjourned meeting shall be given as in the case of an original meeting. Except where these articles otherwise require, it shall not be necessary to give any notice of an adjourned meeting or of the business to be transacted at an adjourned meeting.

#### Amendments

## 61. Amendments to Resolutions

In the case of a resolution duly proposed as a special resolution no amendment thereto (other than an amendment to correct a patent error) may be considered or voted upon and in the case of a resolution duly proposed as an ordinary resolution no amendment thereto (other than an amendment to correct a patent error) may be considered or voted upon unless either at least two working days prior to the date appointed for holding the meeting or adjourned meeting at which such ordinary resolution is to be proposed notice in writing of the terms of the amendment and intention to move the same has been received by the company or the chairman of the meeting in his absolute discretion decides that it may be considered or voted upon. With the consent of the chairman of the meeting, an amendment may be withdrawn by its proposer before it is put to the vote.

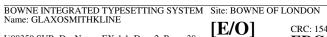
## 62. Amendments Ruled Out of Order

If an amendment shall be proposed to any resolution under consideration but shall be ruled out of order by the chairman of the meeting the proceedings on the substantive resolution shall not be invalidated by any error in such ruling.

#### Voting

#### 63. Votes of Members

Subject to any special terms as to voting upon which any shares may be issued or may at the relevant time be held and to any other provisions of these articles, every member who is present in person or by proxy shall, subject to any special terms as to voting upon which any shares may be issued or may at the relevant time be held and to any other provisions of these articles, have one vote for every share of which he is the holder. A member may appoint more than one proxy to attend on the same occasion and if he does he shall specify the number of shares in respect of which each proxy is entitled to exercise the related votes and shall ensure that no proxy is appointed to exercise the votes which any other proxy has been appointed by that member to exercise. Votes may be given either personally or by proxy. A member entitled to more than one vote need not, if he votes, use all his votes or cast all the votes he uses in the same way.



U08350.SUB, DocName: EX-1.1, Doc: 2, Page: 38 Description: Exhibit 1.1



## 64. Method of Voting

At any general meeting a resolution put to the vote of the meeting shall be decided on a poll, which shall be taken in such manner as the chairman of the meeting shall direct, including by means of electronic vote casters. The result of the vote shall be deemed to be the resolution of the meeting at which the vote was demanded. A vote to elect the chairman of the meeting or to adjourn the meeting must be taken immediately at the meeting. Any other vote may be taken at any other time (within 30 days of the meeting) and place determined by the chairman. The chairman can appoint scrutineers (who need not be shareholders) and set a day, time and place for the result of the poll to be declared.

# 65. Votes of Joint Holders

In the case of joint holders of a share the vote of the senior who tenders a vote, whether in person or by proxy, shall be accepted to the exclusion of the votes of the other joint holders and, for this purpose, seniority shall be determined by the order in which the names stand in the register in respect of the joint holding.

# 66. Voting on Behalf of Incapable Member

A member in respect of whom an order has been made by any competent court or official on the ground that he is or may be suffering from a mental disorder or is otherwise incapable of managing his affairs may vote at any general meeting of the company and may exercise any other right conferred by membership in relation to general meetings by or through any person authorised in such circumstances to do so on his behalf (and that person may vote by proxy), provided that evidence to the satisfaction of the board of the authority of the person claiming to exercise the right to vote or such other right has been received by the company not later than the last time at which appointments of proxy should have been received in order to be valid for use at that meeting or on the holding of that poll.

## 67. No Right to Vote where Sums Overdue on Shares

No member shall, unless the board otherwise decides, be entitled in respect of any share held by him to attend or vote (either personally or by proxy) at any general meeting of the company or to exercise any other right conferred by membership in relation to general meetings unless all calls or other sums presently payable by him in respect of that share have been paid.

# 68. Objections or Errors in Voting

If:

- (i) any objection shall be raised to the qualification of any voter, or
- (ii) any votes have been counted which ought not to have been counted or which might have been rejected, or
- (iii) any votes are not counted which ought to have been counted,

[E/O]

CRC: 1119

EDGAR 2

U08350.SUB, DocName: EX-1.1, Doc: 2, Page: 39 Description: Exhibit 1.1

the objection or error shall not vitiate the decision of the meeting or adjourned meeting on any resolution unless it is raised or pointed out at the meeting or, as the case may be, the adjourned meeting at which the vote objected to is given or tendered or at which the error occurs. Any objection or error shall be referred to the chairman of the meeting and shall only vitiate the decision of the meeting on any resolution if the chairman decides that the same may have affected the decision of the meeting. The decision of the chairman on such matters shall be conclusive.

020-7551-5000 Operator: BOL00010T Date: 1-MAR-2010 11:44:50.90 BOT U08350 701.01.39.00 0/2

#### **Approved Depositaries**

#### 69. Meaning of Approved Depositary

- (A) In these articles, unless the context otherwise requires, "Approved Depositary" means a person approved by the board and appointed:
  - (i) to hold the company's shares or any rights or interests in any of the company's shares; and
  - (ii) to issue securities, documents of title or other documents which evidence that the holder of them owns or is entitled to receive the shares, rights or interests held by the Approved Depository,

and shall include a nominee acting for a person appointed to do these things.

- (B) The trustees of any scheme or arrangements for or principally for the benefit of employees of the company and its associated companies will be deemed to be an Approved Depositary for the purposes of these articles unless the board resolves otherwise.
- (C) References in these articles to an Approved Depositary or to shares held by it refer only to an Approved Depositary and to its shares held in its capacity as an Approved Depositary.

## 70. Appointment of Approved Depositaries

Subject to these articles and to applicable law, an Approved Depositary may appoint as its proxy or proxies in relation to any ordinary shares which it holds, anyone it thinks fit and may determine the manner and terms of any such appointment. Each appointment must state the number and class of shares to which it relates and the total number of shares of each class in respect of which appointments exist at any one time, which must not exceed the total number of shares of each such class registered in the name of the Approved Depositary or its nominee (the "Depositary Shares") at that time.

#### 71. Register of Approved Depositaries

The Approved Depositary must keep a register (the "**Proxy Register**") of each person it has appointed as a proxy under <u>Article 73</u> (an "<u>Appointed Proxy</u>") and the number of Depositary Shares (his "<u>Appointed Number</u>") to which the appointment relates. The directors will determine the requisite information to be recorded in the Proxy Register relating to each Appointed Proxy.

U08350.SUB, DocName: EX-1.1, Doc: 2, Page: 40 Description: Exhibit 1.1

EDGAR 2

020-7551-5000 Operator: BOL00010T Date: 1-MAR-2010 11:44:50.90 **BOT U08350 701.01.40.00 0/3** 

Any person authorised by the company may inspect the Proxy Register during usual business hours and the Approved Depositary will give such person any information which he requests as to the contents of the Proxy Register.

## 72. Approved Depositaries' Attendance at General Meetings

- (A) An Appointed Proxy may only attend a general meeting if he provides the company with written evidence of his appointment as such. This must be in a form agreed between the directors and the Approved Depositary.
- (B) Subject to applicable law and to these articles, and so long as the Approved Depositary or a nominee of the Approved Depositary holds at least his Appointed Number of shares, an Appointed Proxy is entitled to attend a general meeting which holders of that class of shares are entitled to attend, and he is entitled to the same rights, and subject to the same obligations, in relation to his Appointed Number of Depositary Shares as if he had been validly appointed in accordance with Articles 75 to 79 by the registered holder of these shares as its proxy in relation to those shares.

## 73. Proxies of Appointed Depositaries

An Appointed Proxy may appoint another person as his proxy for his Appointed Number of Depositary Shares, provided the appointment is made and deposited in accordance with Articles 75 to 79. These articles apply to that appointment and to the person so appointed as though those Depositary Shares were registered in the name of the Appointed Proxy and the appointment was made by him in that capacity. The directors may require such evidence as they think appropriate to decide that such appointment is effective.

# 74. Identifying Appointed Proxies

- (A) For the purposes of determining who is entitled as an Appointed Proxy to exercise the rights conferred by Articles 72 and 73 and the number of Depositary Shares in respect of which a person is to be treated as having been appointed as an Appointed Proxy for these purposes, the Approved Depositary may decide that the Appointed Proxies who are so entitled are the persons entered in the Proxy Register at a time and on a date (a "Record Time") agreed between the Approved Depositary and the company.
- (B) When a Record Date is decided for a particular purpose:
  - an Appointed Proxy is to be treated as having been appointed for that purpose for the number and class of shares appearing against (i) his name in the Proxy Register as at the Record Time; and
  - (ii) changes to entries in the Proxy Register after the Record Time will be ignored for this purpose.
- (C) Except for recognising the rights given in relation to General Meetings by appointments made by Appointed Proxies pursuant to Article 73, the company is entitled to treat any person entered in the Proxy Register as an Appointed Proxy as

[E/O]

U08350.SUB, DocName: EX-1.1, Doc: 2, Page: 41 Description: Exhibit 1.1 CRC: 11460 EDGAR 2 
 020-7551-5000
 Operator:
 BOL00010T
 Date:
 1-MAR-2010
 11:44:50.90

 BOT
 U08350
 701.01.41.00
 0/3

the only person (other than the Approved Depositary) who has any interest in the Depositary Shares in respect of which the Appointed Proxy has been appointed.

(D) At a general meeting the chairman has the final decision as to whether any person has the right to vote or exercise any other right relating to any Depositary Shares. In any other situation, the directors have the final decision as to whether any person has the right to exercise any right relating to any Depositary Shares.

#### Proxies

# 75. Appointment of Proxies

The appointment of a proxy shall be in writing signed by the appointor or his duly authorised attorney or, if the appointor is a corporation, shall either be executed under its seal or signed by an officer, attorney or other person authorised to sign it. A member may appoint more than one proxy to attend on the same occasion and if he does he shall specify the number of shares in respect of which each proxy is entitled to exercise the related votes and shall ensure that no proxy is appointed to exercise the votes which any other proxy has been appointed by that member to exercise.

# 76. Receipt of Proxies

(A) The appointment of a proxy must:

- (i) in the case of an appointment made in hard copy form, be received at the office (or such other place in the United Kingdom or in the United States as may be specified by the company for the receipt of appointments of proxy in hard copy form) not less than 48 hours (or such shorter time as the board may determine) before the time appointed for holding the meeting or adjourned meeting at which the person named in the appointment proposes to vote together with (if required by the board) any authority under which it is made or a copy of the authority, certified notarially or in accordance with the Powers of Attorney Act 1971 or in some other manner approved by the board;
- (ii) in the case of an appointment made by electronic means, be received at the address specified by the company for the receipt of appointments of proxy by electronic means not less than 48 hours (or such shorter time as the board may determine) before the time appointed for holding the meeting or adjourned meeting at which the person named in the appointment proposes to vote. Any authority pursuant to which such an appointment is made or a copy of the authority, certified notarially or in accordance with the Powers of Attorney Act 1971 or in some other manner approved by the board, must, if required by the board, be received at such address or at the office (or such other place in the United Kingdom as may be specified by the company for the receipt of such documents) not less than 48 hours (or such shorter time as the board may determine) before the time appointed for holding the meeting or adjourned in the appointment proposes to vote;

[E/O]

U08350.SUB, DocName: EX-1.1, Doc: 2, Page: 42 Description: Exhibit 1.1



 020-7551-5000
 Operator:
 BOL00010T
 Date:
 1-MAR-2010 11:44:50.90

 BOT U08350
 701.01.42.00
 0/3

- (iii) in the case of an appointment delivered by an Approved Depositary (except in respect of a proxy appointed in accordance with <u>Article 70</u>) be delivered to the appropriate place referred to in (i) or (ii) above, as appropriate, depending on whether the appointment is made in hard copy or electronic form;
- (iv) in the case of a vote taken more than 48 hours subsequently to the date of the meeting or adjourned meeting, be received as aforesaid not less than 24 hours (or such shorter time as the board may determine) before the time appointed for the taking of the vote; and
- (v) in the case of a vote taken not more than 48 hours subsequently to the date of the meeting or adjourned meeting, be received as aforesaid by the time at which the vote was demanded (or at such later time as the board may determine),

and an appointment of a proxy which is not, or in respect of which the authority or copy thereof is not, received in a manner so permitted shall be invalid. When two or more valid but differing appointments of a proxy are received in respect of the same share for use at the same meeting or poll, the one which is last received (regardless of its date or of the date of its signature) shall be treated as replacing and revoking the others as regards that share; if the company is unable to determine which was last received, none of them shall be treated as valid in respect of that share. The appointment of a proxy shall not preclude a member from attending and voting in person at the meeting or poll concerned. The proceedings at a general meeting shall not be invalidated where an appointment of a proxy in respect of that meeting is sent in electronic form as provided in these articles, but because of a technical problem it cannot be read by the recipient.

(B) The board may at its discretion determine that in calculating the periods mentioned in this article no account shall be taken of any part of a day that is not a working day.

## 77. Maximum Validity of Proxy

No appointment of a proxy shall be valid after 12 months have elapsed from the date of its receipt save that, unless the contrary is stated in it, an appointment of a proxy shall be valid for use at an adjourned meeting or vote after a meeting or an adjourned meeting even after 12 months, if it was valid for the original meeting.

## 78. Form of Proxy

The appointment of a proxy shall be in any usual form or in such other form as the board may approve. The appointment of a proxy shall be deemed to confer authority to vote on any amendment of a resolution put to, or any other business which may properly come before, the meeting for which it is given as the proxy thinks fit. The appointment of a proxy shall, unless the contrary is stated in it, be valid as well for any adjournment of the meeting as for the meeting to which it relates.

U08350.SUB, DocName: EX-1.1, Doc: 2, Page: 43 Description: Exhibit 1.1

# 79. Cancellation of Proxy's Authority

A vote given by a proxy or by the duly authorised representative of a corporation shall be valid notwithstanding the previous determination of the authority of the person voting, unless notice in writing of the determination was received by the company at the office (or such other place or address as was specified by the company for the receipt of appointments of proxy) not later than the last time at which an appointment of a proxy should have been received in order to be valid for use at the meeting at which the vote was given.

## **Class Meetings**

## 80. Separate General Meetings

The provisions of these articles relating to general meetings shall apply, with any necessary modifications to any separate general meeting of the holders of shares of a class convened otherwise than in connection with the variation or abrogation of the rights attached to the shares of that class. For this purpose, a general meeting at which no holder of a share other than an ordinary share may, in his capacity as a member, attend or vote shall also constitute a separate general meeting of the holders of the ordinary shares.

## Appointment, Retirement and Removal of Directors

#### 81. Number of Directors

Unless otherwise determined by ordinary resolution of the company, the directors (disregarding alternate directors) shall be not less than two nor more than 24 in number.

# 82. Directors' Shareholding Qualification

No shareholding qualification for directors shall be required.

#### 83. Power of Company to Appoint Directors

Subject to the provisions of these articles, the company may by ordinary resolution elect any person who is willing to act to be a director, either to fill a vacancy or as an addition to the existing board, but so that the total number of directors shall not at any time exceed any maximum number fixed by or in accordance with these articles.

#### 84. Power of Board to Appoint Directors

Subject to the provisions of these articles, the board may appoint any person who is willing to act to be a director, either to fill a vacancy or as an addition to the existing board, but so that the total number of directors shall not at any time exceed any maximum number fixed by or in accordance with these articles. Any director so appointed shall retire at the next annual general meeting and shall then be eligible for re-appointment.

## 85. Retirement of Directors by Rotation

At every annual general meeting any director:

U08350.SUB, DocName: EX-1.1, Doc: 2, Page: 44 Description: Exhibit 1.1 020-7551-5000 Operator: BOL00010T Date: 1-MAR-2010 11:44:50.90 BOT U08350 701.01.44.00 0/3

(i) who has been appointed by the board since the last annual general meeting, or

[E/O]

- (ii) who held office at the time of the two preceding annual general meetings and who did not retire at either of them, or
- (iii) who has held office with the company, other than employment or executive office, for a continuous period of nine years or more at the date of the meeting,

shall retire from office and may offer himself for re-appointment by the members.

#### 86. Filling Vacancies

Subject to the provisions of these articles, at the meeting at which a director retires the company can pass an ordinary resolution to reappoint the director or to elect some other eligible person in his place.

#### 87. Power of Removal by Special Resolution

In addition to any power of removal conferred by the Companies Acts, the company may by special resolution remove any director before the expiration of his period of office and may (subject to these articles) by ordinary resolution appoint another person who is willing to act to be a director in his place.

#### 88. Persons Eligible as Directors

No person other than a director retiring at the meeting shall be appointed or re-appointed a director at any general meeting unless:

- (i) he is recommended by the board; or
- (ii) not less than seven nor more than 42 days before the day appointed for the meeting, notice in writing by a member qualified to vote at the meeting (not being the person to be proposed) has been given to the secretary of the intention to propose that person for appointment or re-appointment together with confirmation in writing by that person of his willingness to be appointed or re-appointed.

#### 89. Position of Retiring Directors

A director who retires at an annual general meeting may, if willing to continue to act, be re-appointed. If he is re-appointed he is treated as continuing in office throughout. If he is not re-appointed, he shall retain office until the end of the meeting or (if earlier) when a resolution is passed to appoint someone in his place or when a resolution to re-appoint the director is put to the meeting and lost.

#### 90. Vacation of Office by Directors

Without prejudice to the provisions for retirement contained in these articles, the office of a director shall be vacated if:

U08350.SUB, DocName: EX-1.1, Doc: 2, Page: 45 Description: Exhibit 1.1 020-7551-5000 Operator: BOL00010T Date: 1-MAR-2010 11:44:50.90 BOT U08350 701.01.45.00 0/2

- (i) he resigns his office by notice in writing sent to or received at the office or at an address specified by the company for the purposes of communication by electronic means or tendered at a meeting of the board; or
- (ii) by notice in writing sent to or received at the office or at an address specified by the company for the purposes of communication by electronic means or tendered at a meeting of the board, he offers to resign and the board resolves to accept such offer; or
- (iii) by notice in writing sent to or received at the office or at an address specified by the company for the purposes of communication by electronic means or tendered at a meeting of the board, his resignation is requested by all of the other directors and all of the other directors are not less than three in number; or
- (iv) he is or has been suffering from mental ill health or becomes a patient for the purpose of any statute relating to mental health and the board resolves that his office is vacated; or
- (v) he is absent without the permission of the board from meetings of the board (whether or not an alternate director appointed by him attends) for six consecutive months and the board resolves that his office is vacated; or
- (vi) he becomes bankrupt or compounds with his creditors generally; or
- (vii) he is prohibited by law from being a director; or

(viii) he ceases to be a director by virtue of the Companies Acts or is removed from office pursuant to these articles.

If the office of a director is vacated for any reason, he shall cease to be a member of any committee or sub-committee of the board.

## 91. Alternate Directors

(A) Each director may appoint any person to be his alternate and may at his discretion remove an alternate director so appointed. If the alternate director is not already a director, the appointment, unless previously approved by the board, shall have effect only upon and subject to its being so approved. Any appointment or removal of an alternate director shall be effected by notice in writing signed by the appointor and sent to or received at the office or at an address specified by the company for the purpose of communication by electronic means or tendered at a meeting of the board, or in any other manner approved by the board. An alternate director shall be entitled to receive notice of all meetings of the board or of committees of the board of which his appointor is a member. He shall also be entitled to attend and vote as a director at any such meeting at which the director appointing him is not personally present and at such meeting to exercise and discharge all the functions, powers, rights and duties of his appointor as a director and for the purposes of the proceedings at such meeting the provisions of these articles shall apply as if he were a director.

(B) Every person acting as an alternate director shall (except as regards power to appoint an alternate and remuneration) be subject in all respects to the provisions of these articles relating to directors and shall during his appointment be an officer of the company. An alternate director shall alone be responsible to the company for his acts and defaults and shall not be deemed to be the agent of or for the director appointing him. An alternate director may be paid expenses and shall be entitled to be indemnified by the company to the same extent as if he were a director. An alternate director shall not be entitled to receive from the company any fee in his capacity as an alternate director but the company shall, if so requested in writing by the appointor, pay to the alternate director any part of the fees or remuneration otherwise due to the appointor.

020-7551-5000 Operator: BOL00010T Date: 1-MAR-2010 11:44:50.90 BOT U08350 701.01.46.00 0/2

- (C) A director or any other person may act as an alternate director to represent more than one director. Every person acting as an alternate director shall have one vote for each director for whom he acts as alternate, in addition to his own vote if he is also a director but he shall count as only one for the purposes of determining whether a quorum is present. Signature by an alternate director of any resolution in writing of the board or a committee of the board shall, unless the notice of his appointment provides to the contrary, be as effective as signature by his appointor.
- (D) An alternate director shall cease to be an alternate director:

BOWNE INTEGRATED TYPESETTING SYSTEM Site: BOWNE OF LONDON Name: GLAXOSMITHKLINE

U08350.SUB, DocName: EX-1.1, Doc: 2, Page: 46

Description: Exhibit 1.1

[E/O]

CRC: 54860

EDGAR 2

- (i) if his appointor ceases for any reason to be a director except that, if at any meeting any director retires but is re-appointed at the same meeting, any appointment made by him pursuant to this article which was in force immediately before his retirement shall remain in force as though he had not retired; or
- (ii) on the happening of any event which if he were a director would cause him to vacate his office as director; or
- if he resigns his office by notice in writing to the company.

#### 92. Executive Directors

The board or any committee authorised by the board may from time to time appoint one or more directors to hold any employment or executive office with the company for such period and upon such other terms as the board or any committee authorised by the board may in its discretion decide and may revoke or terminate any appointment so made. Any revocation or termination of the appointment shall be without prejudice to any claim for damages that the director may have against the company or the company may have against the director for any breach of any contract of service between him and the company which may be involved in the revocation or termination. A director so appointed shall receive such remuneration (whether by way of salary, commission, participation in profits or otherwise) as the board or any committee authorised by the board may decide, and either in addition to or in lieu of his remuneration as a director.

[E/O]

U08350.SUB, DocName: EX-1.1, Doc: 2, Page: 47 Description: Exhibit 1.1



## Fees, Remuneration, Expenses and Pensions

# 93. Directors' Fees

- (A) The directors can decide on the amount, timing and manner of payment of fees to be paid by the company to the directors for acting as directors. These fees can be satisfied in cash or in any other form.
- (B) If the directors decide to satisfy any of these fees in shares or in any other non-cash form, the value of the shares or other assets to be counted towards this limit will be their value at the time the entitlement to them is first allocated, or provisionally allocated, to the director. This value will be taken into account for the purpose of the limit in the year in which the entitlement is first allocated, or provisionally allocated, and not in any later year when the fees, shares or other assets are actually paid or delivered to the director. This paragraph applies even if:
  - (i) the director's entitlement to the fees, or to receive the assets, is subject to conditions which will, or may, be fulfilled at a later time;
  - (ii) the fees, shares or other assets are to be, or may be, paid or delivered to the director at a later time or the director elects, agrees or is required to receive the cash equivalent of the shares or other assets as determined by reference to their value at such later time;
  - (iii) the company has not paid for the relevant shares or other assets at the time the director first becomes, or becomes provisionally, entitled to them, and their value subsequently changes.
- (C) Unless an ordinary resolution is passed saying otherwise, the fees will be divided between some or all of the directors in the way that they decide. If they fail to decide, the fees will be shared equally by the directors, except that any director holding office as a director for only part of the period covered by the fee is only entitled to a pro rata share covering that part period.

# 94. Additional Remuneration

The directors can award special pay to any director who:

- (i) holds any executive post;
- (ii) acts as chairman;
- (iii) serves on any committee of the directors; or
- (iv) performs any other services which the directors consider to extend beyond the ordinary duties of a director.

Special pay can take the form of salary, commission or other benefits or can be paid in some other way. This is decided on by the directors.

[E/O]

U08350.SUB, DocName: EX-1.1, Doc: 2, Page: 48 Description: Exhibit 1.1



# 95. Expenses

- (A) Each director may be paid his reasonable travelling, hotel and incidental expenses of attending and returning from meetings of the board or committees of the board or general meetings of the company or any other meeting which as a director he is entitled to attend and shall be paid all other costs and expenses properly and reasonably incurred by him in the conduct of the company's business or in the discharge of his duties as a director. The company may also fund a director's expenditure for the purposes permitted under the Companies Acts and may do anything to enable a director of the company to avoid incurring such expenditure as provided in the Companies Acts.
- (B) The directors can award extra pay to any director who, at the request of the directors, performs special services or goes or lives abroad for any purposes of the company.

# 96. Pensions and Gratuities for Directors

The board or any committee authorised by the board may exercise all the powers of the company to provide benefits, either by the payment of gratuities or pensions or by insurance or in any other manner whether similar to the foregoing or not, for any director or former director or the relations, or dependants of, or persons connected to, any director or former director, provided that no benefits (except such as may be provided for by any other article) may be granted to or in respect of a director or former director who has not been employed by, or held an executive office or place of profit under, the company or any body corporate which is or has been its subsidiary undertaking or any predecessor in business of the company or any such body corporate without the approval of an ordinary resolution of the company. No director or former director shall be accountable to the company or the members for any benefit provided pursuant to this article and the receipt of any such benefit shall not disqualify any person from being or becoming a director of the company.

## **Directors' Interests**

# 97. Conflicts of interest requiring board authorisation

- (A) The board may, subject to the quorum and voting requirements set out in this article, authorise any matter which would otherwise involve a director breaching his duty under the Companies Acts to avoid conflicts of interest ("Conflict").
- (B) A director seeking authorisation in respect of a Conflict shall declare to the board the nature and extent of his interest in a Conflict as soon as is reasonably practicable. The director shall provide the board with such details of the relevant matter as are necessary for the board to decide how to address the Conflict together with such additional information as may be requested by the board.
- (C) Any director (including the relevant director) may propose that the relevant director be authorised in relation to any matter the subject of a Conflict. Such proposal and

U08350.SUB, DocName: EX-1.1, Doc: 2, Page: 49 Description: Exhibit 1.1 CRC: 45351 EDGAR 2

any authority given by the board shall be effected in the same way that any other matter may be proposed to and resolved upon by the board under the provisions of these articles save that:

- (i) the relevant director and any other director with a similar interest shall not count towards the quorum nor vote on any resolution giving such authority; and
- (ii) the relevant director and any other director with a similar interest may, if the other members of the board so decide, be excluded from any board meeting while the Conflict is under consideration.
- (D) Where the board gives authority in relation to a Conflict:
  - (i) the board may (whether at the time of giving the authority or subsequently) (a) require that the relevant director is excluded from the receipt of information, the participation in discussion and/or the making of decisions (whether at meetings of the board or otherwise) related to the Conflict; and (b) impose upon the relevant director such other terms for the purpose of dealing with the Conflict as it may determine;
  - (ii) the relevant director will be obliged to conduct himself in accordance with any terms imposed by the board in relation to the Conflict;
  - (iii) the board may provide that where the relevant director obtains (otherwise than through his position as a director of the company) information that is confidential to a third party, the director will not be obliged to disclose that information to the company, or to use or apply the information in relation to the company's affairs, where to do so would amount to a breach of that confidence;
  - (iv) the terms of the authority shall be recorded in writing (but the authority shall be effective whether or not the terms are so recorded); and
  - (v) the board may revoke or vary such authority at any time but this will not affect anything done by the relevant director prior to such revocation in accordance with the terms of such authority.

## 98. Other conflicts of interest

- (A) If a director is in any way directly or indirectly interested in a proposed contract with the company or a contract that has been entered into by the company, he must declare the nature and extent of that interest to the directors in accordance with the Companies Acts.
- (B) Provided he has declared his interest in accordance with paragraph (A), a director may:
  - (i) be party to, or otherwise interested in, any contract with the company or in which the company has a direct or indirect interest;

(ii) hold any other office or place of profit with the company (except that of auditor) in conjunction with his office of director for such period and upon such terms, including as to remuneration, as the board may decide;

020-7551-5000 Operator: BOL00010T Date: 1-MAR-2010 11:44:50.90 BOT U08350 701.01.50.00 0/2

- (iii) act by himself or through a firm with which he is associated in a professional capacity for the company or any other company in which the company may be interested (otherwise than as auditor);
- (iv) be or become a director or other officer of, or employed by or otherwise be interested in any holding company or subsidiary company of the company or any other company in which the company may be interested; and
- (v) be or become a director of any other company in which the company does not have an interest and which cannot reasonably be regarded as giving rise to a conflict of interest at the time of his appointment as a director of that other company.

#### 99. Benefits

A director shall not, by reason of his office or of the fiduciary relationship thereby established, be liable to account to the company for any remuneration, profit or other benefit realised by reason of his having any type of interest authorised under <u>Article 98(A)</u> or permitted under <u>Article 99(B)</u> and no contract shall be liable to be avoided on the grounds of a director having any type of interest authorised under <u>Article 99(B)</u>.

#### 100. Quorum and voting requirements

- (A) A director shall not vote on or be counted in the quorum in relation to any resolution of the board concerning his own appointment, or the settlement or variation of the terms or the termination of his own appointment, as the holder of any office or place of profit with the company or any other company in which the company is interested.
- (B) Where proposals are under consideration concerning the appointment, or the settlement or variation of the terms or the termination of the appointment, of two or more directors to offices or places of profit with the company or any other company in which the company is interested, a separate resolution may be put in relation to each director and in that case each of the directors concerned shall be entitled to vote and be counted in the quorum in respect of each resolution unless it concerns his own appointment or the settlement or variation of the terms or the termination of his own appointment or the appointment of another director to an office or place of profit with a company in which the company is interested and the director seeking to vote or be counted in the quorum has a Relevant Interest in it.
- (C) A director shall not vote on, or be counted in the quorum in relation to, any resolution of the board in respect of any contract in which he has an interest and, if he shall do so, his vote shall not be counted, but this prohibition shall not apply to any resolution where that interest cannot reasonably be regarded as likely to give

rise to a conflict of interest or where that interest arises only from one or more of the following matters:

- (i) the giving to him of any guarantee, indemnity or security in respect of money lent or obligations undertaken by him or by any other person at the request of or for the benefit of the company or any of its subsidiary undertakings;
- (ii) the giving to a third party of any guarantee, indemnity or security in respect of a debt or obligation of the company or any of its subsidiary undertakings for which he himself has assumed responsibility in whole or in part under a guarantee or indemnity or by the giving of security;
- (iii) the giving to him of any other indemnity where all other directors are also being offered indemnities on substantially the same terms;
- (iv) the funding by the company of his expenditure on defending proceedings or the doing by the company of anything to enable him to avoid incurring such expenditure where all other directors are being offered substantially the same arrangements;
- (v) where the company or any of its subsidiary undertakings is offering securities in which offer the director is or may be entitled to participate as a holder of securities or in the underwriting or sub-underwriting of which the director is to participate;
- (vi) any contract in which he is interested by virtue of his interest in shares for allotment and distribution to shares or debentures or other securities of the company or by reason of any other interest in or through the company;
- (vii) any contract concerning any other company (not being a company in which the director has a Relevant Interest) in which he is interested directly or indirectly whether as an officer, shareholder, creditor or otherwise howsoever;
- (viii) any contract concerning the adoption, modification or operation of a pension fund, superannuation or similar scheme or retirement, death or disability benefits scheme or employees' share scheme which relates both to directors and employees of the company or of any of its subsidiary undertakings and does not provide in respect of any director as such any privilege or advantage not accorded to the employees to which the fund or scheme relates;
- (ix) any contract for the benefit of employees of the company or of any of its subsidiary undertakings under which he benefits in a similar manner to the employees and which does not accord to any director as such any privilege or advantage not accorded to the employees to whom the contract relates; and

CRC: 53357

EDGAR 2

- (D) A company shall be deemed to be one in which a director has a Relevant Interest if and so long as (but only if and so long as) he is to his knowledge (either directly or indirectly) the holder of or beneficially interested in one per cent. or more of any class of the equity share capital of that company (calculated exclusive of any shares of that class in that company held as treasury shares) or of the voting rights available to members of that company. In relation to an alternate director, an interest of his appointor shall be treated as an interest of the alternate director without prejudice to any interest which the alternate director has otherwise.
- (E) Where a company in which a director has a Relevant Interest is interested in a contract, he also shall be deemed interested in that contract.
- (F) If any question shall arise at any meeting of the board as to the interest of a director (other than the chairman of the meeting) in a contract and whether it is likely to give rise to a conflict of interest or as to the entitlement of any director (other than the chairman of the meeting) to vote or be counted in the quorum and the question is not resolved by his voluntarily agreeing to abstain from voting or not to be counted in the quorum, the question shall be referred to the chairman of the meeting and his ruling in relation to the director concerned shall be conclusive except in a case where the nature or extent of the director's interest (so far as it is known to him) has not been fairly disclosed to the board. If any question shall arise in respect of the chairman of the meeting, the question shall be decided by a resolution of the board (for which purpose the chairman of the meeting shall be counted in the quorum but shall not vote on the matter) and the resolution shall be conclusive except in a case where the nature or extent of the interest of the interest of the chairman of the meeting shall be counted in the quorum but shall not vote on the matter) and the resolution shall be conclusive except in a case where the nature or extent of the interest of the chairman of the interest of the chairman of the meeting (so far as it is known to him) has not been fairly disclosed to the board.
- (G) Subject to these articles, the board may also cause any voting power conferred by the shares in any other company held or owned by the company or any power of appointment to be exercised in such manner in all respects as it thinks fit, including the exercise of the voting power or power of appointment in favour of the appointment of the directors or any of them as directors or officers of the other company, or in favour of the payment of remuneration to the directors or officers of the other company. Subject to these articles, a director may also vote on and be counted in the quorum in relation to any of such matters.

## 101. General

- (A) References in <u>Articles 97 to 100</u> to:
  - (i) a contract include references to any proposed contract and to any transaction or arrangement or proposed transaction or arrangement whether or not constituting a contract; and
  - (ii) a conflict of interest include a conflict of interest and duty and a conflict of duties.



(B) The company may by ordinary resolution suspend or relax the provisions of <u>Articles 97 to 100</u> to any extent or ratify any contract not properly authorised by reason of a contravention of any of the provisions of <u>Articles 97 to 100</u>.

## Powers and Duties of the Board

## 102. General Powers of Company Vested in Board

Subject to the provisions of the Companies Acts, the memorandum of association of the company and these articles and to any directions given by the company in general meeting by special resolution, the business of the company shall be managed by the board which may exercise all the powers of the company whether relating to the management of the business of the company or not. No alteration of the memorandum of association or these articles and no special resolution shall invalidate any prior act of the board which would have been valid if that alteration had not been made or that resolution had not been passed. The powers given by this article shall not be limited by any special power given to the board by any other article.

## **103.** Borrowing Powers

Subject to the provisions of the Companies Acts, the directors may exercise all the powers of the company:

- (i) to borrow money;
- (ii) to mortgage or charge all or any of the company's undertaking, property (present and future) and uncalled capital;
- (iii) to issue debentures and other securities; and
- (iv) to give security either outright or as collateral security for any debt, liability or obligation of the company or of any third party.
- 104. Agents
  - (A) The board can appoint anyone as the company's attorney by granting a power of attorney or by authorising them in some other way. Attorneys can either be appointed directly by the board or the board can give someone else the power to select attorneys. The board or the persons who are authorised by it to select attorneys can decide on the purposes, powers, authorities and discretions of attorneys. But they cannot give an attorney any power, authority or discretion which the board does not have under these articles.
  - (B) The board can decide how long a power of attorney will last for and attach any conditions to it. The power of attorney can include any provisions which the board decides on for the protection and convenience of anybody dealing with the attorney. The power of attorney can allow the attorney to grant any or all of his power, authority or discretion to any other person.
  - (C) The board can:

U08350.SUB, DocName: EX-1.1, Doc: 2, Page: 54 Description: Exhibit 1.1 020-7551-5000 Operator: BOL00010T Date: 1-MAR-2010 11:44:50.90 BOT U08350 701.01.54.00 0/3

- (i) delegate any of its authority, powers or discretions to any manager or agent of the company;
- (ii) allow managers or agents to delegate to another person;
- (iii) remove any people it has appointed in any of these ways; and
- (iv) cancel or change anything that it has delegated, although this will not affect anybody who acts in good faith who has not had any notice of any cancellation or change.
- (D) Any appointment or delegation by the board which is referred to in this article can be on any conditions decided on by the board.
- (E) The ability of the board to delegate under this article applies to all its powers and is not limited because certain articles refer to powers being exercised by the board or by a committee authorised by the board while other articles do not.

## 105. Delegation to Individual Directors

The board may entrust to and confer upon any director any of its powers, authorities and discretions (with power to sub-delegate) upon such terms and conditions and with such restrictions as it thinks fit, and either collaterally with, or to the exclusion of, its own powers, authorities and discretions and may from time to time revoke or vary all or any of them but no person dealing in good faith and without notice of the revocation or variation shall be affected by it. The power to delegate contained in this article shall be effective in relation to the powers, authorities and discretions of the board generally and shall not be limited by the fact that in certain articles, but not in others, express reference is made to particular powers, authorities or discretions being exercised by the board or by a committee authorised by the board.

#### 106. Official Seals

The company may exercise all the powers conferred by the Companies Acts with regard to having official seals and those powers shall be vested in the board.

## 107. Registers

The company may keep an overseas or local or other register in any place and the board may make and vary such regulations as it may think fit respecting the keeping of the register.

## 108. Provision for Employees

The board may exercise any power conferred by the Companies Acts to make provision for the benefit of persons employed or formerly employed by the company or any of its subsidiaries in connection with the cessation or the transfer to any person of the whole or part of the undertaking of the company or that subsidiary.

[E/O]

U08350.SUB, DocName: EX-1.1, Doc: 2, Page: 55 Description: Exhibit 1.1



## Proceedings of the Board

## 109. Board Meetings

The board may meet for the despatch of business, adjourn and otherwise regulate its meetings as it thinks fit. A director at any time may, and the secretary on the requisition of a director at any time shall, summon a board meeting.

## 110. Notice of Board Meetings

Notice of a board meeting shall be deemed to be properly given to a director if it is given to him personally or by word of mouth or sent in writing to him at his last known address or any other address given by him to the company for this purpose. A director may waive his entitlement to notice of any meeting either prospectively or retrospectively and any retrospective waiver shall not affect the validity of the meeting or of any business conducted at the meeting.

## 111. Quorum

The quorum necessary for the transaction of the business of the board may be fixed by the board and, unless so fixed at any other number, shall be two. Subject to the provisions of these articles, any director who ceases to be a director at a board meeting may continue to be present and to act as a director and be counted in the quorum until the termination of the board meeting if no other director objects and if otherwise a quorum of directors would not be present.

## 112. Directors below Minimum through Vacancies

The continuing directors or a sole continuing director may act notwithstanding any vacancy in their number but, if and so long as the number of directors is reduced below the minimum number fixed by or in accordance with these articles or is below the number fixed by or in accordance with these articles as the quorum or there is only one continuing director, the continuing directors or director may act for the purpose of filling vacancies or of summoning general meetings of the company but not for any other purpose. If there are no directors or director able or willing to act, then any two members (excluding any member holding shares as treasury shares) may summon a general meeting for the purpose of appointing directors.

## 113. Appointment of Chairman

The board may appoint a director to be the chairman or a deputy chairman of the board, and may at any time remove him from that office. The chairman of the board or failing him a deputy chairman shall act as chairman at every meeting of the board. If more than one deputy chairman is present they shall agree amongst themselves who is to take the chair or, if they cannot agree, the deputy chairman who has been in office as a director longest shall take the chair. But if no chairman of the board or deputy chairman is appointed, or if at any meeting neither the chairman nor any deputy chairman is present within five minutes after the time appointed for holding the meeting, the directors present may choose one of their number to be chairman of the meeting. References in these articles to a deputy chairman include, if no one has been appointed to that title, a person appointed

U08350.SUB, DocName: EX-1.1, Doc: 2, Page: 56 Description: Exhibit 1.1

to a position with another title which the board designates as equivalent to the position of deputy chairman.

## 114. Competence of Meetings

A meeting of the board at which a quorum is present shall be competent to exercise all the powers, authorities and discretions vested in or exercisable by the board.

## 115. Voting

Questions arising at any meeting shall be determined by a majority of votes. In the case of an equality of votes the chairman of the meeting shall have a second or casting vote.

#### 116. Delegation to Committees

- (A) The board may delegate any of its powers, authorities and discretions (with power to sub-delegate) to any committee, consisting of such person or persons (whether a member or members of its body or not) as it thinks fit, provided that the majority of persons on any committee or sub-committee must be directors. References in these articles to committees include sub-committees permitted under this article.
- (B) Any committee so formed shall, in the exercise of the powers, authorities and discretions so delegated, conform to any regulations which may be imposed on it by the board. The meetings and proceedings of any committee consisting of two or more members shall be governed by the provisions contained in these articles for regulating the meetings and proceedings of the board so far as the same are applicable and are not superseded by any regulations imposed by the board.
- (C) The power to delegate contained in this article shall be effective in relation to the powers, authorities and discretions of the board generally and shall not be limited by the fact that in certain articles, but not in others, express reference is made to particular powers, authorities or discretions being exercised by the board or by a committee authorised by the board.

#### 117. Participation in Meetings

All or any of the members of the board may participate in a meeting of the board by means of a conference telephone or any communication equipment which allows all persons participating in the meeting to speak to and hear each other or by a series of telephone calls from the chairman of the meeting. A person so participating shall be deemed to be present in person at the meeting and shall be entitled to vote and be counted in a quorum accordingly. Any such meeting will be treated as taking place where the chairman is located.

# 118. Resolution in Writing

A resolution in writing signed by all the directors who are at the relevant time entitled to receive notice of a meeting of the board and who would be entitled to vote on the resolution at a meeting of the board (if that number is sufficient to constitute a quorum) shall be as valid and effectual as a resolution passed at a meeting of the board properly

U08350.SUB, DocName: EX-1.1, Doc: 2, Page: 57 Description: Exhibit 1.1

called and constituted. The resolution may be contained in one document or in several documents in like form each signed by one or more of the directors concerned.

EDGAR 2

020-7551-5000 Operator: BOL00010T Date: 1-MAR-2010 11:44:50.90 BOT U08350 701.01.57.00 0/3

#### 119. Validity of Acts of Board or Committee

All acts done by the board or by any committee or by any person acting as a director or member of a committee shall, notwithstanding that it is afterwards discovered that there was some defect in the appointment of any member of the board or committee or person so acting or that they or any of them were disqualified from holding office or had vacated office or were not entitled to vote, be as valid as if each such member or person had been properly appointed and was qualified and had continued to be a director or member of the committee and had been entitled to vote.

#### 120. Appointment and Removal of the Secretary

Subject to the provisions of the Companies Acts, the secretary shall be appointed by the board for such term and upon such conditions as the board may think fit; and any secretary so appointed may be removed by the board.

#### Seals

## 121. Use of Seals

The board shall provide for the custody of every seal of the company. A seal shall only be used by the authority of the board or of a committee of the board authorised by the board in that behalf. Subject as otherwise provided in these articles, and to any resolution of the board or committee of the board dispensing with the requirement for counter-signature on any occasion, any instrument to which the common seal is applied shall be signed by at least one director and the secretary, or by at least two directors or by such other person or persons as the board may approve. Any instrument to which an official seal is applied need not, unless the board otherwise decides or the law otherwise requires, be signed by any person.

#### **Dividends and Other Payments**

#### 122. Declaration of Dividends by Company

The company may by ordinary resolution from time to time declare dividends in accordance with the respective rights of the members, but no dividend shall exceed the amount recommended by the board.

#### 123. Payment of Interim and Fixed Dividends by Board

The board may pay such interim dividends as appear to the board to be justified by the financial position of the company and may also pay any dividend payable at a fixed rate at intervals settled by the board whenever the financial position of the company, in the opinion of the board, justifies its payment. If the board acts in good faith, it shall not incur any liability to the holders of any shares for any loss they may suffer in consequence of the payment of an interim or fixed dividend on any other class of shares ranking pari passu with or after those shares.

U08350.SUB, DocName: EX-1.1, Doc: 2, Page: 58 Description: Exhibit 1.1

# 124. Calculation and Currency of Dividends

(A) Except in so far as the rights attaching to, or the terms of issue of, any share otherwise provide:

(i) all dividends shall be declared and paid according to the amounts paid up on the share in respect of which the dividend is paid, but no amount paid up on a share in advance of calls shall be treated for the purposes of this article as paid up on the share;

Phone

(ii) all dividends shall be apportioned and paid pro rata according to the amounts paid up on the share during any portion or portions of the period in respect of which the dividend is paid; and

(iii) dividends may be declared or paid in any currency.

- (B) The board may decide the basis of conversion for any currency conversions that may be required and how any costs involved are to be met.
- (C) The board may also decide that a particular Approved Depositary should be able to receive dividends in a currency other than the currency in which it is declared and may make arrangements accordingly. In particular, if an Approved Depositary has chosen or agreed to receive dividends in another currency, the directors may make arrangements with that Approved Depositary for payment to be made to them for value on the date on which the relevant dividend is paid, or a later date decided on by the directors.

#### 125. Amounts Due on Shares may be Deducted from Dividends

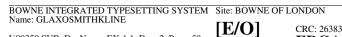
The board may deduct from any dividend or other moneys payable to a member by the company on or in respect of any shares all sums of money (if any) presently payable by him to the company on account of calls or otherwise in respect of shares of the company. Sums so deducted can be used to pay amounts owing to the company in respect of the shares.

## 126. No Interest on Dividends

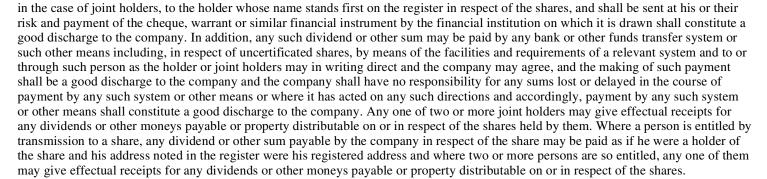
Subject to the rights attaching to, or the terms of issue of, any shares, no dividend or other moneys payable by the company on or in respect of any share shall bear interest against the company.

#### **127.** Payment Procedure

Any dividend or other sum payable in cash by the company in respect of a share may be paid by cheque, warrant or similar financial instrument sent by post addressed to the holder at his registered address or, in the case of joint holders, addressed to the holder whose name stands first in the register in respect of the shares at his address as appearing in the register or addressed to such person and at such address as the holder or joint holders may in writing direct. Every cheque, warrant or similar financial instrument shall, unless the holder or joint holders otherwise direct, be made payable to the holder or,



U08350.SUB, DocName: EX-1.1, Doc: 2, Page: 59 Description: Exhibit 1.1



EDGAR 2

020-7551-5000 Operator: BOL00010T Date: 1-MAR-2010 11:44:50.90 BOT U08350 701.01.59.00 0/3

## 128. Uncashed Dividends

The company may cease to send any cheque, warrant or similar financial instrument through the post or to employ any other means of payment, including payment by means of a relevant system, for any dividend payable on any shares in the company which is normally paid in that manner on those shares if in respect of at least two consecutive dividends payable on those shares the cheques, warrants or similar financial instruments have been returned undelivered or remain uncashed during or at the end of the period for which the same are valid or that means of payment has failed. In addition, the company may cease to send any cheque, warrant or similar financial instrument through the post or may cease to employ any other means of payment if, in respect of one dividend payable on those shares, the cheque, warrant or similar financial instrument has been returned undelivered or remains uncashed during or at the end of the period for which the same is valid or that means of payment has failed and reasonable enquiries have failed to establish any new postal address or account of the holder. Subject to the provisions of these articles, the company must recommence sending cheques, warrants or similar financial instruments or employing such other means in respect of dividends payable on those shares if the holder or person entitled by transmission requests such recommencement in writing.

#### **129.** Forfeiture of Unclaimed Dividends

All dividends or other sums payable on or in respect of any shares which remain unclaimed may be invested or otherwise made use of by the board for the benefit of the company until claimed. Any dividend or other sum unclaimed after a period of 12 years from the date when it was declared or became due for payment shall be forfeited and shall revert to the company unless the board decides otherwise and the payment by the board of any unclaimed dividend or other sum payable on or in respect of a share into a separate account shall not constitute the company a trustee in respect of it.

U08350.SUB, DocName: EX-1.1, Doc: 2, Page: 60 Description: Exhibit 1.1

## 130. Dividends Not in Cash

Any general meeting declaring a dividend may, upon the recommendation of the board, by ordinary resolution direct that it shall be satisfied wholly or partly by the distribution of assets, and in particular of paid up shares or debentures of any other company, and where any difficulty arises in regard to the distribution the board may settle it as it thinks expedient, and in particular may authorise any person to sell and transfer any fractions or may ignore fractions altogether, and may fix the value for distribution purposes of any assets or any part thereof to be distributed and may determine that cash shall be paid to any members upon the footing of the value so fixed in order to secure equality of distribution and may vest any assets to be distributed in trustees as may seem expedient to the board.

## 131. Scrip Dividends and Dividend Plans Generally

The board may, if authorised by an ordinary resolution of the company, offer any holders of ordinary shares (excluding any member holding shares as treasury shares) the right to elect to receive ordinary shares, credited as fully paid, instead of cash in respect of the whole (or some part, to be determined by the board) of any dividend specified by the ordinary resolution. The following provisions shall apply:

- (i) an ordinary resolution may specify some or all of a particular dividend (whether or not already declared) or may specify some or all of any dividends declared or paid within a specified period, but such period may not end later than the fifth anniversary of the date of the meeting at which the ordinary resolution is passed;
- (ii) the entitlement of each holder of ordinary shares to new ordinary shares shall be such that the relevant value of the entitlement shall be as nearly as possible equal to (but not greater than) the cash amount (disregarding any tax credit) of the dividend that such holder elects to forgo. For this purpose "relevant value" shall be calculated by reference to the average of the middle market quotations for the company's ordinary shares on the London Stock Exchange as derived from the Daily Official List (or any other publication of a recognised investment exchange showing quotations for the company's ordinary shares) on such five consecutive dealing days as the board shall determine provided that the first of such days shall be on or after the day on which the ordinary shares are first quoted "ex" the relevant dividend or in such other manner as may be determined by or in accordance with the ordinary resolution. A certificate or report by the auditors as to the amount of the relevant value in respect of any dividend shall be conclusive evidence of that amount and in giving such a certificate or report the auditors may rely on advice or information from brokers or other sources of information as they think fit;
- (iii) no fraction of any ordinary share shall be allotted. The board may make such provisions as it thinks fit for any fractional entitlements including provisions whereby, in whole or in part, the benefit thereof accrues to the company and/or under which fractional entitlements are accrued and/or retained and in each case accumulated on behalf of any holder of ordinary shares and such accruals or retentions are applied to the allotment by way of bonus to or cash subscription on behalf of such holder of fully paid ordinary shares and/or provisions whereby cash payments may be made to such holders in respect of their fractional entitlements;

[E/O]

CRC: 39716

EDGAR 2

U08350.SUB, DocName: EX-1.1, Doc: 2, Page: 61 Description: Exhibit 1.1 

- (iv) the board, if it intends to offer an election in respect of any dividend, shall give notice to the holders of ordinary shares of the right of election offered to them, and specify the procedure to be followed which, for the avoidance of doubt, may include an election by means of a relevant system and the place at which, and the latest time by which, elections must be lodged in order for elections to be effective; no such notice need be given to holders of ordinary shares who have previously given election mandates in accordance with this article and whose mandates have not been revoked; the accidental omission to give notice of any right of election to, or the non receipt of any such notice by, any holder of ordinary shares entitled to the same shall neither invalidate any offer of an election nor give rise to any claim, suit or action;
- (v) the board shall not proceed with any election unless the company has sufficient reserves or funds that may be capitalised, and the board has authority to allot sufficient shares, to give effect to it after the basis of allotment is determined;
- (vi) the board may exclude or restrict from any offer any shareholder who is an Approved Depositary or a nominee for an Approved Depositary if the offer or exercise of the right to or by the persons on whose behalf the Approved Depositary holds the shares would suffer legal or practical problems of the kind mentioned in Article 131(A)(vii). If other shareholders (other than those excluded under Article 131(A)(vii)) have the right to opt for new shares, the directors must be satisfied that an appropriate dividend reinvestment plan or similar arrangement is available to a substantial majority of the people on whose behalf the Approved Depositary holds shares or that such arrangement will be available promptly and the first sentence of this Article 131(A)(vi) does not apply until the directors are satisfied of this;
- (vii) the board may exclude from any offer or make other arrangement in relation to any holders of ordinary shares where the board believes that such exclusion or arrangement is necessary or expedient in relation to legal or practical problems under the laws of, or the requirements of any recognised regulatory body or any stock exchange in, any territory, or the board believes that for any other reason the offer should not be made to them;
- (viii) the dividend (or that part of the dividend in respect of which a right of election has been offered) shall not be payable on ordinary shares in respect of which an election has been made (for the purposes of this article "<u>the elected ordinary shares</u>") and instead additional ordinary shares shall be allotted to the holders of the elected ordinary shares on the basis of allotment calculated as stated. For such purpose the board shall capitalise, out of any amount standing to the credit of any reserve or fund (including the profit and loss account or retained earnings) at the relevant time whether or not the same is available for distribution as the board may determine, a sum equal to the aggregate nominal amount of the additional ordinary shares to be allotted on that basis and apply it in paying up in full the appropriate number of unissued ordinary shares for allotment and distribution to the holders of the elected ordinary shares on that basis. The board may do all acts and things considered necessary or expedient to give effect to any such capitalisation;

U08350.SUB, DocName: EX-1.1, Doc: 2, Page: 62 Description: Exhibit 1.1 020-7551-5000 Operator: BOL00010T Date: 1-MAR-2010 11:44:50.90 BOT U08350 701.01.62.00 0/3

- (ix) the additional ordinary shares when allotted shall rank pari passu in all respects with the fully-paid ordinary shares then in issue except that they will not be entitled to participation in the relevant dividend;
- (x) unless the board otherwise determines, or unless the uncertificated securities rules otherwise require, the new ordinary share or shares which a member has elected to receive instead of cash in respect of the whole (or some part) of the specified dividend declared or paid in respect of his elected ordinary shares shall be in uncertificated form (in respect of the member's elected ordinary shares which were in uncertificated form on the date of the member's election) and in certificated form (in respect of the member's elected ordinary shares which were in certificated form on the date of the member's election);
- (xi) the board may also from time to time establish or vary a procedure for election mandates, which, for the avoidance of doubt, may
  include an election by means of a relevant system, under which a holder of ordinary shares may elect in respect of future rights of
  election offered to that holder under this article until the election mandate is revoked or deemed to be revoked in accordance with
  the procedure;
- (xii) the board may decide how any costs relating to making new shares available in place of a cash dividend will be met, including deciding to deduct an amount from the entitlement of a shareholder under this article; and
- (xiii) at any time before new ordinary shares are allotted instead of cash in respect of any part of a dividend, the board may determine that such new ordinary shares will not be allotted. Any such determination may be made before or after any election has been made by holders of ordinary shares in respect of the relevant dividend.

## **Capitalisation of Reserves**

## 132. Power to Capitalise Reserves and Funds

The company may, upon the recommendation of the board, at any time and from time to time pass an ordinary resolution to the effect that it is desirable to capitalise all or any part of any amount standing to the credit of any reserve or fund (including retained earnings) at the relevant time whether or not the same is available for distribution and accordingly that the amount to be capitalised be set free for distribution among the members or any class of members who would be entitled to it if it were distributed by way of dividend and in the same proportions, on the footing that it is applied either in or towards paying up the amounts unpaid at the relevant time on any shares in the company held by those members respectively or in paying up in full unissued shares, debentures or other obligations of the company to be allotted and distributed credited as fully paid up among those members, or partly in one way and partly in the other, but so that, for the purposes of this article: (i) a share premium account and a capital redemption reserve, and any reserve or fund representing unrealised profits, may be applied only in paying up in full unissued shares of the company; and (ii) where the amount capitalised is applied in paying up in full unissued shares of the relevant distribution in relation to any shares of the relevant class held by it as treasury shares and the proportionate entitlement of the relevant class of members to the distribution will be calculated accordingly. The board may authorise any person to enter

BOWNE INTEGRATED TYPESETTING SYSTEM Site: BOWNE OF LONDON Name: GLAXOSMITHKLINE [E/O] CRC: 34229 U08350.SUB, DocName: EX-1.1, Doc: 2, Page: 63 EDGAR 2 Description: Exhibit 1.1

into an agreement with the company on behalf of the persons entitled to participate in the distribution and the agreement shall be binding on those persons.

#### 133. Settlement of Difficulties in Distribution

Where any difficulty arises in regard to any distribution of any capitalised reserve or fund the board may settle the matter as it thinks expedient and in particular may authorise any person to sell and transfer any fractions or may resolve that the distribution should be as nearly as may be practicable in the correct proportion but not exactly so or may ignore fractions altogether, and may determine that cash payments shall be made to any members in order to adjust the rights of all parties, as may seem expedient to the board.

#### **Record Dates**

#### 134. Power to Choose Any Record Date

Notwithstanding any other provision of these articles, the company or the board may fix any date as the record date for any dividend, distribution, allotment or issue and such record date may be on or at any time before or after any date on which the dividend, distribution, allotment or issue is declared, paid or made. The power to fix any such record date shall include the power to fix a time on the chosen date.

#### **Records and Summary Financial Statements**

#### 135. Inspection of Records

No member in his capacity as such shall have any right of inspecting any accounting record or book or document of the company except as conferred by law, ordered by a court of competent jurisdiction or authorised by the board or by ordinary resolution of the company.

#### 136. Summary Financial Statements

The company may send or supply summary financial statements to members of the company instead of copies of its full accounts and reports.

## Service of Notices, Documents and Other Information

## 137. Method of Service

- Any notice, document (including a share certificate) or other information may be served on or sent or supplied to any member by (A) the company:
  - personally; (i)
  - by sending it through the post addressed to the member at his registered address or by leaving it at that address addressed to (ii) the member;
  - (iii) by means of a relevant system;

U08350.SUB, DocName: EX-1.1, Doc: 2, Page: 64 Description: Exhibit 1.1 020-7551-5000 Operator: BOL00010T Date: 1-MAR-2010 11:44:50.90 BOT U08350 701.01.64.00 0/3

- (iv) where appropriate, by sending or supplying it in electronic form to an address notified by the member to the company for that purpose;
- (v) where appropriate, by making it available on a website and notifying the member of its availability in accordance with this article; or
- (vi) by any other means authorised in writing by the member.

In the case of joint holders of a share, service, sending or supply of any notice, document or other information on or to one of the joint holders shall for all purposes be deemed a sufficient service on or sending or supplying to all the joint holders.

- (B) In the case of joint holders of a share, anything to be agreed or specified in relation to any notice, document or other information to be served on or sent or supplied to them may be agreed or specified by any one of the joint holders and the agreement or specification of the senior shall be accepted to the exclusion of that of the other joint holders and, for this purpose, seniority shall be determined by the order in which the names stand in the register in respect of the joint holding.
- (C) If any member, including any joint holder, who is without a United Kingdom or United States postal address provides the company with such postal address is entitled to have notice or documents served or supplied to him at that address. If such a member fails to provide the company with a United Kingdom or United States postal address he may be ignored for the purposes of sufficient service or supply of any notice or documents.
- (D) If on three consecutive occasions any notice, document or other information served on or sent or supplied to a member has been returned undelivered, such member shall not thereafter be entitled to receive notices, documents or other information from the company until he shall have communicated with the company and supplied to the company (or its agent) a new registered address, or a postal address within the United Kingdom or the United States for the service of notices and the despatch or supply of documents and other information, or shall have informed the company of an address for the service of notices and the despatch or supply of documents and other information in electronic form. For these purposes, any notice, document or other information sent by post shall be treated as returned undelivered if the notice, document or other information is served, sent or supplied back to the company (or its agents) and a notice, document or other information served, sent or supplied in electronic form shall be treated as returned undelivered if the notice service, sent or supplied in electronic form shall be treated as returned undelivered if the agents) receives notification that the notice, document or other information was not delivered to the address to which it was sent.
- (E) The company may at any time and in its sole discretion choose to serve, send or supply notices, documents or other information in hard copy form alone to some or all members.

## **138. Record Date for Service**

Any notice, document or other information may be served, sent or supplied by the company by reference to the register as it stands at any time not more than 15 days

BOWNE INTEGRATED TYPESETTING SYSTEM Name: GLAXOSMITHKLINE U08350.SUB, DocName: EX-1.1, Doc: 2, Page: 65 Description: Exhibit 1.1	Site: BOWNE OF L	ONDON CRC: 29029 EDGAR 2	Phone: 020-7551-5000 Operator: BOL00010T Date: 1-MAR-2010 11:44:50.90 BOT U08350 701.01.65.00 0/4

before the date of service, sending or supply. No change in the register after that time shall invalidate that service, sending or supply. Where any notice, document or other information is served on or sent or supplied to any person in respect of a share in accordance with these articles, no person deriving any title or interest in that share shall be entitled to any further service, sending or supply of that notice, document or other information.

#### 139. Members Resident Abroad or on Branch Registers

- (A) Any member whose registered address is not within the United Kingdom or the United States and who gives to the company a postal address within the United Kingdom or the United States at which notices, documents or other information may be served upon, or sent or supplied to, him shall be entitled to have notices, documents or other information served on or sent or supplied to him at that address or, where applicable, by making them available on a website and notifying the holder at that address. Any member whose registered address is not within the United Kingdom or the United States and who gives to the company an address for the purposes of communications by electronic means may, subject to these articles, have notices, documents or other information served on or sent or supplied to him at that address or, where applicable, by making them available on a website and notifying the holder at that address. Otherwise, a member whose registered address is not within the United States and who gives to the United Kingdom or the United States shall not be entitled to receive any notice, document or other information from the company.
- (B) For a member registered on a branch register, notices, documents or other information can be posted or despatched in the United Kingdom, the United States or in the country where the branch register is kept.

#### 140. Service of Notice on Person Entitled by Transmission

A person who is entitled by transmission to a share, upon supplying the company with a postal address within the United Kingdom or the United States for the service of notices and the despatch or supply of documents and other information shall be entitled to have served upon or sent or supplied to him at such address any notice, document or other information to which he would have been entitled if he were the holder of that share or, where applicable, to be notified at that address of the availability of the notice, document or other information on a website. A person who is entitled by transmission to a share, upon supplying the company with an address for the purposes of communications by electronic means for the service of notices and the despatch or supply of documents and other information may have served on, sent or supplied to him at such address any notice, document or other information to which he would have been entitled if he were the holder of that share or, where applicable, may be notified at that address of the availability of the notice, document or other information on a website. In either case, such service, sending or supply shall for all purposes be deemed a sufficient service, sending or supply of such notice, document or other information on all persons interested (whether jointly with or as claimants through or under him) in the share. Otherwise, any notice, document or other information served on or sent or supplied to any member pursuant to these articles shall, notwithstanding that the member is then dead or bankrupt or that any other event giving rise to the transmission of the share by operation of law has occurred and whether or not the company has notice of the death, bankruptcy or other event, be deemed to have been

[E/O]

U08350.SUB, DocName: EX-1.1, Doc: 2, Page: 66 Description: Exhibit 1.1 020-7551-5000 Operator: BOL00010T Date: 1-MAR-2010 11:44:50.90 BOT U08350 701.01.66.00 0/4

properly served, sent or supplied in respect of any share registered in the name of that member as sole or joint holder.

## 141. Deemed Delivery

- (A) Any notice, document or other information, if served, sent or supplied by the company by post, shall be deemed to have been received on the day following that on which it was posted if first class post was used or 48 hours after it was posted if first class post was not used and, in proving that a notice, document or other information was served, sent or supplied, it shall be sufficient to prove that the notice, document or other information was properly addressed, prepaid and put in the post.
- (B) Any notice, document or other information not served, sent or supplied by post but left by the company at a registered address or at an address (other than an address for the purposes of communications by electronic means) notified to the company in accordance with these articles by a person who is entitled by transmission to a share shall be deemed to have been received on the day it was so left.
- (C) Any notice, document or other information served, sent or supplied by the company by means of a relevant system shall be deemed to have been received when the company or any sponsoring system-participant acting on its behalf sends the issuer-instruction relating to the notice, document or other information.
- (D) Any notice, document or other information served, sent or supplied by the company using electronic means shall be deemed to have been received on the day on which it was sent notwithstanding that the company subsequently sends a hard copy of such notice, document or information by post. Any notice, document or other information made available on a website shall be deemed to have been received on the day on which the notice, document or other information was first made available on the website or, if later, when a notice of availability is received or deemed to have been received pursuant to this article. In proving that a notice, document or other information served, sent or supplied by electronic means was served, sent or supplied, it shall be sufficient to prove that it was properly addressed.
- (E) Any notice, document or other information served, sent or supplied by the company by any other means authorised in writing by the member concerned shall be deemed to have been received when the company has carried out the action it has been authorised to take for that purpose.

#### 142. Notice When Post Not Available

If there is a suspension or curtailment of postal services within the United Kingdom, the United States or some part of either the United Kingdom or the United States, the company need only give notice of a general meeting to those members with whom the company can communicate by electronic means and who have provided the company with an address for this purpose. The company shall also advertise the notice in at least one newspaper with a national circulation and make it available on its website from the date of such advertisement until the conclusion of the meeting or any adjournment thereof. If at

[E/O]

U08350.SUB, DocName: EX-1.1, Doc: 2, Page: 67 Description: Exhibit 1.1 CRC: 61600 EDGAR 2 020-7551-5000 Operator: BOL00010T Date: 1-MAR-2010 11:44:50.90 BOT U08350 701.01.67.00 0/3

least six clear days prior to the meeting the sending or supply of notices by post in hard copy form has again become generally possible, the company shall send or supply confirmatory copies of the notice by post to those members who would otherwise receive the notice in hard copy form.

#### **Destruction of Documents**

#### 143. Presumptions Where Documents Destroyed

If the company destroys or deletes:

- (i) any share certificate which has been cancelled at any time after a period of one year has elapsed from the date of cancellation, or
- (ii) any instruction concerning the payment of dividends or other moneys in respect of any share or any notification of change of name or address at any time after a period of two years has elapsed from the date the instruction or notification was recorded by the company, or
- (iii) any instrument of transfer of shares or Operator-instruction for the transfer of shares which has been registered by the company at any time after a period of six years has elapsed from the date of registration, or
- (iv) any instrument of proxy which has been used for the purpose of a poll at any time after a period of one year has elapsed from the date of use, or
- (v) any instrument of proxy which has not been used for the purpose of a poll at any time after a period of one month has elapsed from the end of the meeting to which the instrument of proxy relates, or
- (vi) any other document on the basis of which any entry is made in the register at any time after a period of six years has elapsed from the date the entry was first made in the register in respect of it,

and the company destroys or deletes the document or instruction in good faith and without express notice that its preservation was relevant to a claim, it shall be presumed irrebuttably in favour of the company that every share certificate so destroyed was a valid certificate and was properly cancelled, that every instrument of transfer or Operator-instruction so destroyed or deleted was a valid and effective instrument of transfer or instruction and was properly registered and that every other document so destroyed was a valid and effective document and that any particulars of it which are recorded in the books or records of the company were correctly recorded. If the documents relate to uncertificated shares, the company must comply with any requirements of the uncertificated securities rules which limit its ability to destroy these documents. Nothing contained in this article shall be construed as imposing upon the company any liability which, but for this article, would not exist or by reason only of the destruction of any document of the kind mentioned above before the relevant period mentioned in this article has elapsed or of the fact that any other condition precedent to its destruction mentioned

BOWNE INTEGRATED TYPESETTING SYSTEM Site: BOWNE OF LONDON Name: GLAXOSMITHKLINE [E/O] CRC: 3347 EDGAR 2 CRC: 3347 EDGAR 2

above has not been fulfilled. References in this article to the destruction of any document include references to its disposal in any manner.

#### **Indemnity and Insurance**

## 144. Indemnity of Directors

- (A) To the extent permitted by the Companies Acts, every director or other officer of the company or of any associated company shall be indemnified by the company out of its own funds against all costs, charges, losses, expenses and liabilities incurred by him in performing his duties and/or in exercising his powers and/or in supposedly doing these things and/or otherwise in relation to or in connection with his duties, powers or office.
- (B) To the extent permitted by the Companies Acts, every director or other officer of the company or of any associated company is exempted from any liability to the company where that liability would be covered by the indemnity in <u>Article 144(A)</u>.
- (C) Without prejudice to <u>Article 144(A)</u>, the company may purchase and maintain insurance against any liability for any persons who are or were at any time directors, officers or employees of the company or of any associated company or trustees of any pension fund or employee share scheme in which employees of any such company are interested.
- (D) No director of the company or of any associated company shall be accountable to the company or the members for any benefit provided pursuant to this article and the receipt of any such benefit shall not disqualify the person from being or becoming a director of the company.
- (E) For the purposes of this Article, no person appointed or employed by the company or an associated company as an auditor is an officer.

CE080700048

U08350.SUB, DocName: EX-4.5, Doc: 3

Phone: 020-7551-5000 Operator: BOL00010T Date: 1-MAR-2010 11:44:50.90 **BOT \* DOCHDR 3** 

<DOCUMENT> <TYPE> EX-4.5 <FILENAME> u08350exv4w5.htm <DESCRIPTION> EX-4.5 <TEXT>

BOWNE INTEGRATED TYPESETTING SYSTEM	Site: BOWNE OF LONDON
Name: GLAXOSMITHKLINE	(F) (O)

U08350.SUB, DocName: EX-4.5, Doc: 3, Page: 1 Description: Exhibit 4.5 CRC: 11005 EDGAR 2



Exhibit 4.5

Mr Andrew Witty GSK House 980 Great West Road Brentford Middlesex TW8 9GS

4 February, 2010

Dear Andrew

The purpose of this letter is to update and amend your Service Agreement with GlaxoSmithKline Services Unlimited dated 18 June, 2008 ("the Service Agreement").

This letter amends the Service Agreement as follows:

• The existing Section 3.3 in its entirety shall have no further effect from the date of this letter and will be regarded as deleted, and will be replaced by the following new Section 3.3:

"3.3 Subject to Section 3.4, the Company may, in its absolute discretion, lawfully terminate the employment of the Executive at any time by paying to the Executive a sum equal to his basic salary (excluding any other benefits) for the period this Agreement would otherwise continue. For this purpose, basic salary shall be the basic annual salary in effect at the date of termination of the employment."

• The following Section 3.4 shall then be inserted:

"3.4 If the Company chooses to enforce the restriction in Section 17.2.1 to prevent the Executive from engaging in any business activities for any part of the Restricted Period following the Termination Date, then in addition to paying the sum provided in Section 3.3, the Company must also pay to the Executive a sum equal to his bonus (calculated on a time pro-rated basis and on the assumption of on-target bonus performance) for the above part of the Restricted Period."

BOWNE INTEGRATED TYPESETTING SYSTEM	1 Site: BOWNE OF	LONDON	Phone: 020-7551-5000	Operator: BOL00010T	Date: 1-MAR-2010 11:44:50.90
Name: GLAXOSMITHKLINE U08350.SUB, DocName: EX-4.5, Doc: 3, Page: 2 Description: Exhibit 4.5	[E/O]	CRC: 5939 EDGAR 2	BOT U03		02.00 0/2

• The existing Section 5.2 shall be amended from the date of this letter so that the following sentences shall be regarded as deleted:

"Any shares received under the GlaxoSmithKline Performance Share Plan concerning Target Awards granted in respect of any Performance Period must be held by the Executive for a period of 2 years following vesting. For the avoidance of doubt, the two year period commences the day next after the cessation of the Performance Period notwithstanding that the Executive may defer payment of such a Final Award in accordance with the rules of the plan."

• The existing Section 16.1.5 in its entirety shall have no further effect from the date of this letter and will be regarded as deleted, and will be replaced by the following new Section 16.1.5:

"16.1.5 Subject to Section 16.1.10, where the Company gives notice to terminate the Employment in accordance with Section 3.2 (except where termination is effected pursuant to the terms of Section 15) above then notwithstanding the continuation of the Employment during any period after notice has been given, including, any Garden Leave Period, within 30 days of the date such notice was given to the Executive, the Company shall pay to the Executive as a lump sum his full salary in respect of the entire period of notice (except for any part of it attributable to the period falling after the Executive's Retirement Date and subject to deduction of tax and any other deductions required to be made) (the "Lump Sum"). For this purpose, full salary shall be the basic annual salary in effect at the date such notice is given to the Executive. For the avoidance of doubt, the payment by the Company to the Executive of the Lump Sum will extinguish any and all liability imposed on the Company under this Agreement to make any further payment to the Executive in respect of salary under this Agreement during, any Garden Leave Period."

• The following Section 16.1.10 shall then be inserted:

"16.1.10 Where Section 16.1.5 applies, if the Company chooses to enforce the restriction contained in Section 17.2.1 to prevent the Executive from engaging in any business activities for any part of the Restricted Period following the Termination Date, then the Lump Sum in Section 16.1.5 shall include also the Executive's bonus (calculated on a time pro-rated basis and on the assumption of on-target bonus performance)."

All other contractual terms relating to your employment (including other terms in the Service Agreement relating to the termination of your employment) will remain in full force.

It is hereby noted that your base salary has been reviewed since the execution of the Service Agreement and is paid at the rate of  $\pounds 1,000,000$  per annum as at the date of this letter.

[E/O]

U08350.SUB, DocName: EX-4.5, Doc: 3, Page: 3 Description: Exhibit 4.5 CRC: 38131 EDGAR 2 Phone

If you agree to the above amendments to the Service Agreement, please countersign and date both copies of this letter and return one copy to me.

Yours sincerely

For and on behalf of **GlaxoSmithKline Services Unlimited** 

/s/ Victoria Whyte Victoria A Whyte Assistant Company Secretary

\*\*\*\*\*\*\*

I hereby agree that the above amendments to the Service Agreement will take effect from the date of this letter

/s/ Andrew Witty
Andrew P Witty

05/02/10 **Date**  U08350.SUB, DocName: EX-12.1, Doc: 4



<document></document>	
<type></type>	EX-12.1
<filename></filename>	u08350exv12w1.htm
<description></description>	EX-12.1
<text></text>	

U08350.SUB, DocName: EX-12.1, Doc: 4, Page: 1 Description: Exhibit 12.1



Exhibit 12.1

## Section 302 Certificate

## Form of Certification Required by Rule 13a-14(a) or 15d-14(a) under the Securities Exchange Act of 1934

I, Andrew Witty, certify that:

- 1. I have reviewed this annual report on Form 20-F of GlaxoSmithKline plc;
- 2. Based on my knowledge, this report does not contain any untrue statement of a material fact or omit to state a material fact necessary to make the statements made, in light of the circumstances under which such statements were made, not misleading with respect to the period covered by this report;
- 3. Based on my knowledge, the financial statements, and other financial information included in this report, fairly present in all material respects the financial condition, results of operations and cash flows of the company as of, and for, the periods presented in this report;

EDGAR 2

4. The company's other certifying officer and I are responsible for establishing and maintaining disclosure controls and procedures (as defined in Exchange Act Rules 13a-15(e) and 15d-15(e)) and internal control over financial reporting (as defined in Exchange Act Rules 13a-15(f) and 15d-15(f)) for the company and have:

a) designed such disclosure controls and procedures, or caused such disclosure controls and procedures to be designed under our supervision, to ensure that material information relating to the company, including its consolidated subsidiaries, is made known to us by others within those entities, particularly during the period in which this report is being prepared;

b) designed such internal control over financial reporting, or caused such internal control over financial reporting to be designed under our supervision, to provide reasonable assurance regarding the reliability of financial reporting and the preparation of financial statements for external purposes in accordance with generally accepted accounting principles;

c) evaluated the effectiveness of the company's disclosure controls and procedures and presented in this report our conclusions about the effectiveness of the disclosure controls and procedures, as of the end of the period covered by this report based on such evaluation; and

d) disclosed in this report any change in the company's internal control over financial reporting that occurred during the period covered by the annual report that has materially affected, or is reasonably likely to materially affect, the company's internal control over financial reporting; and

- 5. The company's other certifying officer and I have disclosed, based on our most recent evaluation of internal control over financial reporting, to the company's auditors and the audit committee of the company's board of directors (or persons performing the equivalent functions):
  - a) all significant deficiencies and material weaknesses in the design or operation of internal control over financial reporting which are reasonably likely to adversely affect the company's ability to record, process, summarize and report financial information; and
  - b) any fraud, whether or not material, that involves management or other employees who have a significant role in the company's internal control over financial reporting.

Date: March 1, 2010

/s/ Andrew Witty Mr Andrew Witty Chief Executive Officer U08350.SUB, DocName: EX-12.2, Doc: 5



<DOCUMENT> <TYPE> EX-12.2 <FILENAME> u08350exv12w2.htm <DESCRIPTION> EX-12.2 <TEXT>

U08350.SUB, DocName: EX-12.2, Doc: 5, Page: 1 Description: Exhibit 12.2



# 020-7551-5000 Operator: BOL00010T Date: 1-MAR-2010 11:44:50.90 BOT U08350 712.02.01.00 0/6

Exhibit 12.2

# Section 302 Certificate

# Form of Certification Required by Rule 13a-14(a) or 15d-14(a) under the Securities Exchange Act of 1934

I, Julian Heslop, certify that:

- 1. I have reviewed this annual report on Form 20-F of GlaxoSmithKline plc;
- 2. Based on my knowledge, this report does not contain any untrue statement of a material fact or omit to state a material fact necessary to make the statements made, in light of the circumstances under which such statements were made, not misleading with respect to the period covered by this report;
- 3. Based on my knowledge, the financial statements, and other financial information included in this report, fairly present in all material respects the financial condition, results of operations and cash flows of the company as of, and for, the periods presented in this report;
- 4. The company's other certifying officer and I are responsible for establishing and maintaining disclosure controls and procedures (as defined in Exchange Act Rules 13a-15(e) and 15d-15(e)) and internal control over financial reporting (as defined in Exchange Act Rules 13a-15(f) and 15d-15(f)) for the company and have:

a) designed such disclosure controls and procedures, or caused such disclosure controls and procedures to be designed under our supervision, to ensure that material information relating to the company, including its consolidated subsidiaries, is made known to us by others within those entities, particularly during the period in which this report is being prepared;

b) designed such internal control over financial reporting, or caused such internal control over financial reporting to be designed under our supervision, to provide reasonable assurance regarding the reliability of financial reporting and the preparation of financial statements for external purposes in accordance with generally accepted accounting principles;

c) evaluated the effectiveness of the company's disclosure controls and procedures and presented in this report our conclusions about the effectiveness of the disclosure controls and procedures, as of the end of the period covered by this report based on such evaluation; and

d) disclosed in this report any change in the company's internal control over financial reporting that occurred during the period covered by the annual report that has materially affected, or is reasonably likely to materially affect, the company's internal control over financial reporting; and

5. The company's other certifying officer and I have disclosed, based on our most recent evaluation of internal control over financial reporting, to the company's auditors and the audit committee of the company's board of directors (or persons performing the equivalent functions):

a) all significant deficiencies and material weaknesses in the design or operation of internal control over financial reporting which are reasonably likely to adversely affect the company's ability to record, process, summarize and report financial information; and

b) any fraud, whether or not material, that involves management or other employees who have a significant role in the company's internal control over financial reporting.

Date: March 1, 2010

/s/ Julian Heslop Mr Julian Heslop Chief Financial Officer U08350.SUB, DocName: EX-13.1, Doc: 6



<DOCUMENT> <TYPE> EX-13.1 <FILENAME> u08350exv13w1.htm <DESCRIPTION> EX-13.1 <TEXT>

# **Section 906 Certificate**

U08350.SUB, DocName: EX-13.1, Doc: 6, Page: 1 Description: Exhibit 13.1

Certification Pursuant to Section 906 of the Sarbanes-Oxley Act of 2002 (Subsections (a) and (b) of Section 1350, Chapter 63 of Title 18, United States Code)

[E/O]

Pursuant to Section 906 of the Sarbanes-Oxley Act of 2002 (subsections (a) and (b) of Section 1350, Chapter 63 of Title 18, United States Code), each of the undersigned officers of GlaxoSmithKline plc, a public limited company incorporated under English law (the "company"), does hereby certify, to such officer's knowledge, that:

The Annual Report on Form 20-F for the year ended December 31, 2009 (the "Form 20-F") of the company fully complies with the requirements of Section 13(a) or 15(d) of the Securities Exchange Act of 1934 and information contained in the Form 20-F fairly presents, in all material respects, the financial condition and results of operations of the company.

Date: March 1, 2010

/s/ Andrew Witty Mr Andrew Witty Chief Executive Officer

Date: March 1, 2010

/s/ Julian Heslop Mr Julian Heslop Chief Financial Officer

1

#### Exhibit 13.1

BOWNE INTEGRATED TYPESETTING SYSTEM Site: BOWNE OF LONDON Name: GLAXOSMITHKLINE CRC: 31435 EDGAR 2



U08350.SUB, DocName: EX-15.1, Doc: 7

<DOCUMENT> <TYPE> EX-15.1 <FILENAME> u08350exv15w1.htm <DESCRIPTION> EX-15.1 <TEXT>

U08350.SUB, DocName: EX-15.1, Doc: 7, Page: 1



# Exhibit 15.1

# CONSENT OF INDEPENDENT REGISTERED PUBLIC ACCOUNTING FIRM

EDGAR 2

We hereby consent to the incorporation by reference in the Registration Statement on Form F-3 (Nos. 333-149531, 333-149531-01 and 333-149531-02) of GlaxoSmithKline plc, GlaxoSmithKline Capital plc and GlaxoSmithKline Capital Inc., and in the Registration Statements on Form S-8 (Nos. 333-13022, 333-88966, 333-100388 and 333-162702) of GlaxoSmithKline plc of our report dated 1 March 2010, relating to the financial statements and the effectiveness of internal control over financial reporting of GlaxoSmithKline plc, which appears in this Annual Report on Form 20-F.

/s/ PricewaterhouseCoopers LLP

PricewaterhouseCoopers LLP London, England 1 March 2010