

Patrick Vallance

President R&D GSK

J.P. Morgan Conference – 10 January 2017

Cautionary statement regarding forward-looking statements



This presentation contains statements that are, or may be deemed to be, "forward-looking statements". Forward-looking statements give the Group's current expectations or forecasts of future events. An investor can identify these statements by the fact that they do not relate strictly to historical or current facts. They use words such as 'anticipate', 'estimate', 'expect', 'intend', 'will', 'project', 'plan', 'believe', 'target' and other words and terms of similar meaning in connection with any discussion of future performance or results of current and anticipated products, sales efforts, expenses, the outcome of contingencies such as legal proceedings and financial results.

Other than in accordance with its legal or regulatory obligations (including under the UK Listing Rules and the EU Market Abuse Regulation), the Group undertakes no obligation to update any forward-looking statements, whether as a result of new information, future events or otherwise. Investors should, however, consult any additional disclosures that the Group may make in any documents which it publishes and/or files with the US Securities and Exchange Commission (SEC). All investors, wherever located, should take note of these disclosures. Accordingly, no assurance can be given that any particular expectation will be met, and investors are cautioned not to place undue reliance on the forward-looking statements.

All expectations and targets regarding future performance should be read together with the "Assumptions related to 2016-2020 outlook" on page 35 of the Group's third quarter earnings release dated 26 October 2016. Forward-looking statements are subject to assumptions, inherent risks and uncertainties, many of which relate to factors that are beyond the Group's control or precise estimate. The Group cautions investors that a number of important factors, including those in this document, could cause actual results to differ materially from those expressed or implied in any forward-looking statement. Such factors include, but are not limited to, those discussed under Item 3.D 'Risk factors' in the Group's Annual Report on Form 20-F for 2015. Any forward-looking statements made by or on behalf of the Group speak only as of the date they are made and are based upon the knowledge and information available to the Group on the date of this presentation.

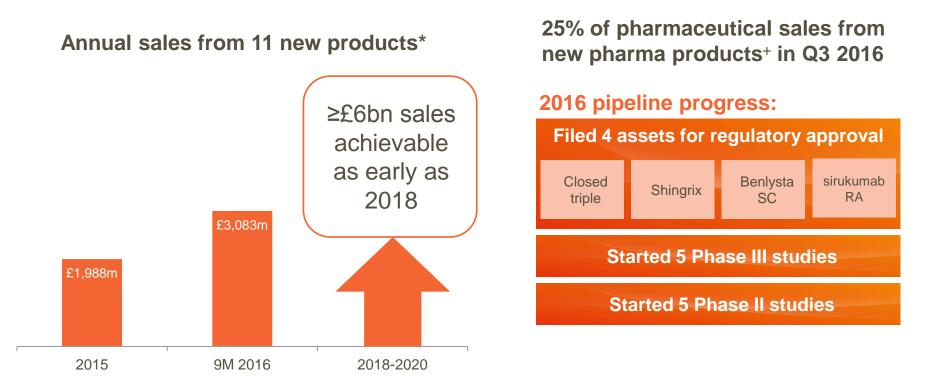
R&D Strategy: Reliable fill & flow with greater novelty and improved return on investment



Accelerate	Focus where science is innovative	Improve balance	Reduce fixed cost
Discovery output		internal vs external	and improve ROI
 Now have 30 DPUs, of which two thirds are from the original 2009 set. Average 20% turnover every 3 year cycle 65% of NMEs* in the clinic were either discovered or worked on by the DPUs Average of 60-65 publications annually in world class journals across pharma and vaccines 	 80% of NMEs*, biologicals and vaccines have potential to be 1st in class Competitive advantage through epigenetics, cell & gene technology, adjuvants, self amplifying RNA, inhaled technology, chimp adenovector 	 60% of NMEs* in the clinic are home-grown, 40% partnered or in-licensed >1,500 collaborations inclusive of academic, public-private partnerships, biotech and pharma 	 20% faster study execution times^ Pharma R&D headcount reduced from 12,000 to 8,500 since 2008, reduced to two global pharma R&D hubs Balance discovery and development R&D spend (pharma split ~40% Discovery; ~60% Development)

R&D driving growth and returns to shareholders





*11 new products defined as: Breo, Anoro, Incruse, Arnuity, Nucala, Tanzeum, Tivicay, Triumeq, Menveo, Bexsero and Shingrix. All expectations and targets regarding future performance should be read together with the "Assumptions related to 2016-2020 outlook" on page 35 of the Group's third quarter earnings release dated 26 October 2016. *New products refers to pharma only excluding vaccines

R&D Strategy: focused on 6 therapy areas

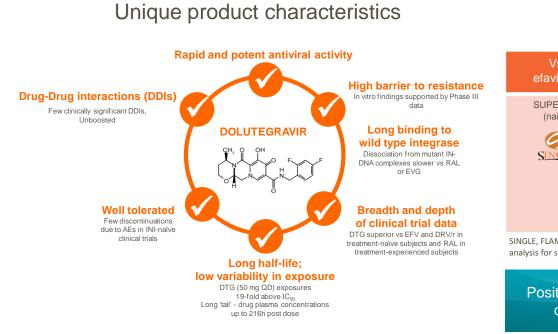




Amongst integrase inhibitors, dolutegravir stands out

HIV





Unprecedented and unmatched clinical trial results in HIV

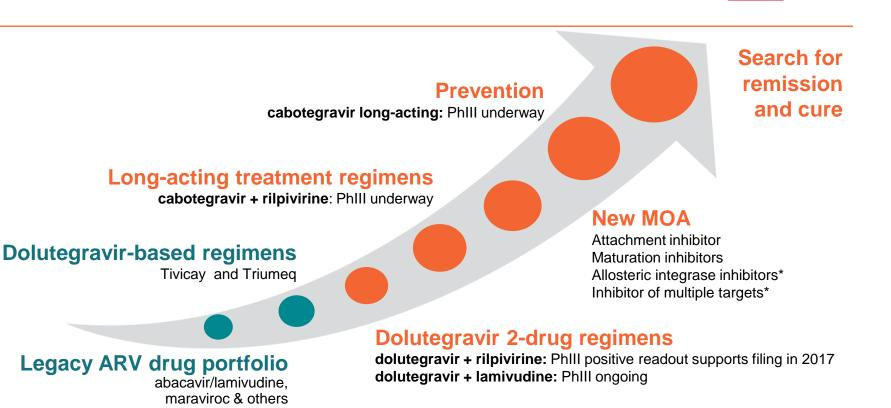


SINGLE, FLAMINGO, SPRING 2, SAILING and ARIA were non-inferiority studies with a pre-specified analysis for superiority. Chart shows primary endpoint outcomes

Positive headline results from dolutegravir + rilpivirine two drug regimen Phase III study, supports filing in 2017

References: 1. Min S, et al. AIDS 2011;25:1737–45, 2. Walmsley S, et al. N Engl J Med 2013;369:1807–18, 3. Clotet B, et al. Lancet 2014;383:2222–31, 4. Cahn P, et al. Lancet 2013;382:700–8, 5. Raffi F, et al. Lancet,013;381:735–43, 6. Kobayashi M, et al. Antiviral Research 2008;80;213–22, 7. Kobayashi M, et al. Antimicrob Agents Chem 2011;55(20):813-821, 8. Hightower KE, et al. Antimicrob Agents Chemother 2011;5:4552–9, 9. van Lunzen J, et al. IAS 2011. Abstract TUAB0102, 10. van Lunzen J, et al. Lancet Infect Dis 2012;12:111–8, 11. Elliot E, et al. IWCPHIV 2015. Abstract 13

Innovative pipeline addressing unmet patient needs



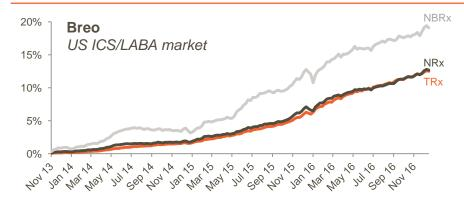
*Denotes preclinical asset

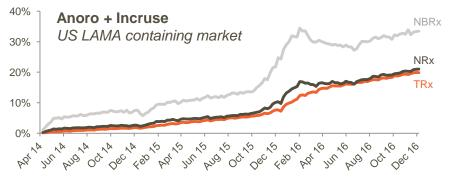
HIV

Portfolio of once-a-day, easy-to-use Ellipta inhalers



Strong commercial performance; closed triple filed





Closed triple:

- Filed in US and EU for COPD in Q4 2016
 - 10 month review expected in US
- FULFIL data demonstrated superiority vs Symbicort in lung function presented at ERS Sept 2016
- IMPACT COPD exacerbation data expected H2 2017
- Started Phase III for asthma Q4 2016



Nucala launch off to a strong start

Additional data and indications expected to drive further growth



Launched in US, Europe, Japan US J code available Jan 2017

Atopic dermatitis

- Hyper eosinophilic syndrome (HES)
- Nasal polyposis

*Source: GSK company results

[†]Long-term Efficacy and Safety of Mepolizumab in Patients With Severe Eosinophilic Asthma: A Multi-center, Open-label, Phase IIIb Study Njira Lugogo, MD; Christian Domingo, MD; Pascal Chanez, MD, PhD; Richard Leigh, MBChB; Martyn J. Gilson, MSc; Robert G.Price, MSc; Steven W. Yancey, MSc; and Hector G. Ortega, MD. Clinical Therapeutics/Volume 38, Number 9, 2016 ^Meta-analysis of asthma-related hospitalization in mepolizumab studies of severe eosinophilic asthma. Yancey S, Ortega H, Keene O, Mayer B, Gunsoy N, Brightling C, Bleecker ER, Haldar P, Pavord I. Journal of Allergy and Clinical Immunology, 2016



- COSMOS study⁺ on positive long term safety and efficacy of Nucala presented at AAAAI
- JACI publication showing hospitalisations and ER visits halved with Nucala
- MUSCA study showing QoL and lung function to be presented at AAAAI, March 2017
- Phase III COPD data expected 2017
- In development for:
 - Eosinophilic granulomatosis with polyangiitis (EGPA)



Mepolizumab data in eosinophilic lung disease (EGPA)



Phase III data supports 2017 filing

Co-primary endpoints

	mepolizumab	placebo	p value
Accrued duration of remission	19/68 (28%)	2/68 (3%)	p<0.001
Remission at wk 36 and 48	22/68 (32%)	2/68 (3%)	p<0.001

Secondary endpoints

	mepolizumab	placebo	p value
Average OCS dose during last 4 wks ≤ 4mg/day	30/68 (44%)	5/68 (7%)	p<0.001
Remission within first 24 wks and maintained to study end	13/68 (19%)	1/68 (1%)	p=0.007
Time to first EGPA relapse	Hazard ratio = 0.32; 95% CI: (0.21, 0.50)		p<0.001

Full results from the study, including data from the secondary endpoints, will be submitted for presentation at an upcoming scientific congress and for publication in a peer-reviewed journal. The pivotal phase III study, MEA115921, was a randomised, double-blind study with the purpose to investigate the efficacy and safety of mepolizumab 300mg (administered subcutaneously every 4 weeks) compared with placebo over a 52-week study treatment period in 136 patients with relapsing or refractory EGPA receiving standard of care therapy including background corticosteroid therapy with or without immunosuppressive therapy.

Next generation respiratory medicines



Subdivision of severe asthma patients



Phenotypically distinct patients: anti-IL33r – PhIla start 2017 Extended pharmacology: anti-IL5 mAb – PhIII start 2018

Disease modification in COPD

Inhaled PI3Kδ inhibitor – PhIIb start 2017

mepolizumab - file 2017

danirixin – Phllb start 2017

Potential in additional disease areas



IPF: Inhaled $\alpha\nu\beta6$ inhibitor – PhIIa start 2018 ALI: TNFR1 antagonist dAb – PhII data 2017

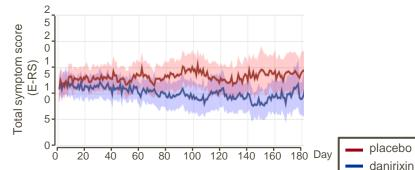
Pipeline progression in two promising new mechanisms of action

75ma

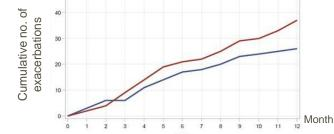


Oral danirixin

Real-time data demonstrate improvement of symptoms with danirixin in symptomatic COPD (frequent exacerbators)

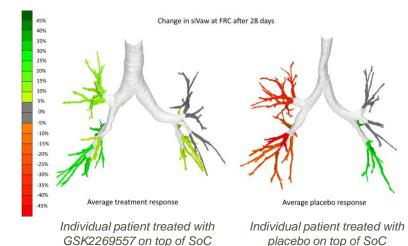


Trend for reduction in COPD exacerbations requiring health care resource utilisation (HCRU) with danirixin*



Inhaled PI3Ko inhibitor

Directionality of neutrophil migration is aberrant in COPD patients and corrected by PI3K inhibition - *in vitro*

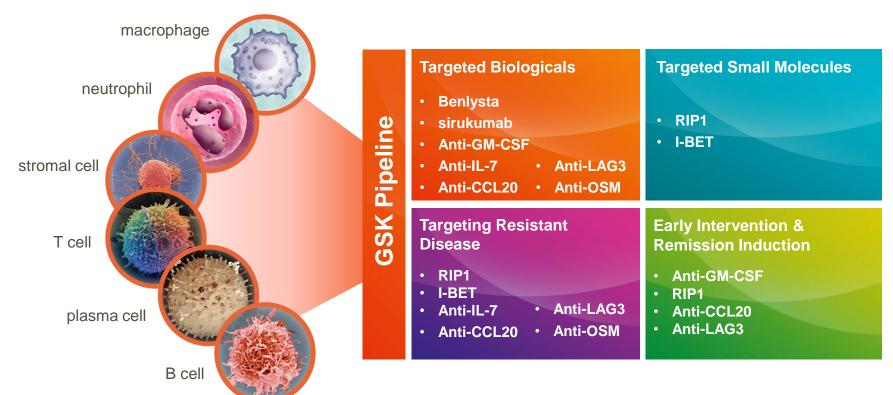


Sapey et al, AJRCCM 2011; 183: 1176 Burrowes et al. Interface Focus 2013;3:20120057 (Fluidda)

Immuno-Inflammation

Deep pipeline in Immuno-Inflammation





Benlysta: extensive ongoing development

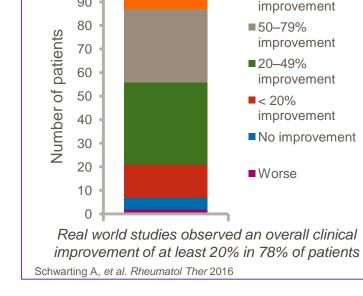
The only medicine approved to treat SLE in over 50 years

- Only medicine to treat SLE* to have succeeded in PhIII •
 - Three other medicines have recently failed
- 4th consecutive positive pivotal study

Immuno-Inflammation

- Improvement in time to first severe flare
- Trend for reduction in corticosteroid use
- Further filings Japan (Dec 2016); China (2017)
- Multiple ongoing studies, including subgroups in SLE, lupus nephritis, long-term remission pre-treatment with rituximab and other indications

Sub-cutaneous formulation filed in US & EU Sept 2016



Real world studies reinforce effectiveness

100

90

through strong patient response

≥ 80%



15

Immuno-Inflammation

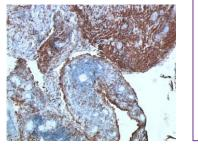
GSK'165: potential first in class anti-GM-CSF

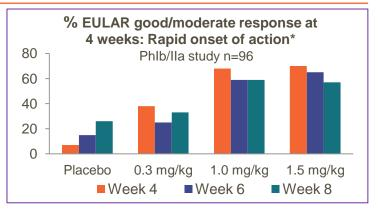
Granulocyte-macrophage colony stimulating factor (GM-CSF) for RA and hand OA

- Activated macrophages abundantly expressed in early RA synovial tissue
- Reduction in macrophage infiltration correlates with improvement in disease activity scores^{1,2}
- Important in macrophage production and infiltration in the tissues
- Macrophage related markers may facilitate a precision medicine approach
- Potential to target a number of immuno-inflammatory diseases

'165 potential as first in class aGM-CSF

- Phase IIb study ongoing in RA
- Global programme, including US
- High bar futility hurdle achieved
- Data expected H2 2017





Further studies for hand osteoarthritis underway, Phase II data expected H2 2017

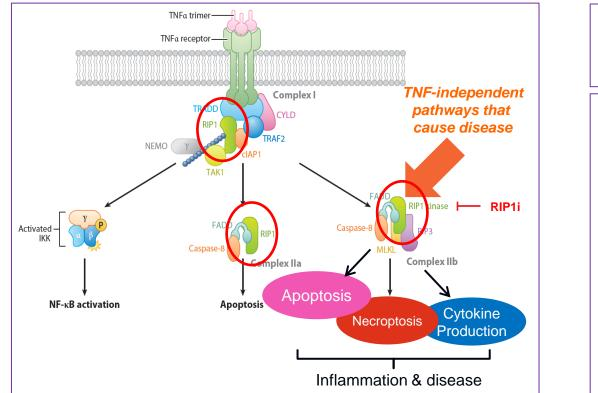
*Behrens. et al. Ann Rheum Dis. 2015:74:1058-64





GSK'772: oral anti-inflammatory RIP-1 kinase inhibitor with potential for psoriasis, RA and ulcerative colitis





Derived from Christofferson et al., Ann.Rev. Physiol. (2014) 76:129

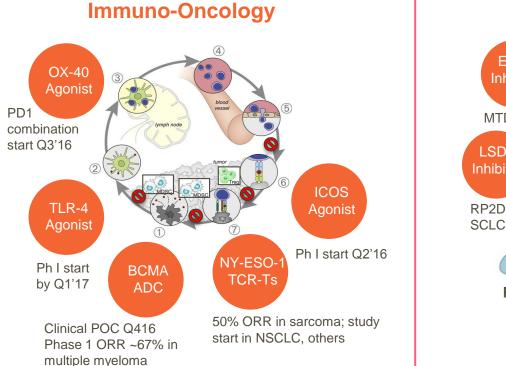
Phila readouts 2017/18: Psoriasis • RA **Kinome plot** GSK2982772 - most selective ATP competitive kinase inhibitor to advance into man

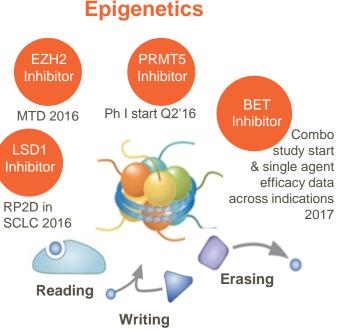
ATP = adenosine triphosphate

Oncology

Multiple pipeline opportunities in oncology







GSK has an option on the NY-ESO- 1 programme through clinical proof of concept and, if exercised, would assume full responsibility for the programme.

Oncology

GSK'916: Anti-BCMA-ADC, potential first-in-class next generation therapy for multiple myeloma



- Cell Maturation Antigen
- Antibody Drug Conjugate (ADC) with MMAF (auristatin derivative)
- High-expression target in multiple myeloma
- Immunogenic cell death
 inducer
- Excellent Phase I efficacy in tough to treat population: ~67% at <u>> Phase II dose</u>

All doses: ORR = 8/30* (27%; 95% CI: 12.3%, 45.9%) At >Ph2 dose 3.4 mg/kg: ORR= 6/9 (66.7%; 95% CI: 0.29, 0.92%) Serum M-Protein Urine M-Protein Maximum percentage change from baseline Serum FLC 200 175 150 Phase I data presented at ASH December 2016 0.96 (PD) 125 100 06 (SD) 12 (PD) 75 50 25 0 0.48 (SD) -25 92 (SD) 4.60 (SD) -50 .24 (MR 60 (MR) 60 (PR) -75 0 (PR) -100 (VGPR) 3.40 (VGPR) 3.40 (sCR) .92 (VGPR) Dose, mg/kg (best unconfirmed response) Safety observations:

Thrombocytopenia, transient

Corneal toxicity: dry eye, blurry vision, reversible

MMAF = Monomethyl auristatin F ; ASH: American Society of Hematology.

*30 patients have been enrolled and included in the denominator of Part 1; only 25 response are shown in the graph as some patients did not have response assessment (missing), or did not have data entered at the time of data cut.

Building capabilities in diseases with clear unmet need



Cell and Gene Therapy

Strimvelis for ADA SCID – first approved ex-vivo stem cell gene therapy

Pipeline of diseases and approaches:

• MLD

• N`

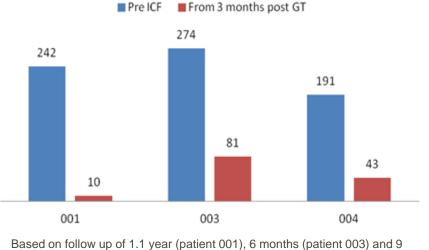
• WAS

- NY ESONext gen CAR-T

Preliminary data from ongoing study in beta thalassaemia**

- All patients severe genotype, $\beta 0/\beta + (Cod39 / IVS1-110)$
- Patients of this genotype make virtually no endogenous beta-globin and require frequent transfusions
- Reduction in beta-globin transfusions of 96%, 70% and 77% observed at data cut off (Nov 2016)

Beta-globin transfusion requirement Yearly ml/kg for each patient



Based on follow up of 1.1 year (patient 001), 6 months (patient 003) and 9 months (patient 004). ICF = Informed Consent Form. GT = gene therapy

^{**}GSK has an exclusive option to in-license the Beta-Thal program from the Hospital San Raffaele (OSR) and the Telethon Foundation (Telethon); Data provided with consent of OSR/Telethon.

Intense period of R&D activity with multiple milestones



Expected Phase III starts by end 2018 include:

daprodustat for anemia (started Q4 16) cabotegravir + rilpivirine in HIV treatment (started Q4 16) closed triple asthma (started Q4 16) cabotegravir for prophylaxis in HIV (started Q4 16) Long-acting anti-IL5 for severe asthma Anti-GM-CSF in early/established RA and hand OA NY ESO-1 in sarcoma OX40 in a solid tumour

Expected filings by end 2018 include:

dolutegravir + rilpivirine for HIV treatment dolutegravir + lamivudine for HIV treatment mepolizumab for EGPA, HES and nasal polyps Closed triple exacerbation indication Closed triple for asthma '728 (TTR) for FAP MLD (Metachromatic leukodystrophy) Important clinical readouts by end 2018 inc:

Between 20-30 assets inc oncology & immuno-inflam.mepolizumab: Phase III for EGPA (Q4 16)Phase III for COPDPhase III for HES and nasal polypsClosed triple: Phase III COPD exacerbationsPhase III asthmadolutegravir: Phase III dual combo with rilpivirine (Q4 16)Phase III dual combo with lamivudineAttachment inhibitor in HIV Phase IIIMLD (Metachromatic leukodystrophy)Shingrix: immunocompromised and revaccination

Expected approvals in 2017:

Shingrix Closed triple for COPD Benlysta SC sirukumab for RA